

# #5 seed Cleveland Glenville TARBLOODERS

9-3 Overall / 5-0 Senate Athletic League Head Coach: Ted Ginn, Sr (28th season)



# #1 seed Lake Catholic COUGARS

12-0 Overall / 12-0 Independent

Head Coach: Marty Gibbons '11 (6th Season)

# Week 13: Friday, November 15, 2024

Division IV, Region 13, Semifinal

# Riverside Stadium, 7 PM kickoff

# **COUGARS KICKOFF NOTES**

In a matchup many people have been waiting for since prior to the season started in August, two of the top teams will face off as Lake Catholic and Glenville meet with a chance at a spot in the Division IV, Region 13 finals

The Tarblooders have three losses to teams that are a combined 32-4 and have a win over Division I powerhouse St. Edward.

LaMarques Greenwood has taken over at QB as a sophomore with plenty of talent around him, including Chris Newell and Pauly Sadler. The offensive line has multiple college prospects.

Defensively, Cincere Johnson leads the way at middle linebacker for Glenville.

Lake Catholic has proven to be a well-rounded, balanced team that can beat teams in a variety of different ways.

Offensively, the Cougars are led by QB Frankie Trinetti with plenty of weapons at his disposal. Ace Peterlin is closing in on a school record for catches, D.J. Sears, Jimmy Gibbons and Cross Nimmo are among many weapons on offense. The offensive line led by D-I recruit Nathan Zappittelli is a wall at tackle for Lake Catholic.

Defensively, Patrick Radigan can do it all, including special teams and Jayson Cummings, Marty Loncar and Ray Troha are among several standouts.

# Chalk Talk with Patrick Radigan, Tyler Hribar, & Nick Diondolillo

# Patrick Radigan - senior, wide receiver and defensive back

"It was my first time playing at Riverside (in round 2) and I guess I just wanted to put on a show and get the win."

### Tyler Hribar - junior, wide receiver

"I knew I had some big shoes to fill (playing for Peterlin) I was just glad I was able to step up for the team."

# Nick Biondolillo - junior, defensive back

"This is the spot we all thought we could be in and we are looking forward to playing Glenville on Friday."

# **3 STATE CHAMPIONSHIPS**

1991 Division III 1992

2001

**Division III** 

**Division III** 

# **All-Time Series**

Today is the 2nd all-time meeting between the Cougars and the Tarblooders.

The Cougars trail in the overall series: 0-1.

In the regular season, the Cougars and Tarblooders met in 2021. Tonight, it the first-ever meeting in the OHSAA playoffs for the Cougars and Tarblooders.

# **Last Meeting**

September 10, 2021
Jerome T. Osborne Stadium, Mentor
Glenville 34, Lake Catholic 0

It took four tries. but the Lake Catholic Cougars secured a game for Sept. 10, 'settling' for a game against the Glenville Tarblooders played at Jerome T Osborne Stadium.

The Tarblooders were the fourth opponent the Cougars had on the schedule for the Week 4 of the 2021 season. Games against Norton, Walnut Ridge, and University School were all cancelled due to Covid protocols for each of those opponents. Glenville had an opening on their schedule when John Marshall was unable to meet the requirements of the Cleveland Metropolitian School District's policies for sports particiaption with Covid restrictions.

The teams agreed to the game on Thursday afternoon.

Glenville unveiled a blanketing defense and threw it all over Lake Catholic in a 34-0 shutout. The Cougars tallied less than 100 yards in total offense including just 5 yards rushing against the aggressive Tarblooders defense. Lake Catholic managed just 6 first downs in the game.

On the other side, the Tarblooders pounded the ball offensively, tallying almost 250 yards rushing against the exhausted Cougars defense. Glenville had 283 yards in total offense.

The Tarblooders led 14-0 at halftime, but scored two touchdowns in the third quarter to blow the game open.

With the loss, the Cougars fell to 1-3 on the season, while Glenville earned the team's first win of the season after opening with consecutive losses to Chardon, Olentangy Liberty and Avon.



0 - 34

\* photo courtesy of the News Herald and Patrick Hopkins

GAMES IN THE SERIES

Sept 10, 2021 Cleveland Glenville L



# 2024 Lake Catholic Schedule & Results

	<b>CARDINAL MOONEY CARDINALS</b> Friday, August 23 Stambaugh Stadium	W	14-0
	CVCA ROYALS Friday, August 30 Royals Stadium	W	33-7
	ERIE (PA) ROYALS Saturday, September 7 Jerome T Osborne Stadium	W	37-0
	<b>SOUTH REBELS</b> Friday, September 13 Jerome T Osborne Stadium	W	47-0
	KENSTON BOMBERS Thursday, September 19 Jerome T Osborne Stadium	W	34-20
	HOLY NAME GREEN WAVE Thursday, September 26 Serpentini Chevrolet Stadium	W	35-3
	PADUA BRUINS Friday, October 4 Jerome T Osborne Stadium	W	46-17
E	<b>ELYRIA CATHOLIC PANTHERS</b> Friday, October 11 Jerome T Osborne Stadium	W	49-6
	<b>CANTON CENT. CATH. CRUSADERS</b> Friday, October 18 Lowell Klinefelter Field	W	31-12
	NDCL LIONS	W	27-16

GI ENVILLE TAPRI CODERS
Friday, November 8 D- IV, Reg 13, Quarterfinal; Riverside Stadium
Friday November 8

Friday, October 25

Friday, November 1

**RAVENNA RAVENS** 

Lion Field

# GLENVILLE TARBLOODERS Friday, November 15

**MOGADORE FIELD FALCONS** 

Friday, November 15
Division IV, Region 13, Semifinal Round
Riverside Stadium, Painesville

D-IV, Reg 13, 1st Round; Nick Carter Stadium



42-14

DHSAR

35-3

DHSAR



# **OHSAA PLAYOFFS**

Friday, November 22 Division IV, Region 13, Championship



### **OHSAA PLAYOFFS**

Friday, November 29 Division IV, State Semifinal

# 7:00 PM

\*\* if necessary (TBD-Stadium)

### 7:00 PM

\*\* if necessary (TBD-Stadium)

# Lake Catholic Cougars - Records Watch

### #5 - SR WR Ace Peterlin

### Peterlin has 136 career receptions for the Cougars

2 receptions as a sophomore in 2022 77 receptions as a junior in 2023 57 receptions as a senior (through Nov. 8)

Peterlin needs 12 more receptions to become the all time leader at Lake Catholic for pass receptions in a career.

Joe Jurevicius '94 is the current leader, with 147 career pass receptions (1991 - 1993)

### #12 - SR WR Frankie Trinetti

# Trinetti has 7,833 career passing yards



Trinetti's passing yardage ranks him 50th all time in the OHSAA career passing yardage.

- 44 8,088 Tyler Walter, Sugarcreek Garaway (2010-12)
- 5 7,972 Chase Harrison, Centerville (2018-2021)
- 46 7,956 Cayden Shidone, Caledonia RV. (2019-22)
- 47 7,938 Nate Davis, Bellaire (2002-2005)
- 48 7,926 Blaine Huston, Kenton (2019-2020)
- 49 7,848 Marcus Fuller, Ashland (2008-2010)
- 50 7,833 FRANKIE TRINETTI (2022-2024)

# 2024 RECORDS FOR 2025 NORTH COAST CONFERENCE TEAMS

SCHOOL	D/R	Harbin Rk	Overall	Pct.	PF	PA
LAKE CATHOLIC	4:13	1st	10-0	1.000	352	82
PADUA	3:10	7th	5-5	0.500	180	219
CVCA	3:9	3rd	8-2	0.800	309	126
NDCL	4:13	12th	5-5	0.555	307	255
HOLY NAME	3:10	13th	3-6	0.333	143	245
ELYRIA CATHOLIC	3:10	20th	3-7	0.300	168	276

<sup>\*</sup> all six teams that will compete in the NCC in 2025 are playing as independents for the 2024 season

# THE BEGINNING OF THE NORTH COAST CONFERENCE

The 2024-25 school year brings the beginning of a new league consisting of religious-affiliated schools, named the North Coast Conference. The league was formally announced in May, 2023.

The new league will include Lake Catholic, Notre Dame-Cathedral Latin, Beaumont, and Padua from the Crown Conference, Elyria Catholic and Holy Name from the Great Lakes Conference, and Cuyahoga Valley Christian Academy from the Principal's Athletic Conference.

All the schools competed in their old conferences during the 2023-24 school year with North Coast Conference play beginning this fall. Football will be the only exception, as not every school will play each other since most of the 2024 schedules have already been set. Even though there will not be a football league champion in 2024, all-conference honors will be awarded.

"The transition to the North Coast Conference is a great opportunity for Lake Catholic and our partner schools," said Lake Catholic Principal Tom McKrill. "Our students work very hard in the classroom every day, and this will be a great opportunity for our student-athletes to continue to compete with other faith-based schools in interscholastic athletics."

DETAILS PROVIDED BY JOHN KAMPF AND THE NEWS-HERALD. for more information, log on to news-herald.com

# 2024 Lake Catholic Quick Facts

### **LAKE CATHOLIC HIGH SCHOOL INFO**

Lake Catholic High School Address:

6733 Reynolds Road Mentor, OH 44060

### **GENERAL INFORMATION**

Location	Mentor, OH		
Founded	1970		
Affiliation	Roman Catholic;		
	Diocese of Cleveland		
Enrollment	511 students (co-educational)		
Nickname	Cougars		
Colors	Forest Green and Silver Gray		

### **ADMINISTRATION & STAFF**

President		John Morabeto
Principal		Thomas McKrill
Director of Athletics		Erik Schroeder
Assistant Director of Athle	tics	Sam Colacarro
Administrative Asst to Dire	ector of Athletics	Lea Crowley
Main Campus Phone Num	ber	(440) 578-1020
Athletics Phone Number	(440) 5	78-1020 x226, X259
Athletics Website	https://www.lakec	atholic org/athletics/

### **TEAM INFORMATION**

AW INFORMATION	
Head Coach	Marty Gibbons '11
High School	Lake Catholic High School - 2011
College	John Carroll University - 2015
Seasons	6 seasons
Record at Lake Catholic	38-28
Overall Record	38-28
Previous Coaching Expe	rience 3 seasons
2015 - Defens	sive Backs Coach - Medina Highland HS
2016 - Defens	sive Backs Coach - Notre Dame College
2	017 - Defensive Coordinator - VASJ HS
Base Offensive Set	4 WR Spread, Pistol RB
Offensive Coordinator	Marty Gibbons '11
Run Game Coordinator	Bill Sowers '95
Base Defensive Set	Standard 4-3
Defensive Coordinator	Marty Loncar '92
OHSAA Assignment	Division IV, Region 13
OHSAA Competitive Balanc	e Adjusted Enrollment 206
Home Field	Jerome T Osborne Sr Stadium
Capacity	8,000
Surface	Field Turf
Conference Independe	nt ('24), North Coast Conference ('25)
2023 Overall Record	10-3
2023 OHSAA Assignmer	nt Division IV, Region 13
2023 Crown Conference	Record 2-1
2023 Non-Conference Re	ecord 6-2
2023 OHSAA Playoff Red	cord 2-1

First Year of Football	1972
Overall Record	381-194-7
OHSAA Playoff Appearances	22
Playoff Appearances Under M. Gibbons	3
OHSAA Playoff Record	43-18
Playoff Record Under M. Gibbons	9-2
OHSAA Regional Championships	9
OHSAA Titles	3 (1991, 1992, 2001)
OHSAA Runner Up	1 (2020)

# Lake Catholic Legacy - Creating Extraordinary Futures

# Lake Catholic Cougars Football

1991, 1992, & 2001 State Champions 2020 State Runner-up 9 Regional Championships: 1982, 1983, 1991, 1992, 2001, 2007, 2009, 2010, & 2020

# Ted.

On behalf of the entire 2024 Lake Catholic Football Program, we collectively would like to thank you for your unwavering support of Cougar Football over the years.

As the weather begins to change, your generous gift of long sleeved, hooded, travel jackets for players and coaches is incredibly appreciated.

You and your family have had such an amazing impact on our Program for many, many years. Thank you again, not only for the tremendous gift this season, but for your continued support of Lake Catholic Football!

Thank You,

The 2024 Lake Catholic **Cougars Football Team** 



# LAKE CATHOLIC HIGH SCHOOL

6733 Reynolds Rd. Mentor, Ohio 44060

MARTY GIBBONS

Head Football Caoch

Again, the Lake Catholic Football Program, thanks Mr. Ted Rieple for his donation. Ted's wife Shelly (Kilroy) Rieple is a 1990 graduate of Lake Catholic. Their children, Nicholas '17, Nathan '19 and Kennedy '21 are all graduates, as well. Mr. Rieple is Frankie Trinetti '24 and Ace Peterlins '24 uncle.

# Jerome T. Osborne, Sr. Stadium

Jerome 1. Osporne, Sr. Stadium is the nome to the Lake Catholic Gougars varsity football team The facility was renovated prior to the start of the 2006 season and has been updated and enhanced prior to 2014 and 2023 seasons. The stadium is often referred to as 'The JTO'.



As part of the original renovations of the JTO, the Osborne family earmarked \$750,000 to the Mentor School District to install an artificial turf football field, a new rubberized track and a new scoreboard at the stadium

Lake Catholic High School also donated \$300,000 to the initial project and the Cougars played the first-ever football game in the renovated stadium on Aug. 26, 2006 against the Euclid Panthers. The facility has a total capacity of

# Week 13 - Glenville Tarblooders

### **GLENVILLE TARBLOODERS**

Overall 2024 Record 9-3 Cleveland Senate Athletic League 5-0



# **GLENVILLE TARBLOODERS QUICK FACTS**

Location	Cleveland, OH
Founded	1892
The school originally resid	ded at E. 105th & St. Clair. Later moved to Parkwood &
Everton in 1904. The c	urrent building was built in 1964 at E. 113th & St. Clair.
Affiliation	Cleveland Metropolitian School District
Enrollment	413 students
OHSAA Football Adjust	ed Enrollment 241
OHSAA Assignment	Division IV, Region 13
Nickname	Tarblooders
Colors	Red and Black
Stadium	Bump Taylor Field
Surface	Field Turf
Head Coach	Ted Ginn, Sr (28th season)
Record at school	262-65

# **GLENVILLE TARBLOODERS 2024 SCHEDULE AND RESULTS**

9-3 Overall; 5-0 Senate Athletic League; 2-0 OHSAA					
8/23	Α	Upper Arlington	W	6-0	
8/30	Α	Olentangy Liberty	L	13-24	
9/6	Α	Avon	L	12-13	
9/13	Α	Cleveland John Hay	W	34-0	
9/20	Н	Cleveland East Tech	W	41-0	
9/26	Α	St Edward	W	28-27	
10/4	Α	Cleveland Rhodes	W	35-14	
10/11	Α	Akron Archbishop Hoban	L	0-20	
10/18	Н	Cleveland John Marshall	W	48-6	
10/25	Α	Cleveland JFK	W	41-0	
11/1	Н	NDCL	W	47-20	
11/8	Α	Beloit West Branch	W	13-0	
11/15	Ν	Lake Catholic			

# **GLENVILLE TARBLOODERS 2023 SCHEDULE AND RESULTS**

13-3 Overall; 5-0 Senate Athletic League; 6-0 OHSAA OHSAA Division IV State Champions

0110701	3	on it otate onampions		
8/19	Ν	Dinwiddie (VA)	W	36-13
8/25	Α	Olentangy Liberty	W	34-10
9/1	Α	Avon	L	16-24
9/8	Н	Cleveland John Adams	W	38-0
9/15	Α	IMG Academy (FL)	L	6-28
9/22	Н	Cleveland John Hay	W	54-7
9/29	Н	Cleveland Rhodes	W	42-6
10/6	Α	Akron Archbishop Hoban	L	16-28
10/12	Н	Cleveland JFK	W	41-0
10/20	Α	Cleveland John Marshall	W	42-7
10/27	Н	Lima Bath	W	44-0
11/3	Н	Napoleon	W	44-7
11/10	Ν	Shelby	W	50-14
11/17	Ν	Sandusky Perkins	W	36-26
11/24	Ν	Canton South	W	42-21
12/2	N	Kettering Archbishop Alter	W	38-3

### **GLENVILLE TARBLOODERS - DID YOU KNOW**

In the past five seasons (excluding 2020 because Glenville did not field team), the Tarblooders have played 28 Senate games, giving up just 58 points in those 28 games, including 20 shutouts.

# 2024 - Week 12 (November 8 - Reg 13, 1st Rd) Rewind

Playing in its third different "home" stadium of the year in a second-round playoff matchup with Mogadore Field, Lake Catholic continued to be unfriendly hosts to whoever visits the Cougars.

Patrick Radigan had a big performance in

all phases, Frankie Trinetti threw for 183

Mogadore Field FALCONS

Lake Catholic COUGARS

November 8, 2024
Week 12 - Division IV Region 13, Quarterfinal
Riverside Stadium, Painesville, OH

yards and three TDs, Nick Biondolillo contributed two interceptions and Lake Catholic routed the Falcons, 35-3, at Riverside High School in Painesville Township on Nov, 8.

The Cougars (12-0) will take on Glenville, a 13-0 winner over West Branch, in a D-IV, Region 13 semifinal Nov. 15 at a site to be determined.

Trinetti found Tyler Hribar a little less than midway through the opening quarter for an 11-yard TD to open the scoring

Biondolillo had his first interception on Field's opening possession, giving Lake Catholic a short field at the Falcons' 25.

Three plays later, Trinetti connected with Radigan for a 25-yard TD and a 14-0 lead.

In the second, the Cougars had their lone punt of the evening, but Radigan backed the Falcons up to their own 3 with the kick.

Lake Catholic forced a punt. A 28-yard Trinetti-to-Radigan connection got it down to the Field 1, and George Csepegi finished off the drive with the TD.

Trinetti found Caden Boyes wide-open down the sideline for a 30-yard score and a 28-0 advantage.

Jimmy Gibbons (nine carries, 46 yards) capped off a two-play march with a seven-yard TD and the final margin at 35-3 as a running clock came into play.

# Lake Catholic Varsity Performances of the Week Presented by the Green & Grey Backers Club

### **PLAYER OF THE GAME**

#15 - WR/DB Patrick Radigan SR

OFFENSIVE PERFORMANCE OF THE WEEK

#20 - WR Tyler Hribar JR

### DEFENSIVE PERFORMANCE OF THE WEEK


#1 - DB Nick Biondolillo JR



Team	Mooney	CVCA	Erie	South	Kenston
OFFENSE	J. Gibbons	F. Trinetti	C. Nimmo	DJ Sears	J Gibbons
DEFENSE	M. Loncar	J. Gibbons	P. Radigan	N .Biondolillo	L Joy
PLAYER OF GAME	D. lannini	A. Peterlin	J. Cummings	N. Zappitelli	P. Radigan
Team	Holy Name	Padua	Elyria Cath	Canton CC	NDCL
OFFENSE	F. Trinetti	N. Zappitelli	C. Nimmo	N Zappitelli	P. Radigan
DEFENSE	J. Cummings	N. Biondolillo	M. Loncar	M Loncar	P. Malcesky
PLAYER OF GAME	A. Peterlin	A. Peterlin	F. Trinetti	J Gibbons	C. Boyes
Team	Ravenna	Field	Reg Semi	Reg Final	State Semi
OFFENSE	DISoare	T Hribar			

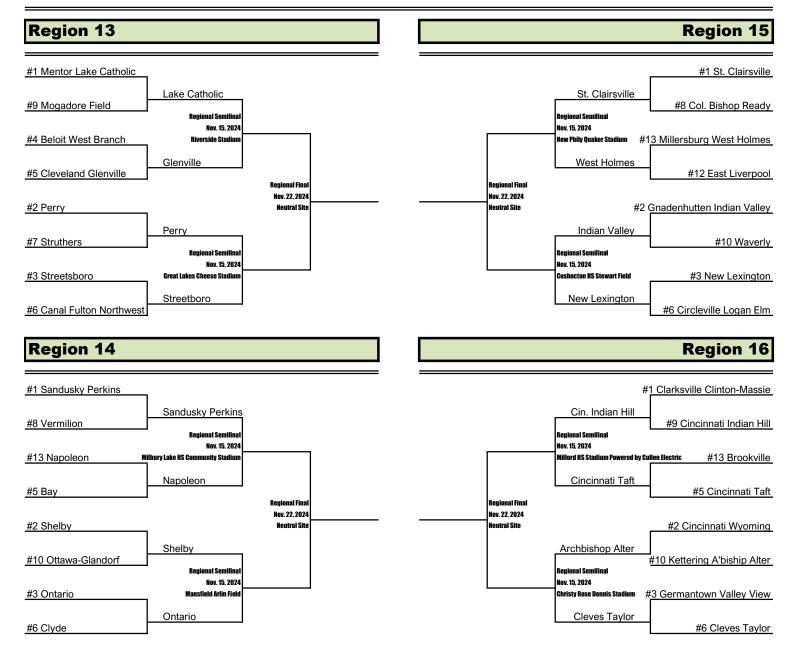
OFFENSE	DJ Sears	T. Hribar	
DEFENSE	J. Gogola	N. Biondolillo	
PLAYER OF GAME	R. Troha	P. Radigan	







# OHSAA Division IV - Region 13 Playoff Bracket





The OHSAA Division IV Championship Game is scheduled for 7:30 PM on Dec. 7 at Tom Benson Hall of Fame Stadium, Canton.

The OHSAA Board of Directors will align the state semifinal games based on the schools winning each region and available stadiums.





**Brett Gresko '17** 

Head Freshman Coach

# **Current Rankings and Polls**

### **NEWS-HERALD TOP OF THE CROP POLL**

October 28, 2024 Poll Released

1	Mentor Cardinals	Division I	10-0
2	LAKE CATHOLIC COUGARS	Division IV	10-0
3	Kirtland Hornets	Division VI	10-0
4	Perry Pirates	Division IV	9-1
5	VASJ Vikings	Division III	7-2
6	Kenston Bombers	Division III	7-3
7	Benedictine Bengals	Division II	8-2
8	Gilmour Academy Lancers	Division III	9-1
9	Chardon Hilltoppers	Division III	7-2
10	Geneva Eagles	Division III	9-1

### **CLEVELAND PLAIN DEALER / CLEVELAND.COM POLL**

October 28 2024 Poll Rolescod

JCIOD	er 20, 2024 Full Released		
1	Avon Eagles	Division II	10-0
2	Mentor Cardinals	Division I	10-0
3	Walsh Warriors	Division II	10-0
4	Akron Archbishop Hoban Knights	Division II	8-2
5	Glenville Tarblooders	Division IV	7-3
6	St. Edward Eagles	Division I	5-5
7	Medina Highland Hornets	Division II	10-0
8	Kirtland Hornets	Division VI	10-0
9	Perry Pirates	Division IV	9-1
10	LAKE CATHOLIC COUGARS	Division IV	10-0

# **DIVISION IV, REGION 13 - THROUGH OCTOBER 27**

27 total teams assigned to Division IV, Region 13 The top 16 teams in Division IV, Region 13 qualify for the OHSAA football post-season tournament

_	TOI	the OHSAA football post-season tournament		
	1	LAKE CATHOLIC COUGARS	10-0	31.1571
	2	Perry Pirates	9-1	28.2333
	3	Streetsboro Rockets	10-0	27.0000
	4	Beloit West Branch Warriors	10-0	23.0051
	5	Glenville Tarblooders	7-3	21.9063
	6	Canal Fulton Northwest Indians	8-2	20.4500
	7	Struthers Wildcats	7-2	20.4230
	8	Lutheran East Falcons	9-1	20.3771
	9	Mogadore Field Falcons	8-2	18.3000
	10	Norton Panthers	7-3	17.1500
	11	Orange Lions	7-3	13.1000
	12	Notre Dame-Cathedral Latin Lions	5-5	10.3510
	13	Hubbard Eagles	5-5	9.7742
	14	Youngstown Cardinal Mooney Cardinals	3-7	9.3563
	15	Akron Buchtel Griffins	4-6	8.8652
	16	Ravenna Ravens	4-6	7.7000
	17	Jefferson Area Falcons	3-7	6.1500
	18	Salem Quakers	3-7	5.8000
	19	Penisula Woodridge Bulldogs	3-7	4.4000
	20	West Geauga Wolverines	2-8	3.5500
	21	Niles McKinley Red Dragons	1-9	2.7149
	22	Conneaut Spartans	2-8	1.6500
	23	Akron Coventry Comets	1-9	1.0000
	24	Akron Springfield Spartans	1-9	0.9000
	25	Warrensville Heights Tigers	1-9	0.8071
	26	Ashtabula Edgewood Warriors	1-9	0.7500
	26	Lincoln West Wolverines	0-4	0.0000

# **Head Coach Marty Gibbons '11**

YEAR	W	L	T	Perc%	Results
1 2019	4	6	0	0.400	16th in Division II - Reg 3
2 2020	8	3	0	0.727	12th seed in Div IV - Reg13
3 2021	1	9	0	0.100	21st in Division IV - Reg 13
4 2022	3	7	0	0.200	17th in Division IV - Reg 13
5 2023	10	3	0	0.545	2nd in Division IV - Reg 13
6 2024	12	0	0	1.000	CURRENT SEASON
6 yrs	38	28		0.576	OVERALL RECORD



Tom Marjak '19 Freshman Line Coach

Note: the OHSAA has deemed the 'no contest' playoff game on Oct. 10, 2020 against Orange HS, as neither a win nor loss.

Marty Gibbons'11 enters his sixth season as the head coach of his alma mater. Gibbons was hired on November 21, 2018, and took over a program that his father, John Gibbons, led to state championships in 1991 and 1992.

As a player for the Cougars, Gibbons was a member of two state semifinal teams (2009 & 2010), earning 2nd team All-State at defensive back. In the opening game of the 2010 season, Gibbons helped the Cougars defeat the St. Ignatius Wildcats at Cleveland Browns Stadium.

Gibbons played collegiately at John Carroll University. As a player with the Blue Streaks, the team made the NCAA Division III playoffs in 2013 and 2014. The 2014 advanced to the national quarterfinal, defeating both Centre College and Wheaton College in the tournament.

Prior to accepting the head coaching job with the Cougars, Gibbons spent the 2017 season as the defensive coordinator at Villa Angela - St. Joseph.

Before his stint at VASJ, he assisted with defensive backs at Notre Dame College (2016) and also helped his brother, Mike Gibbons, at Medina Highland (2015).

Marty Gibbons is the youngest of nine children for John & Patty Gibbons. His brothers, Tom & Mike have coaching roots in Northeast Ohio, as does his brother-in-law, Tom Lombardo.

# 2024 Lake Catholic Cougars Assissant Coaching Staff

<b>John Gibbons</b> Associate Head Coach	<b>Bill Sowers '95</b> Run Game Coordinator Offensive Line Coach	Marty Loncar '92 Defensive Coordinator
Ricky Stanzi '06 Quarterbacks Coach	<b>Larry Nosse</b> Offensive Line Coach	<b>Brian Leroy</b> Special Teams Coordinator & Linebackers Coach
<b>Tom Michals '11</b> Running Backs Coach	Billy Sowers '12 Offensive Assistant	Darrius Alston '17 Cornerbacks Coach
Randy Dameron Wide Receivers Coach & JV Offensive Coordinator	<b>Jimmy King '11</b> Dir of Strength & Conditioning	Sammy Martinis '16 Safeties Coach
<b>Guy Trinetti</b> Tight Ends Coach	<b>Tom Gibbons '88</b> Defensive Line Coach	Mark Sullivan '78 Defensive Line Coach
Mark Martinis JV Head Coach	Matt Sullivan '81 JV Defensive Coordinator	Vince Rosalina '19 Freshman Wide Receivers & Defensive Backs Coach

**Jason Gilbert** Freshman Defensive Coord.



14-28

# Lake Catholic JV Schedule & Results (7-3-0)

# **CARDINAL MOONEY CARDINALS** 17-0 Saturday, August 24 Osborne Family Field **CVCA ROYALS** 26-7 Saturday, August 31 Osborne Family Field **ERIE (PA) ROYALS** 26-7 Monday, September 9 Erie Veterans Memorial Stadium **SOUTH REBELS** 0-16 Saturday, September 14 Harry E. Winters Stadium **KIRTLAND HORNETS** 0 - 14Saturday, September 21 Osborne Family Field **HOLY NAME GREEN WAVE** 26-7 Saturday, September 28 Osborne Family Field **PADUA BRUINS** 20-14 Saturday, October 5 **Bruins Stadium ELYRIA CATHOLIC PANTHERS** 42-14 Saturday, October 12 Dan Reaser Stadium **CANTON CENT CATH CRUSADERS** 20-6 Saturday, October 19 Osborne Family Field

# **Junior Varsity Game Summary**

**NDCL LIONS** 

Friday, October 25

Osborne Family Field

The Lions would draw first blood on Saturday morning on a quick strike drive tallying 65 yards in just 1 minute and 30 seconds. The two point conversion would fail and NDCL led 6-0 early. NDCL's momentum would continue on the next drive but sophomore Brady Moran would pick off an errant pass deep in Cougar territory. On the ensuing possession, freshman Ben Mitchell would fire a long ball to sophomore Joey Nagy on an end around pass, setting the Cougars up near the red zone. Junior Michael Valentino would cap the drive with a 5 yard touchdown run. The two point pass fell incomplete. NDCL 6 Lake Catholic 6. The defense again would come up with big plays when they returned to the field. Junior Carter Jacobs would record a TFL, and on the very next play he would score on a strip six, when sophomore defensive end Mike Barnes would strip sack the Lions quarterback allowing Jacobs to scoop and score from 60 yards out. Valentino would run in the conversion making the score 14-6 Lake. The defense would again set the Cougars up with a two minute possession but sophomore quarterback Charlie Spies screen pass to Valentino would get picked with 20 seconds left. The 50 yard return would set the Lions up at the 10 and they were able to punch it in with 6.3 seconds left. NDCL would run it in for two points making the score 14-14 at half.

Junior Zach Paovesjl would open the third quarter with a sack as the teams would exchange scoreless possessions. NDCL would score on a 6 yard run with 4:10 left in the third quarter. Junior Tyler Hribar would intercept the two point conversion attempt leaving the score at 20 -14 NDCL. Barnes would have another sack to close the quarter. However, NDCL added on with 9:20 left in the game on an 18 yard screen pass. The two point play was good making the score 28-14 NDCL. Freshman quarterback Max Pisano would suffer an INT on a tipped pass after connecting with Nagy on a 38 yard hook up. The Lions would run out the clock to secure their only victory of the weekend. NDCL wins 28-14.

Charlie Spies finished 4-8 for 38 yards with an interception. Valentino would carry it 11 times for 47 yards and a touchdown.

# Lake Catholic Frosh Schedule & Results (4-1-2)

	WEST GEAUGA WOLVERINES Thursday, August 22 Howell Field	т	14-14
	MADISON BLUE STREAKS Thursday, August 29 Dick Hamblin Field	w	32-14
R.	EUCLID PANTHERS Thursday, September 5 Osborne Family Field	W	24-8
Morth	NORTH RANGERS Thursday, September 12 Osborne Family Field	W	
	ST EDWARD EAGLES Saturday, September 21 Brother James Everett, CSC Stadium @ St. Edwa	<b>T</b> rd HS	14-14
	HOLY NAME GREEN WAVE Saturday, September 28 Osborne Family Field		
	PADUA BRUINS Wednesday, October 2 Bruins Stadium	L	8-22
	COPLEY INDIANS Saturday, October 12	w	38-36
13	BENEDICTINE BENGALS Thursday, October 17 Auggie Bossu Field @ Benedictine HS	w	28-8

# **Freshman Game Summary**

Thursday, October 24

Osborne Family Field

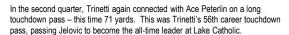
NOTRE DAME-CATHEDRAL LATIN LIONS 5:00 PM

# Trinetti '25 Claims Another Record

Even as the 2024 season began, Lake Catholic senior Frankie Trinetti had already established himself as one of the best quarterbacks in the school's history, but with one more season to play he could continue to write his name in both the school's and Lake County records hooks

Trinetti already held most of the passing records at Lake Catholic, but there was one record that he was pursuing in his Cougar tenure - - career passing touchdowns.

On Aug. 30, Trinetti threw a touchdown pass of 58 yards to Ace Peterlin in the second quarter, recording his 55th career touchdown pass, tying Pete Jelovic for the school record.



Trinetti is the leader for 12 Lake Catholic passing records, including the career touchdown passes:

Frankie Trinetti (2022-pr) 81 career TD passes
Pete Jelovic (1990-92) 55 career TD passes

Trinetti also has an outside chance at becoming Lake County's all-time leader in career passing yards. The Lake County record is currently held by Mentor alum and current Buffalo Bills quarterback, Mitchell Trubisky.

Trubisky threw for 9,126 yards in his high school career (ranking 20th all-time in the state of Ohio) for the Cardinals.

Trinetti has thrown for 7,833 yards (through 12 weeks of the 2024 season) and he needs 1,294 yards passing the remainder of the season to become the Lake County record holder in career passing yards.

Trinetti's 7,833 career passing yards puts him at 50th on the Ohio HS Athletic Association list of all time passers.

# Lake Catholic Cougars News and Notes

### A PERFECT 10

The Lake Catholic Cougars completed a clean sweep of the regular season. The 10-0 record in 2024 marks the 5th time in school history that the Cougars were perfect in the regular season.

**1974** - The Cougars finished 10th in Division AAA, Region 1. The team did not qualify for the playoffs

**1990** - The Cougars were ranked #2 in Division III, Region 9. The team lost in the Region 9 Championship Game to Cardinal Mooney in double OT.

**1992** - The Cougars were ranked #3 in Division III, Region 9. The team won it's second State Championship, defeating Ironton.

1996 - The Cougars were ranked #1 in Division III, Region 9. The team lost in the Region 9 Championship Game to Benedictine

### **OHIO ASSOCIATED PRESS POLL**

The Lake Catholic Cougars finished the regular season undefeated at 10-0. The Ohio Associated Press and the writers at the AP have voted the Cougars as the #1 team in Division IV in the final poll. The Cougars received 8 first-place votes this week.

# **DIVISION IV POLL (Oct 29 poll)**

1	LAKE CATHOLIC (8)	120 points
2	Sandusky Perkins (1)	92
3	Cincinati Wyoming (2)	81
4	Perry	80
5	St. Clairsville	69
6	Shelby	66
7	Gnadenhutten Indian Valley	55
8	Clarksville Clinton-Massie	38
9	Beloit West Branch	30
10	Streetboro	25

Others receiving votes: 11, Germantown Valley View 21. 12, Cleveland Glenville 20. 13, Ontario 6. 14, Cincinnati Taft 4. 15, New Lexington 3. 16, Cincinnati Hills Christian Academy 3. 17, Chillicothe Unioto 2.

# **LAKE CATHOLIC COUGARS IN OVERTIME**

Since the start of the 1985 season, the Cougars have played 12 overtime games, including three (3) during the OHSAA post season. The Cougars are 4-8 in overtime since 1985 but have not played an extra session since the 2012 season.

Year	Opponent	W/L	ОТ	Final Score
1985	Elyria Catholic Panthers	L	1	14-13
1987	St. Edward Eagles	L	1	17-10
1987	Padua Bruins	L	1	7-0
1989	Elyria Catholic Panthers	W	1	27-21
1990	Youngstown Cardinal Mooney Cardinals	L	2	22-14
	(OHSAA Regional Final)			
1993	Holy Name Green Wave	W	1	24-23
1993	Padua Bruins	L	1	17-14
1994	Holy Name Green Wave	W	1	28-20
2000	Medina Highland Hornets	L	2	29-28
	(OHSAA Regional Quarterfinal)			
2001	Columbus St. Francis DeSales Stallions	W	1	27-21
	(OHSAA State Championship)			
2008	Padua Bruins	L	1	35-28
2012	Youngstown Cardinal Mooney Cardinals	W	2	24-21
	J			

# ALUMNI PLAYING AT NEXT LEVEL

Below is a list of graduates currently playing football at the NCAA Div I. II or III

Luka Zurak
K / P - Western Michigan



Joe Malchesky Safety - Robert Morris



Simon Taraska LB - Norwich



Alex Pacheco DB - Ashland



Damen Kelly DB - Lake Erie



TJ Gibbons Safety - Baldwin Wallace



Josh Styles DB - John Carroll





# Lake Catholic Cougars vs Opponents, All-Time (since 1972)

School	W	L	т	PERC	School	W	L	Т	PERC
Akron Buchtel	2	0	0	1.000	Lima Bath	1	0	0	1.000
Akron East	0	1	0	0.000	Lorain Catholic	4	1	0	0.800
Akron Garfield	0	1	0	0.000	Madison	6	1	0	0.857
Akron Archbishop Hoban	9	9	0	0.500	Maple Heights	0	2	0	0.000
Akron St. Vincent - St. Mary	2	7	1	0.250	Massillon Washington	0	1	0	0.000
Ashland	2	0	0	1.000	Medina Highland	0	1	0	0.000
Ashtabula Edgewood	1	1	0	0.500	Mentor	4	1	0	0.800
Ashtabula Harbor	1	0	0	1.000	Mogadore Field	2	0	0	1.000
Aurora	0	1	0	0.000	Newark Licking Valley	0	1	0	0.000
Avon	1	0	0	1.000	Niles McKinley	1	0	0	1.000
Bellevue	1	0	0	1.000	Norwalk	1	0	0	1.000
Benedictine	18	11	0	0.621	Notre Dame - Cathedral Latin	28	9	0	0.757
Berea-Midpark	2	1	0	0.667	as NDCL High School (1994-pres)	26	9	0	0.743
as Berea High School (1992)	1	0	0	1.000	as Cathedral Latin HS (1977, 1978)	2	0	0	1.000
as Midpark High School (2000, 2001)	1	1	0	0.500	Olmsted Falls	0	1	0	0.000
Bloom Carroll	1	0	0	1.000	Orchard Lake (MI) St. Mary	0	1	0	0.000
Brunswick	0	1	0	0.000	Padua	32	13	0	0.711
Buffalo (NY) St. Francis	0	1	0	0.000	Painesville Harvey	4	0	0	1.000
Canal Fulton Northwest	1	0	0	1.000	Painesville Riverside	2	1	0	0.667
Canfield	1	0	0	1.000	Parma Byzantine Catholic	2	1	0	0.667
Canton Central Catholic	2	3	0	0.400	Poland Seminary	1	0	0	1.000
Canton South	1	0	0	1.000	Ravenna	4	0	0	1.000
Cincinnati Academy of Physical Ed	1	0	0	1.000	Rocky River	2	0	0	1.000
Cleveland Central Catholic	27	1	0	0.964	St. Catharines (Ont) Royal Collegiate	1	0	0	1.000
Cleveland Collinwood	3	0	0	1.000	St. Edward	9	10	0	0.474
Cleveland Glenville	0	1	0	0.000	St. Ignatius	7	9	0	0.438
Cleveland Heights	4	5	0	0.444	St. Peter Chanel	23	4	0	0.852
Cleveland West Tech	1	0	0	1.000	Stow	1	2	0	0.333
Columbus St. Charles	1	1	0	0.500	Strongsville	2	2	0	0.500
Columbus St. Francis DeSales	1	0	0	1.000	Struthers	0	1	0	0.000
Cortland Lakeview	2	0	0	1.000	Toledo Central Catholic	1	1	0	0.500
Cuyahoga Valley Christian Academy	2	0	0	1.000	Toledo St. John's Jesuit	0	1	0	0.000
Dover	0	2	0	0.000	Trinity	16	3	0	0.842
Dublin Coffman	0	2	0	0.000	Twinsburg	0	1	0	0.000
Eastlake North	4	0	0	1.000	University School	1	0	0	1.000
Elyria Catholic	18	5	0	0.783	Van Wert	0	1	0	0.000
Erie (PA) Senior High	3	0	0	1.000	Villa Angela - St. Joseph	15	12	3	0.550
Erie (PA) Academy	1	0	0	1.000	as St. Joseph HS (1974-89)	6	10	3	0.395
Erie (PA) Cathedral Prep	0	2	0	0.000	as VASJ (1990 - present)	9	2	0	0.818
Erie (PA) McDowell	4	1	0	0.800	Walsh Jesuit	18	17	0	0.514
Euclid	8	5	0	0.615	Warren Howland	1	0	0	1.000
Geneva	1	1	0	0.500	Warren Western Reserve	1	1	0	0.500
Gilmour Academy	0	0	1	0.500	West Geauga	2	0	0	1.000
Girard	1	0	0	1.000	Westerville	1	0	0	1.000
Holy Name	31	5	0	0.861	Wickliffe	7	4	1	0.625
Hubbard	2	0	0	1.000	Willoughby South	2	0	0	1.000
Ironton	1	0	0	1.000	Youngstown Cardinal Mooney	6	15	0	0.286
Kenston	4	2	0	0.667	Youngstown Liberty	0	1	0	0.000
Kirtland	0	1	0	0.000	Youngstown Ursuline	10	6	0	0.625



# Cougars by the Numbers - 2024

CATEGORY	REC.
Overall Record	12-0
OHSAA Playoffs	2-0
Playing at Jerome T Osborne Sr Stadium	5-0
Playing at Nick Carter Stadium (1st Rd Playoffs)	1-0
Playing at Riverside Stadium (Reg Qtr Playoffs)	1-0
Playing on the road	5-0
Playing at a neutral site	0-0
Playing on field turf / Astroturf	12-0
Playing on natural grass	0-0
Wearing the Green Jerseys	4-0
Wearing the White Jerseys	3-0
Wearing the Black Jerseys	3-0
Wearing the alternate Gray Jerseys	2-0
Scoring First	12-0
Opponent Scores First	0-0
_eading after 1st quarter	10-0
Frailing after 1st quarter	0-0
Tied after 1st quarter	2-0
_eading at Halftime	12-0
Trailing at Halftime	0-0
Fied at Halftime	0-0
_eading After 3rd Quarter	12-0
Frailing After 3rd Quarter	0-0
Fied after 3rd Quarter	0-0
n Overtime Games	0-0
Scoring 19 or less points	1-0
Scoring 20-29 Points	1-0
Scoring 30-39 Points	6-0
Scoring 40+ Points	4-0
Totaling less than 300 yard in total offense	3-0
300-399 yards in total offense	5-0
400-plus yards in total offense	4-0
Holding Opponents To Single Digits Points	6-0
Having a QB Throw For 300+ Yards	2-0
Having a QB Throw For 200-299 Yards	6-0
Having a QB Complete 65% of His Passes	6-0
Having a 100 Yard Rusher	2-0
Having a RB Carry the Ball 20 Times or More	1-0
Having a QB Carry the Ball 20 Times or More	0-0
Having a WR Catch 10+ Passes	1-0
Having a WR Record 100+ Yards	5-0
Holding an Opponent Under 100 Yards Rushing	7-0
Holding an Opponent Under 100 Yards Passing	8-0
Holding an Opponent 100-200 Yards Passing	4-0
Recording Three or More Sacks in a Game	5-0
intercepting an Opposing Quarterback	9-0
Leading In Time of Possession	11-0
Trailing In Time of Possession	1-0
Winning the Turnover Battle	9-0
Losing the Turnover Battle	1-0
Having an Equal Amount of Turnovers	2-0
Gaining More Yards Than Opponent	12-0

# **CURRENT STREAK**

# Won 12

# Lake Catholic All-Time Playoff Games and Records

Date	Opponent	Rnd	R	esult	Date	Opponent	Rnd	R	esult
1982	Cleve Cent Catholic	RF	W	16-7	11/6/04	Hubbard	RQ	W	42-14
1982	Y'twn Card. Mooney	SS	L	7-10	11/13/04	Walsh Jesuit	RS	L	28-31
1983	St. Joseph	RF	W	14-6	11/4/05	Benedictine	RQ	W	21-17
1983	Akron Garfield	SS	L	10-14	11/11/05	Youngstown Liberty	RS	L	14-17
1990	Wickliffe	RS	W	27-6	11/4/06	Rocky River	RQ	W	24-0
1990	Y'twn Card. Mooney	RF	L-OT	14-22	11/11/06	Hubbard	RS	W	31-12
					11/18/06	Aurora	RF	L	23-24
1991	Ashtabula Harbor	RS	W	30-7					
1991	Girard	RF	W	33-0	11/2/07	Ravenna	RQ	W	45-30
1991	Akron SVSM	SS	W	35-14	11/9/07	Rocky River	RS	W	45-31
1991	Cin Academy P.E.	SF	W	45-20	11/16/07	Cortland Lakeview	RF	W	45-32
					11/23/07	N'wark Licking Valley	SS	L	45-33
1992	Y'town Card Mooney	RS	W	41-24					
1992	Y'town Ursuline	RF	W	24-31	11/6/09	Ravenna	RQ	W	34-16
1992	Lima Bath	SS	W	42-13	11/13/09	Canfield	RS	W	31-24
1992	Ironton	SF	W	31-7	11/20/09	Ashland	RF	W	45-42
					11/27/09	Maple Heights	SS	L	17-21
1994	Twinsburg	RS	L	21-24					
					11/5/10	Kenston	RQ	W	42-0
1996	Cortland Lakeview	RS	W	35-6	11/12/10	Warren Howland	RS	W	24-7
1996	Benedictine	RF	L	10-24	11/19/10	Ashland	RF	W	35-28
					11/26/10	Maple Heights	SS	L	17-27
1997	Kenston	RS	W	28-6					
1997	Walsh Jesuit	RF	L	11-27	11/4/11	Benedictine	RQ	W	47-21
					11/11/11	Akron SVSM	RS	L	14-31
1999	Olmsted Falls	RQ	L	7-42					
					10/17/20	Orange n	o contes	st - C	ovid 19
2000	Medina Highland	RF	L-OT	28-29	10/17/20	Canton South	1-Rd	W	41-0
					10/24/20	CVCA	RQ	W	35-21
11/2/01	Benedictine	RQ	W	35-17	10/31/20	Cnl Fulton N'west	RS	W	7-0
11/9/01	Akron Hoban	RS	W	22-16	11/7/20	Y'town Ursuline	RF	W	35-7
11/16/01	Poland Seminary	RF	W	21-0	11/14/20	Bloom-Carroll	SS	W	17-10
11/23/01	Bellevue	SS	W	30-6	11/22/20	Van Wert	SF	L	28-31
11/30/01	C'bus St Francis	SF	W	27-21					
					10/27/23	Mogadore Field	1-Rd	W	38-14
10/31/03		RQ	W	38-27	11/3/23	Niles McKinley	RQ	W	35-21
11/7/03	West Geauga	RS	W	21-0	11/10/23	Struthers	RS	L	25-28
11/14/03	Benedictine	RF	L	20-33					
					11/1/24	Ravenna	1-Rd	W	42-14
					11/8/24	Mogadore Field	RQ	W	35-3

# OVERALL OHSAA PLAYOFF RECORD 43-18

3 State Championships: 1991, 1992, and 2001

State Runner Up: 2020

9 Regional Championships: 1982, 1983, 1991, 1992, 2001, 2007,

2009, 2010, and 2020

 1st Round (1-Rd)
 3-0

 Regional Quarter-Finals (RQ)
 12-2

 Regional Semi-Finals (RS)
 12-5

 Regional Finals (RF)
 9-5

 State Semi-Finals (SS)
 4-5

 State Finals (SF)
 3-1





# **KICKOFF MASS**

Football team, Cheer team, and Marching Band



**2024 Football Game Notes** 

# **SENIOR MEMBERS**

Football team and Cheer team



# **FOOTBALL TEAM**

Varsity & Junior Varsity



# 2024 Lake Catholic Cougars Varsity Roster

No.	Name	Position(s)	Ht	Wt	Yr	Class
1	NICK BIONDOLILLO	RB - DB	5'8"	150	JR	2026
2	CHARLIE SPIES	QB	5'10"	175	SO	2027
3	GEORGE CSEPEGI	RB - DB	5'10"	185	SR	2025
4	ETHAN PRESEREN	RB - DB	5'9"	145	SO	2027
5	ACE PETERLIN	WR - DB	5'11"	165	SR	2025
6	JIMMY GIBBONS	TE - LB	6'1"	205	SR	2025
7	DJ SEARS	TE - DE	6'1"	235	SR	2025
8	JAYSON CUMMINGS	DE	6'2"	230	SR	2025
9	CROSS NIMMO	TE - DE	6'5"	230	SR	2025
10	JOEY NAGY	WR - DB	6'0"	175	SO	2027
11	BRADY MORAN	TE - LB	6'1"	180	SO	2027
12	FRANKIE TRINETTI	QB - DB	6'3"	185	SR	2025
13	URIEL PROVITT	WR - DB	5'10"	140	SO	2027
14	PETE MALCHESKY	WR - DB	5'8"	140	JR	2026
15	PATRICK RADIGAN	WR - DB	6'0"	185	SR	2025
16	CARTER MATEJKA	WR - DB	6'0"	155	SO	2027
17	MAX PISANO	QB - LB	6'0"	170	FR	2028
18	KODA GENOVESE	QB - LB	5'11"	165	JR	2026
19	BEN MITCHELL	QB - LB	6'0"	170	FR	2028
20	TYLER HRIBAR	WR - DB	5'9"	165	JR	2026
21	TRISTAN NEGRELLI	WR - DB	5'9"	155	JR	2026
22	CADEN BOYES	RB - DB	5'9"	170	SR	2025
23	DANIEL CINTRON JR.	WR - DB	5'10"	165	JR	2026
24	MICHAEL VALENTINO	RB - LB	5'9"	165	JR	2026
26	DAVEY RICKETTS	WR - LB	5'9"	165	SO	2027
27	PETE DICELLO	WR - LB	5'9"	175	SO	2027
29	DYLAN KNAPP	WR - DB	5'8"	145	SO	2027
33	MARTY LONCAR	LB	6'0"	200	JR	2026
34	DANNY ZMOROWSKI	RB - DL	6'1"	215	SO	2020
44	NICKY SMELTZER	LB	5'10"	180	SR	2025
45	GAVYN FREDRIKS	K	5'10"	145	SO	2023
50	LUKE JOY	OL - LB	6'0"	205	SR	2025
51	ZACH POVEJSIL	OL - DL	5'11"	215	JR	2025
52	RAY TROHA	OL - DL	5'9"	220	SR	2025
54	MAX BARNES	C - DE	6'1"	205	SR	2025
55	JACK GOGALA	OL - DE	5'10"	195	SR	2025
56		OL - DL	5'11"	195	SO	2023
57	ALBERT SLUGA NICK TALLION	OL - DL	6'1"	185	JR	2027
58	CONNOR BRUGH	OL - DL	5'10"	235	SO	2020
59	DEVEN SMITH	OL - DL	6'2"	245	JR	2027
64	DAVID IANNINI	OL - DL	6'2"	280	JR	2026
65		OL - DL	5'10"	205	JR	2026
67	CARTER JACOBS	OL - DL	5'11"	205	JR JR	2026
71	BRYAN MORTON	OL - DL	6'4"	275	JR JR	2026
72	NATHAN ZAPPITELLI	OL - DL	5'10"	230	JR JR	2026
75	MATTHEW FLORENCE		6'2"	270	SO	2026
77	ALFRED ANTONELLI	OL - DL				
80	CRUZ NIMMO	OL - DL	6'3" 5'10"	265	JR	2026
81	HARLEY FORKINS	K		160	SR	2025
	MICHAEL BARNES	TE - DE	6'2"	185	SO	2027
82	ROBERT ALLISON	WR - DE	6'2"	170	SO	2027
83	QUINN STAYER	TE - LB	6'1"	190	JR	2026
85	MALACHI CUNNINGHAM	TE - DE	6'0"	180	SO	2027

# **Cougars Projected Starters & Reserves**

	JE. (3	pread)	Marty Gibbo	15 11	
QB	12	FRANKIE TRINETTI	6'3"	185	S
	2	Charlie Spies	5'10"	175	S
RB	6	JIMMY GIBBONS	6'1"	205	S
	24	Michael Valentino	5'9"	165	JF
WR	5	ACE PETERLIN	5'11"	165	S
	14	Pete Malchesky	5'8"	140	JF
WR	15	PATRICK RADIGAN	6'0"	185	S
	20	Tyler Hribar	5'9"	165	JI
TE	9	CROSS NIMMO	6'5"	230	S
	81	Mikey Barnes	6'2"	185	S
TE	7	DJ SEARS	6'1"	235	S
	83	Quinn Stayer	6'1"	190	JI
LT	71	NATHAN ZAPPITELLI	6'4"	275	J
	50	Luke Joy	6'0"	205	S
LG	58	CONNOR BRUGH	5'10"	235	S
	55	Jack Gogala	5'10"	195	JI
С	54	MAX BARNES	6'1"	205	S
	75	Alfred Antonelli	6'2"	270	S
RG	67	BRYAN MORTON	5'11"	215	J
	51	Zach Povejsil	5'11"	215	JI
RT	77	CRUZ NIMMO	6'3"	265	J
	57	Nick Tallion	6'1"	185	JF

DEFE	NSE:	(4-3 Base)	Marty Loncar '92 (DC)
DE	. <b>7</b>	<b>DJ SEARS</b> Jack Gogala	<b>6'1" 235 SR</b> . 5'10" 195 SR.
DT	<b>57</b> 51		<b>6'1" 185 JR</b> 5'11" 215 JR.
NT	<b>34</b> 52		OWSKI 6'1" 215 SO 5'9" 220 SR.
DE	<b>8</b> 9	JAYSON CUMN Cross Nimmo	<b>6'2" 220 SR</b> 6'5" 230 SR
LB	33 44	minute Londi	AR 6'0" 200 JR 5'10" 180 SR
LB	50 44	LUIKE UU I	<b>6'0" 205 SR</b> 5'10" 180 SR
LB	6 11	JIMMY GIBBOI Brady Moran	<b>6'1" 205 SR</b> 6'1 180 SO
CE	<b>5</b> 3	ACE PETERLIN George Csepegi	<b>5'11" 165 SR</b> 5'10" 185 SR
SS	<b>1</b> 20	NICK BIONDOL Tyler Hribar	<b>ILLO 5'8" 150 JR</b> 5'9" 165 JR
FS	14 20	I LI L IIII (LOI IL	<b>5'8" 140 JR</b> 5'9" 165 JR
CE	3 <b>15</b>		<b>GAN 6'0" 185 SR</b> 6'0" 175 SO

SPECIAL	L TEA	MS	Brian Lero	y (STC)
PK	80	HARLEY FORKINS	5'10" 160	) SR
HD	5	ACE PETERLIN	5'11" 165	SR
Snap	65	CARTER JACOBS	5'10" 205	j JR
Р	15	PATRICK RADIGAN	6'0" 185	SR
Snap	20	TYLER HRIBAR	5'9" 165	JR



# **2024 Glenville Tarblooders Roster**

No.	Name	Pos	Ht	Wt	Yr	No.	Name	Pos	Ht	Wt	Yr
0	Willie Hamilton	RB - LB	5'5"	155	SR.	39	Rayjon Angler	RB - LB	5'9"	190	SO.
1	Jordin Johnson	WR - DB	5'7"	152	JR.		Demetrius Bolden	RB - LB	5'10"	150	FR.
3	Chris Newell, Jr	RB - DB	5'10"	186	JR.	42	Alex Smith	RB - DB	5'7"	165	FR.
4	Pauly Sadler	WR - DB	5'11"	180	JR.	44	Breylon Gibson	QB - LB	5'9"	186	FR.
5	Jamari Townsend	WR - DB	5'10"	171	SR.	45	Tae'vion Lacey	RB - LB	5'7"	155	FR.
6	Aaron Scales	RB - LB	5'9"	179	JR.	50	Nylin Glover	OL - DL	6'0"	275	JR.
7	Kaylon Bailey	RB - DE	6'1"	230	SO.	52	Andre Carlton	OL - DL	5'10"	245	SR.
8	Cincere Johnson	FB - LB	6'2"	225	JR.	54	Demetrius Rouden	OL - DL	6'1"	245	SO.
9	Di'Marion Gill	FB - LB	6'3"	235	SR.	55	Napoleon Madison	OL - DL	5'5"	250	SR.
10	Arvell Nelson	QB - DB	6'3"	170	JR.	57	Camaron Hamilton	OL - DL	6'1"	265	SO.
11	Anthony Pitts	WR - DB	5'9"	167	SR.	60	Deante Remrent	OL - DL	5'10	255	FR.
12	Demetrius Harper	WR - DB	5'10"	172	SR.	61	Joseph Randolph	OL - DL	5'11"	275	FR.
13	Layvon Reed	WR - DB	5'9"	140	SR.	62	Amaud Lessear	OL - DL	6'2"	288	SO.
14	Quincy Rogers	WR - DB	6'0"	177	SR.	64	Makahi Maddox	OL - DL	6'2"	288	SO.
15	Josiah Hollingshead	WR - LB	6'2"	164	JR.	66	Jamari Goodgame	OL - DL	5'11"	267	SO.
16	DeAnthony Crittenden	WR - DB	5'9"	148	SO.	70	Christopher Lucious	OL - DL	5'9"	285	SO.
17	LaMarques Greenwood, II	QB - DB	6'0"	170	SO.	71	Marquis Whipple	OL - DL	6'3"	305	JR.
18	Donald Overby	WR - DB	6'1"	200	SR.	73	Jamir Perez	OL - DL	6'4"	321	JR.
19	Jaylen Edwards	WR - DB	5'6"	140	FR.	74	Ty Martin	OL - DL	5'9"	265	SO.
20	Isaiah McCullum	WR - DB	6'0"	165	SR.	75	Judah Lewis	OL - DL	5'11"	265	JR.
21	Christian McAlpine	WR - DB	5'11"	160	SR.	77	Jamar Bryant	OL - DL	6'2"	265	SR.
22	Devron Mills	WR - DB	5'11"	173	SO.	78	Isaiah Switzer	OL - DL	6'6"	285	SR.
23	Cartez Yancy	FB - LB	6'1"	228	JR.	79	Karmello Williams	OL - DL	6'0"	295	JR.
24	Uriah Webber	RB - LB	6'0"	195	JR.	80	Demetrius Bryant	K - WR	6'1"	176	JR.
25	London Hearn	WR - DB	5'9"	145	SO.	81	Garry Pritchett	WR - DB	5'9"	156	FR.
26	Romell Phillips	RB - LB	5'9"	163	SO.	82	Jaylen Clipps	WR - DB	5'10	150	SR.
27	Dylan Roddy	FB - LB	6'0"	207	JR.	83	Colleone Langham	WR - DB	6'0"	160	FR.
28	Khaverei Marshall	RB - DB	5'10"	166	SO.	84	Calib Walton	WR - DB	5'5"	134	SO.
29	Cardale Scott	WR - DB	5'8"	155	FR.	85	Elijah Harden	WR - DB	5'9"	158	FR.
30	Khalil Al-amin, Jr	WR - DB	5'7"	155	SO.	88	Eniere Lemon	WR - DB	6'1"	195	FR.
31	Jarvis Cockwell	Wr - DB	5'11"	170	JR.	90	Ashtyn Anderson	OL - DL	6'1"	214	SO.
32	Johnell George	TE - DE	6'1"	225	SR.	91	Izayah Jackson	WR - DB	5'9"	135	SO.
33	Jamal Goodson	RB - LB	5'4"	180	FR.		Tian Jennings	WR - DB	5'6"	137	SO.
34	Curtis Yancy	RB - LB	5'11"	200	SO.		Rayon Carter	WR - DB	6'0"	164	SO.
	Jaquan Gibson	WR - DB	5'10	162	FR.		Ge'mir Johnson	OL - DE	6' 2"	215	JR.
37	Chauntice Greer	WR - DB	6'1"	178	SR.	99	Lorenzo Smith	TE - DE	6'0"	200	FR.
38	Martez Gullatt	RB - FB	5'11"	200	SO.						

# Lake Catholic Cougars Individual and Team Statistics (through week 11)

	LCHS	OPP
Total yds	4,428	2,227
Passing yards	2,715	1,141
Passing yards per game	226.25	95.08
Pass completions/attempts	193 / 285	104 / 212
Pass completion %	67.72 %	49.06 %
Passing TDs	28	-4
Rushing yards	1,713	1,086
Rushing yards per game	142.75	90.50
Rush plays/average	329 / 5.21	294 / 3.69
Rushing TDs	28	6
3rd Down Conversions	(54.17 %) 52	(28.70 %) 31
4th Down Conversions	(60.00 %) 12	(28.57 %) 6
First Downs	160	122
Turnovers	4	23
Sacks	44	5



**PASSING**#12 F. Trinetti
2698 yds, 190 for 279 (68.10 %), 28 TDs, 3
INTs



RUSHING #6 J. Gibbons 893 yds, 148 carries, 10 TDs, 2 Fum



RECEIVING #5 A. Peterlin 816 yds, 57 catches, 11 TDs, 0 Fum



DEFENSE #33 M. Loncar 117 total tackles, 4 sacks

# **Passing Stats**

#	NAME	GAMES	CMP	ATT	CMP %	YDS	YDS/ATT	YDS/GAME	LNG	TD	INT	SACKED	RAT
12	F. Trinetti	12	190	279	68.10 %	2,698	9.67	224.83	71	28	3	4	128
2	C. Spies	2	2	5	40.00 %	14	2.80	7.00	10	S.	~	1	47
5	A. Peterlin	11	1	1	100.00 %	3	3.00	0.27	3	52	2	2	79
Total:			193	285	67.72 %	2,715	9.53	226.25		28	3	5	126

# **Rushing Stats**

#	NAME	GAMES	CARRIES	YDS	YDS/CARRY	YDS/GAME	LNG	TD	FUM
6	J. Gibbons	12	148	893	6.03	74.42	64	10	2
22	C. Boyes	10	58	274	4.72	27.40	22	3	5
24	M. Valentino	11	40	184	4.60	16.73	23	1	-
3	G. Csepegi	7	26	156	6.00	22.29	33	5	*
5	A. Peterlin	11	15	66	4.40	6.00	12	-	2
12	F. Trinetti	12	17	66	3.88	5.50	12	(a)	
7	D. Sears	12	17	41	2.41	3.42	6	9	2
20	T. Hribar	7	4	17	4.25	2.43	10	•	-
26	D. Ricketts	4	2	11	5.50	2.75	7		5
4	E. Preseren	1	1	4	4.00	4.00	4		5
15	P. Radigan	11	1	1	1.00	0.09	1		-
Total:			329	1,713	5.21	142.75		28	2



# Lake Catholic Cougars Individual and Team Statistics (through week 11)

Receiving St	ats								
#	NAME	GAMES	REC	YDS	YDS/REC	YDS/GAME	LNG	TD	FUM
5	A. Peterlin	11	57	816	14.32	74.18	71	11	2
15	P. Radigan	11	39	539	13.82	49.00	55	4	2
9	C. Nimmo	12	33	530	16.06	44.17	50	4	9
7	D. Sears	12	24	330	13.75	27.50	62	3	1
6	J. Gibbons	12	18	242	13.44	20.17	39	1	5
22	C. Boyes	10	9	141	15.67	14.10	31	4	-
24	M. Valentino	11	6	60	10.00	5.45	18	-	-
20	T. Hribar	7	3	33	11.00	4.71	18	1	2
3	G. Csepegi	7	2	17	8.50	2.43	10	-	2
83	Q. Stayer	1	1	4	4.00	4.00	4	2	2
80	H. Forkins	12	1	3	3.00	0.25	3	8	-
Total:			193	2,715	14.07	226.25		28	1

# **Kicking Stats**

	# NAME	GAMES	FGM/FGA	FG %	LNG	XPM/XPA	XP %	PTS
8	0 H. Forkins	12	5 / 8	62.50 %	27	50 / 52	96.15 %	65
Total:			5 / 8	62.50 %		50 / 52	96.15 %	65

# **Punting Stats**

4	# NAME	GAMES	PUNTS	YDS	YDS/PUNT	YDS/GAME	IN 20	LNG
1	5 P. Radigan	11	20	793	39.65	72.09	10	43
Total:			20	793	39.65	66.08	10	

# **Kickoff Return Stats**

#	NAME	GAMES	RETURNS	YDS	YDS/RETURN	YDS/GAME	TD	LNG
15	P. Radigan	11	4	73	18.25	6.64		22
14	P. Malchesky	12	5	42	8.40	3.50	-	13
5	A. Peterlin	11	1	18	18.00	1.64		18
3	G. Csepegi	7	1	-5	5.00	0.71	-	5
	Rest of team		7	98	14.00	8.17		25
Total:			18	236	13.11	19.67	76 <b>2</b> 87	

# **Punt Return Stats**

#	NAME	GAMES	RETURNS	YDS	YDS/RETURN	YDS/GAME	TD	LNG
5	A. Peterlin	11	11	78	7.09	7.09		19
	Rest of team		20	193	9.65	16.08	-	33
Total:			31	271	8.74	22.58	-	



# Lake Catholic Cougars Individual and Team Statistics (through week 11)

#	NAME	GAMES	TACKLE	SOLO	ASSIST	SACK	TFL	SAFETY	INT	INT RET YDS	FF	FUM REC	FUM RET YDS	DEF TD
33	M. Loncar	12	117	27	90	4	10	- 2	- 25	2	2	1	123	25
50	L. Joy	12	102	16	86	-	5	-	2	30	-		9.7	-
14	P. Malchesky	12	94	22	72		4		-		2	2	(E)	50
6	J. Gibbons	12	80	25	55	1	13	-	1		1	1	(27)	-
8	J. Cummings	12	70	15	55	9	5		-	-	1	(*)	32 <b>*</b> 3	-
1	N. Biondolillo	11	55	16	39		3		3	33	-	-	70.00	-
34	D. Zmorowski	12	39	8	31	2	4	- 2	1		2	12.0	848	2.
57	N. Tallion	10	32	3	29	4	1	2	21	2	2	-	3527	1
55	J. Gogala	12	31	5	26	2	4	12	1	10	21	12.1	77 <u>=</u> 1	1
15	P. Radigan	11	30	15	15		3	-	3	15	- 8	1	1.5	1
11	B. Moran	9	27	6	21	-	-		-		1	1	(25)	-
5	A. Peterlin	11	26	14	12	1	1		4	19	- 10	18.7	()**	-
21	T. Negrelli	7	25	9	16		3	-		*	*	-	88 <b>=</b> 8	-
44	N. Smeltzer	10	23	5	18	-		-	-	-	-		-	-
7	D. Sears	12	19	3	16	3	3	-	-	=	23	14.0	9 <u>4</u> 9	23
22	C. Boyes	10	18	3	15	120	1	20	21	2	2	-	1523	
52	R. Troha	10	16	1	15	1	2	1.2	7.25	2	2	1	1745	25
51	Z. Povejsil	8	13	2	11	1	-	-	-		-			
81	M. Barnes	6	13	2	11	1		. (6)	-	8	58	(2)	(£*)	50
26	D. Ricketts	4	13	3	10	(5)	1				8	1	() <del>*</del> *	-
64	D. Iannini	4	10	3	7	2			. *:	-		19.1	52 <b>+</b> 3	-
3	G. Csepegi	7	7	1	6		-		(4)	-	-	(4)	(*)	
20	T. Hribar	7	7	1	6		-	- 12	- 2	2	20	12.0	940	23
9	C. Nimmo	12	7	5	2	2	120	2	2	2	1	14	32	2.
65	C. Jacobs	5	5	- 12	5	120	1	12	12	100	2	12	123	27
59	D. Smith	5	5	1	4		-			-	- 3	14.		-
29	D. Knapp	3	5	2	3	-			-		- 5	(7.1	1274	
24	M. Valentino	11	4	12	4	12	12	· ·	:2	2	_	32		
10	J. Nagy	3	4	2	2	- 2	- 2		(L)	2		12	943	1,2
82	R. Allison	2	3	12	3	- 2	12	1.023	IQ.	<u> 1</u> 21	- 2	62		7/2
67	B. Morton	3	3	-	3		3	-	-	-	-		-	-
27	P. DiCello	2	3	1	2		15	100	10.5%	5.	-	-	-	1.5
85	M. Cunningham	1	2		2				325					- 1
18	K. Genovese	2	2		2	12	-	-		*		-	13-1	
19	B. Mitchell	2	2	1	1		12	(A)	-	-		· ·		- 19
	D. Cintron Jr	2	2	1	1	92	12	04		2	-	9		
	Q. Stayer	1	1	2	1	- 12	12	92	-	2	_	4	14	12
	M. Pisano	1	1	- 12	1	- 2	2	182	102	2	- 2	62		7/2
	U. Provitt	1	1		1	- 3	3			- 3				
54	M. Barnes	1	1	1	5.5						-	-		
	A. Sluga	1	1	1		-		-	-			18		
	Rest of team	•	11	11		11	11	1		*	6	5	-21	
tal:			930	231	699	44	75		15	107		13	-21	2





# **Scoring Summary**

First	Quarte	F. Comments of the Comment of the Co	LCHS	FHS
Ιę	TD	Tyler Hribar 11 Yd Pass From Frankie Trinetti (Harley Forkins Kick)	7	0
Ιę	TD	Patrick Radigan 25 Yd Pass From Frankie Trinetti (Harley Forkins Kick)	14	0
Seco	nd Qua	rter	LCHS	FHS
ГE	TD	George Csepegi 1 Yd Run (Harley Forkins Kick)	21	0
Ιę	TD	Caden Boyes 30 Yd Pass From Frankie Trinetti (Harley Forkins Kick)	28	0
F	FG	38 Yd	28	3
Third	Quarte	r	LCHS	FHS
Ιę	TD	Jimmy Gibbons 7 Yd Run (Harley Forkins Kick)	35	3

Team Totals	<b>I</b> €	Es
Total Plays	49	42
Total Yards	248	168
Passing Yards	189	114
Rushing Yards	59	54
First Downs	13	10
Third Down Efficiency	6-10	3-8
	(60%)	(38%)
Fourth Down Efficiency	1-3	0-1
	(33%)	(0%)
Turnovers	0	3
Fumbles Lost	0	1
Interceptions Thrown	0	2
Penalties	3	2
Yards	12	20

# **L** Lake Catholic High Players

Passing	Cp/Att	Yds	TD	Int	Lg
#12 F. Trinetti	14/23	189	3	87	30

Rushing	Att	Yds	TD	Long	Eum
#6 J. Gibbons	9	46	1	11	
#22 C. Boyes	6	16	8	5	727
#7 D. Sears	2	4	9	3	727
#20 T. Hribar	1	2	a	2	430
#3 G. Csepegi	1	1	1	1	S74
#15 P. Radigan	1	1	-	1	573
#24 M. Valentino	1	1	÷	1	65.
#12 F. Trinetti	1	-12	-		-

Receiving	Rec	Yds	TD	Long	Fum
#15 P. Radigan	7	85	1	28	12
#20 T. Hribar	3	33	1	18	850
#22 C. Boyes	1	30	1	30	ii:
#9 C. Nimmo	2	21	3	15	iiri
#7 D. Sears	1	20	-	20	95m)

# Field High School Players

Passing	Cp/Att	Yds	TD	Int	Lg
Rest of team	9/16	114	ŝ	2	32

Rushing	Att	Yds	TD	Long	Fum
Rest of team	24	54	_	15	1

Receiving	Rec	Yds	TD	Long	Fum
Rest of team	9	114		32	77



Tackles	Tk	Ast	Sck	TFL
#50 L. Joy	4	8	-	1
#8 J. Cummings	3	5	2	123
#34 D. Zmorowski	3	1	828	1
#15 P. Radigan	2	15	-	170
#1 N. Biondolillo	2	1		170
#21 T. Negrelli	2	2	( T	-
#11 B. Moran	2	2	-	-
#6 J. Gibbons	1	2	1	150
#9 C. Nimmo	1	i e	-	0 <del>-</del> 00
#33 M. Loncar	1	6	1	
#55 J. Gogala	1	1	1	1-0
#22 C. Boyes	-	3	-	120
#3 G. Csepegi	-	1	-	120
#52 R. Troha	12	2	-	123
#57 N. Tallion	8 <u>1</u> 61	2	520	123
#44 N. Smeltzer	<u> </u>	1	-	128
#81 M. Barnes	85et	3	978	170
#65 C. Jacobs	( <del>-</del> )	1	-	150
#59 D. Smith	( <del>-</del> )	1	-	15.0
#51 Z. Povejsil	37.1	2	-	178
#14 P. Malchesky	-	3	-	(-)
Rest of team	3	12-	3	3

Tackles	Tk	Ast	Sck	TFL
Rest of team	1	929	1	1



Defensive	Sfty	Int	Fum	Blks	TD
#15 P. Radigan	-	-	1	-	-
#1 N. Biondolillo		2	-	-	-
#33 M. Loncar	-	-	1	-	-
Rest of team	(4)	27	1	1	_

Defensive	Sfty	Int	Fum	Blks	TD
	No Defe	nsive	Stats		

Kickoff Returns	Ret	Avg	TD	Long
#3 G. Csepegi	1	5	550	5

Kickoff Returns	Ret	Avg	TD	Long
Rest of team	3	14	-	20

Punt Returns	Ret	Avg	TD	Long
Rest of team	4	10	23	24

Punt Returns	Ret	Avg	TD	Long
Rest of team	1	1	=	1

Kicking	FG	%	PAT	Pts
#80 H. Forkins	-	-	5	5

Kicking	FG	<u>%</u>	PAT	Pts
Rest of team	1	100.0 %	-	3

Kickoff	Num	Yds	Long	TB
#80 H. Forkins	5	259	60	2
Rest of team	1	60	60	1

Kickoff	Num	Yds	Long	TB
Rest of team	2	94	60	1

Punting	Num	Avg	In 20	Long
#15 P. Radigan	1	31	1	31

Punting	Num	Avg	In 20	Long
Rest of team	4	46	1	66

# Lake Catholic Cougars 2024 Superlatives

### 200-PLUS YARDS PASSING IN A GAME

8/30 Frankie Trinetti
9/26 Frankie Trinetti
10/4 Frankie Trinetti
207 vs Cuyahoga Valley Christian Academy
265 vs Holy Name
324 vs Padua

10/11 Frankie Trinetti 276 vs Elyria Catholic 10/25 Frankie Trinetti 304 vs Notre Dame Cathedral Latin

11/1 Frankie Trinetti 253 vs Ravenna (Regon 13, First Round)

# 100-PLUS YARDS RUSHING IN A GAME

9/19 Jimmy Gibbons 156 vs Kenston

10/18 Jimmy Gibbons 151 vs Canton Central Catholic

# **100-PLUS YARDS RECEIVING IN A GAME**

8/30 Ace Peterlin 165 vs Cuyahoga Valley Christian Academy

 9/26
 Ace Peterlin
 170 vs Holy Name

 10/4
 Patrick Radigan
 100 vs Padua

 10/11
 Cross Nimmo
 165 vs Elyria Catholic

10/25 Patrick Radigan 103 vs Notre Dame Cathedral Latin

# **20-PLUS COMPLETIONS IN A GAME**

9/26 Frankie Trinetti 23 completions (23-32) vs Holy Name

11/1 Frankie Trinetti 20 completions (20-29) vs Ravenna (Region 13, First Round)

# 20-PLUS RUSHING ATTEMPTS IN A GAME

9/19 Jimmy Gibbons 23 vs Kenston

# **10-PLUS RECEPTIONS IN A GAME**

9/26 Ace Peterlin 13 vs Holy Name

# **10-PLUS TACKLES IN A GAME**

8/23 Marty Loncar 13 (2 solo, 11 asst) vs Cardinal Mooney 8/30 Marty Loncar 15 (4 solo, 11 asst) vs CVCA 8/30 Pete Malchesky 15 (2 solo, 13 asst) vs CVCA 8/30 Luke Joy 16 (0 solo, 16 asst) vs CVCA 9/13 Marty Loncar 10 (2 solo, 8 asst) vs South 9/19 Marty Loncar 13 (3 solo, 10 asst) vs Kenston Pete Malchesky 9/19 10 (3 solo, 7 asst) vs Kenston 9/19 Nick Biondolillo 10 (4 solo, 6 asst) vs Kenston 9/19 Luke Joy 13 (3 solo, 10 asst) vs Kenston 9/26 Marty Loncar 11 (3 solo, 10 asst) vs Holy Name 10/4 Luke Joy 12 (2 solo, 10 asst) vs Padua 10/18 Marty Loncar 11 (4 solo, 7 asst) vs Canton Cantral Catholic

10/18Marty Loncar11 (4 solo, 7 asst) vs Canton Cantral Catholic10/18Jimmy Gibbons12 (2 solo, 10 asst) vs Canton Central Catholic10/18Luke Joy10 (1 solo, 9 asst) vs Canton Central Catholic10/18Jayson Cummings12 (1 solo, 11 asst) vs Canton Central Catholic

 10/25
 Marty Loncar
 13 (4 solo, 9 asst) vs NDCL

 10/25
 Pete Malchesky
 12 (4 solo, 8 asst) vs NDCL

11/8 Luke Joy 12 (4 solo, 8 asst) vs Mogadore Field - Reg 13 Quarterfinal

### **MILESTONE WATCH**

### LAKE CATHOLIC CAREER PASSING TOUCHDOWNS - LEADER

81 Frankie Trinetti

 $\ensuremath{\mathsf{MOST}}$  RECENTLY - Trinetti threw 3 touchdown passes in the 35-3

victory over Mogadore Field (Reg 13 Quarterfinal)

### **100 CAREER RECEPTIONS**

136 Ace Peterlin has 57 rec's in 2024 (2 in 2022, and 77 in 2023)

Peterlin is 12 receptions from being #1 alltime

### **25 CAREER TOUCHDOWNS**

DJ Sears scored on a TD reception vs Ravenna on Nov 1 Sears has now reached the 28 career TD total plateau

### 1,000 CAREER RECEIVING YARDS

1,331 Cross Nimmo had 21 rec yards vs Mogadore Field on Nov 8

### LAKE COUNTY CAREER PASSING YARDS

9,126 Mitchell Trubisky, Mentor High School (2010-2012)

7,833 Frankie Trinetti

Trinetti - 1,294 passing yards to become Lake County leader

# LAKE CATHOLIC RECORDS

Most Pass Receptions - Career

136 - Ace Peterlin (2023-present)147 - Joe Jurevicius (1990-1992)

Peterlin needs 12 receptions to become the All-time school leader

# **OHSAA STATE RECORD**

Most Passing Yards - Career

#	7 833		Frankie Trinetti   Jake Catholic (2022-present)
49	7,848	16 to pass	Marcus Fuller, Ashland (2008-2010)
48	7,926	94 to pass	Blaine Huston, Kenton (2019-2020)
47	7,938	106 to pass	Nate Davis, Bellaire (2002-2005)
46	7,956	124 to pass	Cayden Shidone, Caledonia River Valley (2019-22)
45	7,972	140 to pass	Chase Harrison, Centerville (2018-2021)
44	8,088	256 to pass	Tyler Walter, Sugarcreek Garaway (2010-2012)
43	8,137	305 to pass	Jack Rafferty, Columbus St. Charles (2001-2002) and D
42	8,193	361 to pass	Brayden Roggow, Tiffin Columbian (2020-23)

# **DEFENSIVE TOUCHDOWN IN A GAME**

8/30 Patrick Radigan
11/1 Jack Gogala
3 yard INT return for TD vs CVCA
10 yard INT return for TD vs Ravenna

### SPECIAL TEAMS TOUCHDOWN IN A GAME

11/1 Nick Biondolillo 80 yard KOR for TD vs Ravenna

### **GAME, SEASON, OR CAREER RECORD BROKEN**

Career TD passes - Frankie Trinetti 81 TD passes (2022-present)
Highest Completion % - Game - Frankie Trinetti (9/13 vs South) 100% (10-10)
Most Receptions - Game - Ace Peterlin (9/26 vs Holy Name) 13 receptions

# Lake Catholic Cougars Individual Records (Game, Season & Career)

### **MOST POINTS SCORED**

 
 Game
 36 - Richie Sanders vs Cleveland Central Catholic (10/30/10)

 Season
 210 - Carmen Ilacqua (1992)

 Career
 330 - Richie Sanders (2008-2010)

# **MOST TOUCHDOWNS SCORED**

 Game
 6 - Richie Sanders vs Cleveland

 Central Catholic (10/30/10)

 Season
 35 - Carmen Ilacqua (1992)

 Career
 55 - Richie Sanders (2008-2010)

# **MOST PASSING TD THROWN**

5 - Mark Petruziello at Holy Name (9/26/03) 5 - Pete Jelovic vs NDCL (1992) 5 - Rick Trefzger vs Padua (1989) Season 38 - Frankie Trinetti (2023)

5 - Mark Baniewicz vs Benedictine Regional Quarterfinal (11/4/11)

Career 81 - Frankie Trinetti (2022-ongoing) 55 - Pete Jelovic (1990-1992) (2023)

# MOST RUSHING TOUCHDOWNS

 Game
 6 - Richie Sanders vs Cleveland

 Central Catholic (10/30/10)

 Season
 30 - Richie Sanders (2010)

 Career
 54 - Richie Sanders (2008-2010)

# MOST RECEIVING TOUCHDOWNS Game 3 - Ace Peterlin at Holy Name (9/26/24)

3 - DJ Sears at Kenston (9/14/23)
3 - DJ Sears at Willoughby South (9/8/23)
3 - Ace Peterlin at Akron Buchtel (9/2/23)
3 - Cross Nimmo vs Y'town Card Mooney (8/18/23)
3 - Aaron Phillips vs Akron Abhp Hoban (10/21/23)
3 - Vince Petruziello at Elyria Catholic (9/30/05)
3 - Vince Petruziello vs Trinity (9/17/05)
3 - Vince Petruziello at Benedictine (9/2/05)
3 - Steve Latkovic at Holy Name (9/26/03)
3 - Vince Nasca vs Walsh Jesuit (1996)

3 - Tim Pikus vs Cleveland Central Catholic (1994) 3 - Joe Jurevicius vs Padua (1990)

3 - Lou Mucci vs Parma Byzantine Catholic (1973) Season 18 - Joe Jurevicius vs Padua (1990)

Career 37 - Joe Jurevicius vs Padua (1990-1992)

### MOST PASSING COMPLETIONS

 Game
 29 - Dylan Bell at Benedictine (10/12/13)

 Season
 201 - Frankie Trinetti (2023)

 Career
 546 - Frankie Trinetti (2021-ongoing)

 356 - Frankie Trinetti (2021-start of 2024)

### MOST PASSING ATTEMPTS

Game 44 - Dylan Bell at Benedictine (10/12/13)
44 - Jaxon French at Erie (PA) McDowell (8/27/21)
Season 318 - Frankie Trinetti (2023)
Career 828 - Frankie Trinetti (2021-ongoing)
559 - Frankie Trinetti (2021-start of 2024)

# HIGHEST COMPLETION PERCENTAGE

Game 100% - Frankie Trinetti 10-for-10 vs South (9/13/24)

89.5% - Frankie Trinetti 17-for-19 at Erie (Pa.) (10/6/23)

Season 64.9% - Frankie Trinetti (2022)

Career 65.95% - Frankie Trinetti (2021-ongoing)

63.2% - Frankie Trinetti (2021-start of 2024)

### **MOST RUSHING ATTEMPTS**

Game 41 - Mark Baniewicz vs Benedictine Regional Quarterfinal (10/6/12) Season 260 - Richie Sanders (2010) Career 503 - Richie Sanders (2008-2010)

### **MOST PASS RECEPTIONS**

Game 13 - Ace Peterlin at Holy Name (9/26/24)

11 - Christian De Mitro vs

Buffalo (NY) St. Francis (9/28/19)

11 - Kaz Struna at Strongsville (8/30/13)

Season

77 - Ace Peterlin (2023)

Career 147 - Joe Jurevicius (1990-1992)

# MOST PASSING YARDS

Game 399 - Frankie Trinetti vs Youngstown Cardinal Mooney (8/18/23) Season 3,294 - Frankie Trinetti (2023) Career 7,833 - Frankie Trinetti (2021-ongoing) 5,125 - Frankie Trinetti (2021-start of 2024)

# MOST RUSHING YARDS

 Game
 303 - Jason Parker vs Padua (1997)

 Season
 2,163 - Richie Sanders (2010)

 Career
 3,336 - Richie Sanders (2008-2010)

# MOST RECEIVING YARDS

 Game
 239 - Joe Jurevicius vs Padua (1990)

 Season
 1,136 - Ace Peterlin (2023)

 Career
 2,668 - Joe Jurevicius (1990-1992)

# MOST SCRIMMAGE YARDS

(Rushing and Receiving)

 Season
 2,203 - Richie Sanders (2010)

 Career
 3,755 - Richie Sanders (2008-2010)

# **MOST TOTAL OFFENSIVE YARDS**

(Passing, Rushing and Receiving)

Season
Career
3,686 - Mark Petruzuello (2003)
7,963 - Frankie Trinetti (2021-ongoing)
(130 career rushing yd, 7,833 passing yd
7,251 - Mark Petruzuello (2001-2003)

# **MOST PASSES INTERCEPTED**

 Game
 4 - Leo Wood at Padua (9/28/02)

 Season
 11 - Randy Greenwood (2006)

 Career
 18 - Mike Malchesky (1989-1991)

### **LONGEST RUSHING TOUCHDOWN**

Game 97 Yards - Steve Prelock vs Cleveland Central Catholic (1984)

### LONGEST PASSING TOUCHDOWN

Game 93 Yards - vs St. Joseph (1977)
Pete Spittler to Kirk Ambrose

# **LONGEST FIELD GOAL - MADE**

Game 50 yards - Luka Eller at Buffalo (NY) St. Francis (9/28/19)

# LONGEST KICKOFF RETURN FOR TD

Game 99 Yards - Chad DeBarr vs St. Peter Chanel (1997)

# LONGEST PUNT RETURN FOR TD

Game 80 Yards - Ed Bubonics vs Cleveland Central Catholic (1988)

# LONGEST INTERCEPTION RETURN FOR TD

Game 93 Yards - Jimmy Rhodes at Kenston (9/14/23)

# **MOST TEAM WINS**

(Regular Season and OHSAA Playoffs)

Season 14 - 1992 team (Division III State Champ)

BOLD & ITALICS - records achieved in 2024 season

Tom Ward	1972-1978	4 NCL Titles (1973,74,75,76)	43-23-4
Tom Banc	1979-1984	1 NCL Title (1984); 1983 State Semifinalist	39-19-3
John Gibbons	1985-1998	8 NCL Titles (1988, 89, 90, 91, 92, 96, 97, 98)	113-41-0
		2 Division III State Championships (1991 & 1992)	
Tom Lombardo	1999-2001	1 NCL Title (2001); 1 NCL Co-title (2000)	28-9-0
		1 Division III State Championship (2001)	
Mike Bell	2002-2013	3 NCL Titles (2004, 09, 10); 3 NCL Co-title (2003, 05, 07)	95-49-0
Scott O'Donnell '93	2014-2018		25-25-0
Marty Gibbons '11	2019-pres	2020 State Runner Up; 2023, 2024 Playoff Team	38-28-0
		OVERALL (All Time) RECORD:	381-194-7

# 2024 Lake Catholic Composite Schedule (Regular Season Opponent Combined Record: 47-52)

Date	Opponent Results	Series	Streak	2023 Rec	Туре	Mascot	Colors	Conference	Last Mtg	Score
8/23	Youngstown Cardinal Mooney	6-15	W-1	5-6	Private	Cardinals	Red and Gold	Steel Valley	8/23/24	W, 14-0
8/30	Cuyahoga Valley Christian Acad	2-0	W-2	8-3	Private	Royals	Navy and Royal	North Coast	8/30/24	W, 33-7
9/7	Erie (PA)	3-0	W-3	4-6	Public	Royals	Purple and Gold	Out of State	9/7/24	W, 37-0
9/13	Willoughby South	2-0	W-2	1-9	Public	Rebels	Blue and Gray	Western Reserve	9/13/24	W, 47-0
9/19	Kenston	4-2	W-2	10-2	Public	Bombers	Blue and Gray	Western Reserve	9/19/24	W, 34-20
9/26	Holy Name	31-5	W-12	4-6	Private	Green Wave	Green and White	North Coast	9/26/24	W, 35-3
10/4	Padua	32-13	W-2	4-6	Private	Bruins	Brown and Orange	North Coast	10/4/24	W, 46-17
10/11	Elyria Catholic	18-5	W-4	3-7	Private	Panthers	Green and Black	North Coast	10/11/24	W, 49-6
10/18	Canton Central Catholic	2-3	W-2	7-5	Private	Crusaders	Green and White	Independent	10/18/24	W, 31-12
10/25	Notre Dame-Cathedral Latin	26-9	W-4	4-6	Private	_Lions	Blue and Gold	North Coast	10/25/24	W, 26-17
11/1	Ravenna - OHSAA Playoffs - Regional Rd 1	4-0	W-4	*4-6 ('24)	Public	Ravens	Blue and Red	Metro Athletic	9/3/11	W, 42-14
11/8	Field - OHSAA Playoffs - Regional Quarterfinal	2-0	W-2	*9-3 ('24)	Public	Falcons	Black and Red	Metro Athletic	10/27/23	W, 35-3

Youngstown Cardi	nal N	Mooney Reco	ord: 3-7	
	A 23	H LAKE CATHOLIC	L	0-14
	A 30	A Villa Angela - St. Joseph	L	7-38
man)	S 6	H Steubenville	L	21-31
	S 13	A Sugarcreek Garaway	L	13-14
	S 21	H Mayfield	W	34-6
	S 28	A Youngstown Boardman	L	6-14
	0 4	H Youngstown Chaney	W	27-0
	0 11	A Warren Harding	L	6-20
	O 18	H Youngstown East	W	32-0
	O 25	A Youngstown Ursuline	L	0-30

Cuyahoga Valley (	hris	tian Academy	Record:	8-2	
	A 23	A Streetsboro		L	21-29
	A 30	H LAKE CATHOLIC		L	7-33
(S)	S 6	A Penisula Woodridge		W	28-0
	S 13	A Massillon Tuslaw		W	47-7
	S 20	H Canton South		W	21-10
	S 27	A Wooster Triway		W	37-7
	0 4	H Fairless		W	38-7
	0 11	A Canal Fulton Northwes	t	W	55-21
	O 18	H Orrville		W	41-14
	O 28	H Manchester		W	17-6

Erie (PA)		Record:	<i>5-5</i>	
	A 30 S 7 S 12 S 21 S 27	H Erie (PA) Cathedral Prep A Shaw A LAKE CATHOLIC A Erie (PA) McDowell H Hermitage (PA) Hickory A Franklin (PA)	L W L L W	6-18 56-6 0-37 24-28 25-27 74-0
	O 11 O 19	A Oil City (PA) H Euclid A Buffalo (NY) Canisius H Meadville (PA)	W W L W	14-7 22-0 6-31 44-7

Willoughby South			Record:	<i>3-7</i>	
	A 23	A Shaker Heights		L	14-28
	A 30	H Madison		L	14-17
Harr	S 6	H Brush		W	28-7
	S 13	A LAKE CATHOLIC		L	0-47
	S 20	H Lorain		W	35-32
	S 27	H Riverside		L	28-35
	0 4	A Chardon		L	0-52
	0 11	A North		W	27-7
	O 18	H Kenston		L	0-42
	O 25	A Mavfield		L	14-17

Kenston			Record:	<i>7-3</i>	
	A 23	Α	Youngstown Boardman	L	18-19
	A 30	Н	West Geauga	W	38-7
	S 6	Α	Chagrin Falls	W	37-14
	S 13	Н	Villa Angela - St. Joseph	L	53-35
	S 19	Α	LAKE CATHOLIC	L	20-34
	S 27	Н	Chardon	W	20-3
	0 4	Н	Mayfield	W	21-3
The state of the s	0 11	Α	Riverside	W	31-14
	O 18	Α	South	W	42-0
	O 25	Н	North	W	42-7

Holy Name		Record:	3-6	
	A 23	A Cortland Lakeview	L	0-33
	A 30	A Niles McKinley	W	14-0
and the same	S 6	H Columbus Marion-Franklin	W	49-20
HOLE AND THE REAL PROPERTY OF THE PARTY OF T	S 13	A Madison	L	7-24
	S 20	- Open / Bye Week	-	
	S 26	H LAKE CATHOLIC	L	3-35
	O 3	H Notre Dame - Cathedral Latin	L	27-45
	0 11	A Padua	W	13-7
	O 18	H Elyria Catholic	L	3-13
	O 25	A Millersburg West Holmes	L	10-42

Padua		Record	: 5-5	
	A 23	A Alliance	W	34-6
	A 30	H Sandusky Perkins	L	0-35
	S 6	H Lutheran West	W	28-0
	S 13	A Sandusky	L	0-28
	S 20	A Elyria Catholic	W	21-0
	S 27	A North Royalton	W	35-28
- T	0 4	A LAKE CATHOLIC	L	17-46
	0 11	H Holy Name	L	7-13
	O 18	H Notre Dame - Cathedral Latin	W	38-21
	O 25	A Walsh Jesuit	L	0-42

Elyria Catholic			Record:	<i>3-7</i>	
	A 2	3 H	Columbus Bishop Hartley	L	28-48
	A 30	0 H	Mayfield	L	26-32
	S 6	Н	Grafton Midview	L	0-27
	S 13	3 A	Vermillion	L	9-25
	S 20	0 H	Padua	L	0-21
	S 2	7 A	Akron St. Vincent - St. Mary	W	28-22
1	0 4	Н	Benedictine	L	9-42
	0 1	1 A	LAKE CATHOLIC	L	6-49
	0 18	8 A	Holy Name	W	13-3
	0 2	5 H	Brush	W	49-7

Canton Central Ca	tholi	c	Record: 5-5	
	A 22	A Massillon Perry	L	0-35
	A 30	A Creston Norwayne	L	7-45
	S 6	H Orrville	L	37-59
	S 13	A Salem	W-2OT	24-21
	S 20	A Alliance	W	27-14
	S 27	H Louisville	L	6-7
70	0 4	H Mogadore	W	23-14
	0 11	H Richmond Heights	W	41-6
	O 18	H LAKE CATHOLIC	L	12-31
	O 24	H Louisville St. Thomas	Aguinas W	54-7

Notre Dame - Cath	edra	l Latin	Record: 5-5	
	A 30 S 6 S 13	A Riverside H Lakeside H Bedford H Gilmour Academy A Akron St. Vincent - St. Ma	L W W L	7-31 49-14 28-6 21-48 52-14
	O 3 O 11 O 18	H Warren Howland A Holy Name H Walsh Jesuit A Padua H LAKE CATHOLIC	W W L L	63-14 45-27 21-63 21-38 17-26

# Lake Catholic High School





2024 Football Game Notes





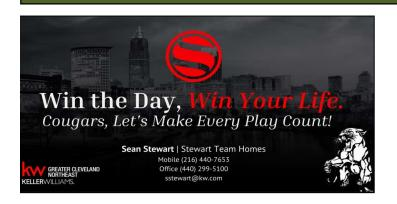




















First Open House Sunday, November 10<sup>th</sup> 2024 1-4pm

# **Admissions Test Dates**

Sat. October 12<sup>th</sup>, 9am Sat. November 9<sup>th</sup>, 9am Sat. January 4<sup>th</sup>, 9am

Admissions Office- 440-578-1020 Ext. 264



