

# South REBELS

1-2 Overall / 0-0 Western Reserve Conference Head Coach: Matt Duffy (21st season)



# Lake Catholic COUGARS

3-0 Overall / 3-0 Independent

Head Coach: Marty Gibbons '11 (6th Season)

# Week 4: Friday, September 13, 2024 Jerome T Osborne Stadium, 7 PM kickoff

# **COUGARS KICKOFF NOTES**



# **Broadcast Information:**

WINT-AM 1330 / 101.5 FM wintradio.com Charlie Malta (pxp), John O'Donnell (analyst)

Lake Catholic puts its 3-0 undefeated record on the line in Week 4 as the Cougars host Lake County foe South at the JTO.

The Rebels are 1-2, but coming off a 28-7 win over Brush. This is the youngest team South has fielded in quite some time, with only eight seniors. There are question marks about depth and experience. But the team is physically strong and very athletic. QB Luke Jensen is a sophomore but has a lot of weapons around him including returning starters Mason Matriano, Brady Namestnik and Drew Vilk at receiver. Three linemen are also returning starters. There are five or six two-way starters, so health is a big key. There are also eight returners on defense.

Lake Catholic has only given up 7 points in three games and were only a few minutes from a shutout at CVCA.

The Cougars are balanced and dangerous on both sides of the ball led by QB Frankie Trinetti, Jimmy Gibbons, Ace Peterlin, D.J. Sears and Cross Nimmo among others. The offensive line is also a strong unit for Coach Marty Gibbons.

# **Chalk Talk with Coach Gibbons**



"The defense has been phenomenal and the offense is starting to feed off of it.

I also think we have gotten some very strong play on special teams so we just have to stay focused and stay balanced in what we do."

"I have known Coach (Matt) Duffy since I was little and he and his staff always do a great job so no way are we getting caught up in records or anything like that. In high school football any time two local teams get together one has the opportunity to step up and play huge so we need to go in ready to play against South."

# **3 STATE CHAMPIONSHIPS**

1991

1992

2001

Division III

# **All-Time Series**

Today is the 2nd all-time meeting between the Cougars and the Rebels.

The Cougars lead in the overall series: 1-0.

The only meeting between these two teams was in 2023, a Lake Catholic victory, 34-7.

# **Last Meeting**

Friday, September 8, 2023 Harry E. Winters Stadium OHSAA Week 3 Lake Catholic 34, South 7

#### courtesy of John Kampf, News-Herald

Lake Catholic fell behind the sticks early on its opening drive in its nonconference matchup at South on Sept. 8. But the Cougars saw their defense respond in kind on the Rebels' opening drive.

After the early hiccup, Lake Catholic found its stride and opened the scoring late in the first quarter. The second saw them put up an insurmountable gap and the Cougars went on to win, 34-7.

The matchup started with both offenses driving down the field, but penalties put them behind the sticks and the defenses forced turnovers on downs.

After the Lake Catholic (3-1) offense got back on the field, they drove 80 yards to open the scoring. From the 1-yard line, DJ Sears punched it in from the stack I formation.

That wasn't the last score for Sears in the first half, as he added two on the receiving end to finish the first half with a trio of scores. The two through the air came on similar play calls, but flipped from one sideline to the other.

The Cougars added one more score in the first half, as Frankie Trinetti found Cross Nimmo on a 53-yard pass. The Cougars lost a fumble in the end zone that South recovered but got the ball right back thanks to a Jimmy Rhodes interception.

Trinetti finished the contest going 14-for-25 for 281 yards and four touchdowns.

The final Lake Catholic touchdown came late in the third quarter as Trinetti rolled out of a stack I formation and found Sears for his third receiving touchdown and fourth of the game. Sears is now the third Cougar in four games to tie the school record for receiving touchdowns in a game.

# **GAMES IN THE SERIES**

Sept 8, 2023 Willoughby South Rebels

# 2024 Lake Catholic Schedule & Results

| CARDINAL MOONEY CARDINALS              | w | 14-0 |
|--|---|------|
| Friday, August 23<br>Stambaugh Stadium |   |      |

|    | CVCA ROYALS                      | W | 33-7 |
|----|----------------------------------|---|------|
|    | Friday, August 30 Royals Stadium |   |      |
| 14 | Royals Stadium                   |   |      |

|         | ERIE (PA) ROYALS         | w | 37-0 |
|---------|--------------------------|---|------|
|         | Saturday, September 7    |   |      |
| THE WAY | Jerome T Osborne Stadium |   |      |

| SOUTH REBELS             | 7:00 PM             |
|--------------------------|---------------------|
| Friday, September 13     | 1330am              |
| Jerome T Osborne Stadium | 101.5 <sub>fm</sub> |

| KENSTON BOMBERS          | 7:00 PM |
|--------------------------|---------|
| Thursday, September 19   | 1330am  |
| Jerome T Osborne Stadium | 101.5tm |

| And the same | HOLY NAME GREEN WAVE                        | 7:00 PM |
|--------------|---|---------|
|              | HOLY NAME GREEN WAVE Thursday, September 26 |         |
|              | Serpentini Chevrolet Stadium                |         |

| PADUA BRUINS  | 7:00 PM             |
|---|---------------------|
| PADUA BRUINS Friday, October 4 Jerome T Osborne Stadium | 1330am              |
| Jerome T Osborne Stadium                                | 101.5 <sub>fm</sub> |

| E | ELYRIA CATHOLIC PANTHERS Friday, October 11 | 7:00 PM |
|---|---|---------|
|   | Friday, October 11                          |         |

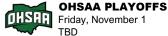






Friday, October 25 Lion Field





7:00 PM

### THE OHSAA FOOTBALL CHAMPIONSHIPS REMAIN IN CANTON

In November, 2023, the Ohio High School Athletic Association and the Pro Football Hall of Fame announced a new three-year contract that will keep the OHSAA football state championships in Canton at Tom Benson Hall of Fame Stadium through 2026.

After Ohio Stadium in Columbus hosted the state championships throughout the 1980s, the finals moved to Massillon and Canton in Stark County from 1990 through 2013. The finals moved back to The Ohio State University from 2014-16, which was also when Fawcett Stadium in Canton was torn down and Tom Benson Hall of Fame Stadium was built. Tom Benson HOF Stadium has hosted the state finals since 2017, with the exception of 2020 due to the pandemic, when the finals were hosted in Obetz and Massillon.

Tom Benson Hall of Fame Stadium is a 17,000 seat NFL-caliber stadium surrounded by Hall of Fame Village, a mixed-use development project, that features shopping, entertainment, and dining options.

# 2024 Independent / 2025 North Coast Conf

The North Coast Conference (Lake Catholic's new athletic conference) will not begin officially sponsoring FOOTBALL until the fall of 2025.

Below are the other five schools that will make up the future NCC, with tracking and comparison information on all six teams.

Also, listed are key games being played by teams in Division IV, Region 13; teams the Cougars will compete against for a post season berth.

# 2024 RECORDS FOR 2025 NORTH COAST CONFERENCE TEAMS

| SCHOOL          | D/R  | Harbin Rk | Overall | Pct.  | PF | PA  |
|-----------------|------|-----------|---------|-------|----|-----|
| LAKE CATHOLIC   | 4:13 | 2nd       | 3-0     | 1.000 | 84 | 7   |
| PADUA           | 3:10 | 13th      | 2-1     | 0.667 | 62 | 41  |
| CVCA            | 3:9  | T-22nd    | 1-2     | 0.000 | 56 | 62  |
| ELYRIA CATHOLIC | 3:10 | T-17th    | 0-3     | 0.000 | 54 | 107 |
| HOLY NAME       | 3:10 | 12th      | 2-1     | 0.667 | 63 | 53  |
| NDCL            | 4:13 | 11th      | 2-1     | 0.667 | 84 | 51  |

<sup>\*</sup> all six teams that will compete in the NCC in 2025 are playing as independents for the 2024 season

#### THIS WEEK IN OHSAA DIVISION IV, REGION 13

WEEK 4

# Friday, September 13

# South Rebels at LAKE CATHOLIC COUGARS

Jerome T Osborne Stadium

Akron Manchester Panthers at Canal Fulton Northwest Indians (D-IV, R 13) Dr. Martin Smilek Stadium

Gilmour Academy Lancers at Notre Dame Cathedral Latin Lions (D-IV, R 13) Lion Stadium

# Saturday, September 14

Perry Pirates (D-IV, R 13) at Cleveland Central Catholic Ironmen Ben Stefanski Field

## THE BEGINNING OF THE NORTH COAST CONFERENCE

The 2024-25 school year brings the beginning of a new league consisting of religiousaffiliated schools, named the North Coast Conference. The league was formally announced in May, 2023.

The new league will include Lake Catholic, Notre Dame-Cathedral Latin, Beaumont, and Padua from the Crown Conference, Elyria Catholic and Holy Name from the Great Lakes Conference, and Cuyahoga Valley Christian Academy from the Principal's Athletic

All the schools competed in their old conferences during the 2023-24 school year with North Coast Conference play beginning this fall. Football will be the only exception, as not every school will play each other since most of the 2024 schedules have already been set. Even though there will not be a football league champion in 2024, allconference honors will be awarded.

"The transition to the North Coast Conference is a great opportunity for Lake Catholic and our partner schools," said Lake Catholic Principal Tom McKrill. "Our students work very hard in the classroom every day, and this will be a great opportunity for our studentathletes to continue to compete with other faith-based schools in interscholastic athletics."

DETAILS PROVIDED BY JOHN KAMPF AND THE NEWS-HERALD. for more information, log on to news-herald.com

# 2024 Lake Catholic Quick Facts

#### **LAKE CATHOLIC HIGH SCHOOL INFO**

Lake Catholic High School Address:

6733 Reynolds Road Mentor, OH 44060

#### **GENERAL INFORMATION**

| Location    | Mentor, OH                    |
|-------------|-------------------------------|
| Founded     | 1970                          |
| Affiliation | Roman Catholic;               |
|             | Diocese of Cleveland          |
| Enrollment  | 511 students (co-educational) |
| Nickname    | Cougars                       |
| Colors      | Forest Green and Silver Grav  |

#### **ADMINISTRATION & STAFF**

| President                                    |                  | John Morabeto            |
|--|------------------|--------------------------|
| Principal                                    |                  | Thomas McKrill           |
| Director of Athletics                        |                  | Erik Schroeder           |
| Assistant Director of Athlet                 | tics             | Sam Colacarro            |
| Administrative Asst to Director of Athletics |                  | Lea Crowley              |
| Main Campus Phone Number                     |                  | (440) 578-1020           |
| Athletics Phone Number                       | (440)            | 578-1020 x226, X259      |
| Athletics Website                            | https://www.lake | ecatholic.org/athletics/ |

# TEAM INFORMATION

| AM INFORMATION              |                                     |
|-----------------------------|-------------------------------------|
| Head Coach                  | Marty Gibbons '11                   |
| High School                 | Lake Catholic High School - 2011    |
| College                     | John Carroll University - 2015      |
| Seasons                     | 6 seasons                           |
| Record at Lake Catholic     | 29-28                               |
| Overall Record              | 29-28                               |
| Previous Coaching Experie   | nce 3 seasons                       |
| 2015 - Defensive            | Backs Coach - Medina Highland HS    |
| 2016 - Defensive            | Backs Coach - Notre Dame College    |
| 201                         | 7 - Defensive Coordinator - VASJ HS |
| Base Offensive Set          | 4 WR Spread, Pistol RB              |
| Offensive Coordinator       | Marty Gibbons '11                   |
| Run Game Coordinator        | Bill Sowers '95                     |
| Base Defensive Set          | Standard 4-3                        |
| Defensive Coordinator       | Marty Loncar '92                    |
| OHSAA Assignment            | Division IV, Region 13              |
| OHSAA Competitive Balance A | Adjusted Enrollment 206             |
| Home Field                  | Jerome T Osborne Sr Stadium         |
| Capacity                    | 8,000                               |
| Surface                     | Field Turf                          |
| Conference Independent      | ('24), North Coast Conference ('25) |
| 2023 Overall Record         | 10-3                                |
| 2023 OHSAA Assignment       | Division IV, Region 13              |
| 2023 Crown Conference Re    | ecord 2-1                           |
| 2023 Non-Conference Reco    | ord 6-2                             |
| 2023 OHSAA Playoff Recor    | d 2-1                               |

| OOTBALL HISTO        | RY INFORMATION        |                      |
|----------------------|-----------------------|----------------------|
| First Year of Footba | all                   | 1972                 |
| Overall Record       |                       | 372-194-7            |
| OHSAA Playoff App    | pearances             | 21                   |
| Playoff Appeara      | nces Under M. Gibbons | 2                    |
| OHSAA Playoff Red    | cord                  | 41-18                |
| Playoff Record U     | Jnder M. Gibbons      | 7-2                  |
| OHSAA Regional C     | hampionships          | 9                    |
| OHSAA Titles         |                       | 3 (1991, 1992, 2001) |
| OHSAA Runner Up      |                       | 1 (2020)             |
|                      |                       |                      |

# **Lake Catholic Athletics Communications**

#### **CREDENTIALS**

Members of the media wishing to cover Lake Catholic Cougars football should direct requests to Athletic Director, Erik Schroeder (440-578-1020 ext. 259 or eschroeder@lakecatholic.org) or Athletic Department Administrative Assistant, Lea Crowley (ext. 226 or lcrowley@lakecatholic.org). If time permits, credentials will be mailed to inidividual media members, otherwise all passes will be made available at Media Will Call at Jerome T. Osborne, Sr. Stadium,

The press box at Jerome T. Osborne, Sr. Stadium is located atop the east side (home side) bleachers. Separate coaches' boxes are available for team personnel only. Media who need working space in the press box should request it through Erik Schroeder or Lea Crowley. Seating will be limited in the press box. For featured games, media members will be assigned seats in the press seating area and seating assignments will be posted throuhgout the press box.

#### FIELD MEDIA POLICY

Due to limited space in the press box at Jerome T. Osborne, Sr. Stadium, approved media and photographers will be permitted on the sidelines and are expected to honor all sideline policies. Media members and photographers are not allowed in the team bench areas, locker rooms, or other restricted areas in the stadium.

#### **PHOTOGRAPHERS**

Credentials for photographers will be issued to those representing newspapers, bona fide publications, and other periodicals by Erik Schroeder or Lea Crowley. Please make requests in advance. All photographers are expected to honor all sideline policies and are not permitted in the team bench areas, locker rooms, or other restricted areas within Jerome T. Osborne, Sr. Stadium without prior, written authorization from the Lake Catholic Athletic Department.

## **MEDIA WILL CALL**

Approved media or photo credentials can be obtained at the Media Will Call window located at the northwest ticket gate of Jerome T. Osborne, Sr. Stadium. The Media Will Call window opens approximately 90 minutes before the game.

## LOCKER ROOM POLICY

Lake Catholic High School maintains a closed locker room policy for media at both Jerome T. Osborne, Sr. Stadium and on the Lake Catholic High School campus.

#### WEEKLY GAME NOTES

Lake Catholic football game notes will be available approximately 24 hours prior to kickoff each week and copies will be available in press box prior to each game. The notes also can be accessed online in PDF format at LakeCatholic.edu/athletics/. If you are interested in receiving the weekly game notes via email, please contact Greg Smolik of the Green and Grey Booster Club.

Local TV crews and radio crews should request permisssion to broadcast games at Jerome T. Osborne, Sr. Stadium through the Lake Catholic Athletic Department at least 72 hours prior to kickoff. Crews will have assigned seats in the press box. The Cougars Broadcasting Network and is the official Lake Catholic student streaming broadcast of home games and Spectrum TV is the official television partner of the OHSAA. Both media entities will receive priority seating in the press box.

# Jerome T. Osborne, Sr. Stadium

Jerome T. Osborne, Sr. Stadium is the home to the Lake Catholic Cougars varsity football team. The facility was renovated prior to the start of the 2006 season and has been updated and enhanced prior to 2014 and 2023 seasons. The stadium is often referred to as 'The JTO'.



As part of the original renovations of the JTO, the Osborne family earmarked \$750,000 to the Mentor School District to install an artificial turf football field, a new rubberized track and a new scoreboard at the stadium

Lake Catholic High School also donated \$300,000 to the initial project and the Cougars played the firstever football game in the renovated stadium on Aug. 26, 2006 against the Euclid Panthers. The facility has a total capacity of 8,000.

# Week 4 - South Rebels

## WILLOUGHBY SOUTH REBELS

Overall 2024 Record 1-2 Western Reserve Conf. Record 0-0



## **WILLOUGHBY SOUTH REBELS QUICK FACTS**

| Location                       | Willoughby, Ohio                                  |
|--------------------------------|---|
| Founded                        | 1958  |
| in 1958, Union High School spl | it into South High Rebels and North High Rangers. |
| District                       | Willoughby-Eastlake School District               |
| Enrollment                     | 1,093 students (grades 9-12)                      |
| OHSAA Football Adjusted        | Enrollment 409                                    |
| OHSAA Assignment               | Division II, Region 5                             |
| Nickname                       | Rebels  |
| Colors                         | Columbia Blue and Gray                            |
| Stadium                        | Harry E. Winters Stadium                          |
| Surface                        | Field Turf  |
| Head Coach                     | Matt Duffy (21st season)                          |
| Record at school               | 128-90  |

## **SOUTH REBELS NEWS AND NOTES**

## WESTERN RESERVE CONFERENCE STANDINGS

| Chardon Hilltoppers | 0-0 | 0.000 | 3-0 | 1.000 |
|---------------------|-----|-------|-----|-------|
| Kenston Bombers     | 0-0 | 0.000 | 2-1 | 0.667 |
| Mayfield Wildcats   | 0-0 | 0.000 | 2-1 | 0.667 |
| North Rangers       | 0-0 | 0.000 | 1-2 | 0.333 |
| Riverside Beavers   | 0-0 | 0.000 | 1-2 | 0.333 |
| SOUTH REBELS        | 0-0 | 0.000 | 1-2 | 0.333 |

WRC play begins in week 6, Sept 27-28

## **SOUTH REBELS 2024 SCHEDULE AND RESULTS**

| 1-2 Ove | rall; 0- | -0 Western Reserve Conference |   |       |
|---------|----------|-------------------------------|---|-------|
| 8/23    | Α        | Shaker Heights                | L | 14-28 |
| 8/30    | Н        | Madison                       | L | 14-17 |
| 9/6     | Н        | Brush                         | W | 28-7  |
| 9/13    | Α        | Lake Catholic                 |   |       |
| 9/20    | Н        | Lorain                        |   |       |
| 9/27    | Н        | Riverside                     |   |       |
| 10/4    | Α        | Chardon                       |   |       |
| 10/11   | Α        | North                         |   |       |
| 10/18   | Н        | Kenston                       |   |       |
| 10/25   | Α        | Mayfield                      |   |       |

## **SOUTH REBELS 2023 SCHEDULE AND RESULTS**

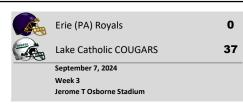
| 1-9 Overall; 0-5 Western Reserve Conference |   |               |       |       |  |  |  |  |  |
|---|---|---------------|-------|-------|--|--|--|--|--|
| 8/18  | Н | L             | 26-39 |       |  |  |  |  |  |
| 8/25  | Α | Madison       | L     | 6-41  |  |  |  |  |  |
| 9/1   | Α | Brush         | W     | 33-32 |  |  |  |  |  |
| 9/8   | Н | Lake Catholic | L     | 7-34  |  |  |  |  |  |
| 9/15  | Α | Lorain        | L     | 7-20  |  |  |  |  |  |
| 9/22  | Α | Riverside     | L     | 8-56  |  |  |  |  |  |
| 9/29  | Н | Chardon       | L     | 0-49  |  |  |  |  |  |
| 10/6  | Н | North         | L     | 3-10  |  |  |  |  |  |
| 10/13                                       | Α | Kenston       | L     | 14-37 |  |  |  |  |  |
| 10/20                                       | Н | Mayfield      | L     | 10-14 |  |  |  |  |  |
|   |   |               |       |       |  |  |  |  |  |

# 2024 - Week 3 (Sept. 7) Rewind

# LAKE CATHOLIC STAYS PERFECT ON SEASON WITH SHUTOUT OF ERIE HIGH

Lake Catholic has played three games, 12 quarters and 144 minutes of football in 2024.

For nearly 140 of those minutes, the opposition has found it impossible to get on the scoreboard.



The Erie Royals learned why as the Cougars shutout the visitors from Pennsylvania in a 37-0 win at the JTO on Sept. 7.

Lake Catholic improved to 3-0 with two shutouts and has outscored the opposition, 84-7.

Jimmy Gibbons scored on a 64-yard run on the first play of the third quarter and the Cougars pounded the ball on the ground against the visiting Royals in the second half.

That touchdown extended Lake's 21-0 halftime lead to 28-0. And after the Cougars' defense forced a turnover on the next possession, the lead grew to 35-0 when Frankie Trinetti hit Ace Peterlin on an 8-yard touchdown pass to create a running-clock situation.

Lake Catholic's defense put the finishing touches on the game when it recorded a safety midway through the fourth quarter.

Lake Catholic (3-0) returns to Jerome T. Osborne Stadium in Week 4 when South visits.

The Cougars established themselves immediately against Erie, with Gibbons scoring on a 2yard run on the team's opening drive. D.J. Sears rushed in from the 4 early in the second quarter to make it a 14-0 game, a score set up by the passing game when Trinetti (16-25, 195 yards, 2 TDs) found Cross Nimmo on a deep pass down the sideline.

Nimmo then gave Lake a 21-0 lead when he hauled in another pass from Trinetti and dragged two defenders into the end zone with him prior to halftime.

MORE GAME BOX SCORE INFO ON PAGES 15-18

# Lake Catholic Varsity Performances of the Week

Presented by the Green & Grev Backers Club

#### **PLAYER OF THE GAME**

DEFENSE

#40 Jason Cummings SR, DE

## OFFENSIVE PERFORMANCE OF THE WEEK

#9 Cross Nimmo SR, TE

## **DEFENSIVE PERFORMANCE OF THE WEEK**

#15 Patrick Radigan SR, CB



| Mooney     | CVCA   | Erie  | South  | Kenston   |
|------------|--|---|--|---|
| J. Gibbons | F. Trinetti  | Nimmo   |  |   |
| M. Loncar  | none named   | Radigan   |  |   |
| none named | A. Peterlin  | Cummings  |  |   |
| Holy Name  | Padua  | Elyria Cath   | Canton CC  | NDCL  |
|            |  |   |  |   |
|            |  |   |  |   |
| Reg Rd 1   | Reg Qtr  | Reg Semi  | Reg Final  | State Semi  |
|            | J. Gibbons<br>M. Loncar<br>none named<br>Holy Name | J. Gibbons F. Trinetti M. Loncar none named none named A. Peterlin  Holy Name Padua | J. Gibbons F. Trinetti Nimmo M. Loncar none named Radigan none named A. Peterlin Cummings  Holy Name Padua Elyria Cath | M. Loncar none named Radigan none named A. Peterlin Cummings  Holy Name Padua Elyria Cath Canton CC |

OFFENSE



# **Current Rankings and Polls**

#### **NEWS-HERALD TOP OF THE CROP POLL**

September 9, 2024 Poll Released

| 1  | Mentor Cardinals        | Division I   | 3-0 |
|----|-------------------------|--------------|-----|
| 2  | VASJ Vikings            | Division III | 3-0 |
| 3  | Lake Catholic Cougars   | Division IV  | 3-0 |
| 4  | Chardon Hilltoppers     | Division III | 3-0 |
| 5  | Kirtland Hornets        | Division VI  | 3-0 |
| 6  | Perry Pirates           | Division IV  | 2-1 |
| 7  | Gilmour Academy Lancers | Division III | 3-0 |
| 8  | Benedictine Bengals     | Division II  | 2-1 |
| 9  | Hawken Hawks            | Division III | 2-1 |
| 10 | Geneva Eagles           | Division III | 3-0 |
|    |                         |              |     |

#### **CLEVELAND PLAIN DEALER / CLEVELAND.COM POLL**

| Se | pter | nber 9, 2024 Poll Released        |             |     |
|----|------|-----------------------------------|-------------|-----|
|    | 1    | St. Edward Eagles                 | Division I  | 2-1 |
|    | 2    | Avon Eagles                       | Division II | 3-0 |
|    | 3    | Mentor Cardinals                  | Division I  | 3-0 |
|    | 4    | Akron Archbishop Hoban Knights    | Division II | 2-1 |
|    | 5    | Wadsworth Grizzlies               | Division II | 3-0 |
|    | 6    | Villa Angela - St. Joseph Vikings | Division IV | 3-0 |
|    | 7    | Walsh Warriors                    | Division II | 3-0 |
|    | 8    | Medina Highland Hornets           | Division II | 3-0 |
|    | 9    | Glenville Tarblooders             | Division IV | 1-2 |
|    | 10   | St. Ignatius Wildcats             | Division I  | 1-2 |
| ** | 19   | LAKE CATHOLIC COUGARS             | Division IV | 3-0 |

## **DIVISION IV, REGION 13 - THROUGH SEPTEMBER 8**

27 total teams assigned to Division IV, Region 13 The top 16 teams in Division IV, Region 13 qualify

| for | the OHSAA football post-season tournament |     |        |
|-----|---|-----|--------|
| 1   | Canal Fulton Northwest Indians            | 3-0 | 7.1500 |
| 2   | LAKE CATHOLIC COUGARS                     | 3-0 | 6.8167 |
| 3   | Streetsboro Rockets                       | 3-0 | 6.7833 |
| 4   | Beloit West Branch Warriors               | 3-0 | 6.5000 |
| 5   | Struthers Wildcats                        | 2-0 | 6.4722 |
| 6   | Lutheran East Falcons                     | 3-0 | 6.0667 |
| 7   | Mogadore Field Falcons                    | 3-0 | 5.8833 |
| 8   | Hubbard Eagles                            | 3-0 | 5.8000 |
| 9   | Perry Pirates                             | 2-1 | 5.6333 |
| 10  | Orange Lions                              | 3-0 | 5.3167 |
| 11  | Notre Dame-Cathedral Latin Lions          | 2-1 | 4.8167 |
| 12  | Glenville Tarblooders                     | 1-2 | 3.4667 |
| 13  | Akron Buchtel Griffins                    | 1-2 | 3.2000 |
| 14  | Norton Panthers                           | 1-2 | 2.6000 |
| 15  | Niles McKinley Red Dragons                | 1-2 | 2.4333 |
| 16  | Salem Quakers                             | 1-2 | 1.6667 |
|     | Akron Springfield Spartans                | 1-2 | 1.6667 |
| 18  | Conneaut Spartans                         | 1-2 | 1.3333 |
|     | Ashtabula Edgewood Warriors               | 1-2 | 1.3333 |
|     | Ravenna Ravens                            | 1-2 | 1.3333 |
| 21  | Youngstown Cardinal Mooney Cardinals      | 0-3 | 0.0000 |
|     | Akron Coventry Comets                     | 0-3 | 0.0000 |
|     | Jefferson Area Falcons                    | 0-3 | 0.0000 |
|     | Lincoln West Wolverines                   | 0-3 | 0.0000 |
|     | Warrensville Heights Tigers               | 0-2 | 0.0000 |
|     | West Geauga Wolverines                    | 0-3 | 0.0000 |
|     | Penisula Woodridge Bulldogs               | 0-3 | 0.0000 |
|     |   |     |        |

# **Head Coach Marty Gibbons '11**

| YEAR   | W  | L  | T | Perc% | Results                      |
|--------|----|----|---|-------|------------------------------|
| 1 2019 | 4  | 6  | 0 | 0.400 | 16th in Division II - Reg 3  |
| 2 2020 | 8  | 3  | 0 | 0.727 | 12th seed in Div IV - Reg13  |
| 3 2021 | 1  | 9  | 0 | 0.100 | 21st in Division IV - Reg 13 |
| 4 2022 | 3  | 7  | 0 | 0.200 | 17th in Division IV - Reg 13 |
| 5 2023 | 10 | 3  | 0 | 0.545 | 2nd in Division IV - Reg 13  |
| 6 2024 | 3  | 0  | 0 | 0.000 | CURRENT SEASON               |
| 6 yrs  | 29 | 28 |   | 0.509 | OVERALL RECORD               |
|        |    |    |   |       |                              |



Note: the OHSAA has deemed the 'no contest' playoff game on Oct. 10, 2020 against Orange HS, as neither a win nor loss.

Marty Gibbons'11 enters his sixth season as the head coach of his alma mater. Gibbons was hired on November 21, 2018, and took over a program that his father, John Gibbons, led to state championships in 1991 and 1992.

As a player for the Cougars, Gibbons was a member of two state semifinal teams (2009 & 2010), earning 2nd team All-State at defensive back. In the opening game of the 2010 season, Gibbons helped the Cougars defeat the St. Ignatius Wildcats at Cleveland Browns Stadium.

Gibbons played collegiately at John Carroll University. As a player with the Blue Streaks, the team made the NCAA Division III playoffs in 2013 and 2014. The 2014 advanced to the national quarterfinal, defeating both Centre College and Wheaton College in the tournament.

Prior to accepting the head coaching job with the Cougars, Gibbons spent the 2017 season as the defensive coordinator at Villa Angela - St. Joseph.

Before his stint at VASJ, he assisted with defensive backs at Notre Dame College (2016) and also helped his brother, Mike Gibbons, at Medina Highland (2015).

Marty Gibbons is the youngest of nine children for John & Patty Gibbons. His brothers, Tom & Mike have coaching roots in Northeast Ohio, as does his brother-in-law, Tom Lombardo.

# 2024 Lake Catholic Cougars Assissant Coaching Staff

| <b>John Gibbons</b><br>Associate Head Coach                   | <b>Bill Sowers '95</b><br>Run Game Coordinator<br>Offensive Line Coach | Marty Loncar '92<br>Defensive Coordinator                              |
|---|--|--|
| Ricky Stanzi '06<br>Quarterbacks Coach                        | <b>Larry Nosse</b><br>Offensive Line Coach                             | <b>Brian Leroy</b><br>Special Teams Coordinator &<br>Linebackers Coach |
| <b>Tom Michals '11</b><br>Running Backs Coach                 | <b>Billy Sowers '12</b> Offensive Assistant                            | Darrius Alston '17<br>Cornerbacks Coach                                |
| Randy Dameron Wide Receivers Coach & JV Offensive Coordinator | Jimmy King '11<br>Dir of Strength & Conditioning                       | Sammy Martinis '16<br>Safeties Coach                                   |
| <b>Guy Trinetti</b><br>Tight Ends Coach                       | <b>Tom Gibbons '88</b><br>Defensive Line Coach                         | Mark Sullivan '78<br>Defensive Line Coach                              |

# **Mark Martinis**

JV Head Coach

# **Brett Gresko '17**

Head Freshman Coach

# Matt Sullivan '81

JV Defensive Coordinator

#### **Jason Gilbert**

Freshman Defensive Coord.

# Vince Rosalina '19

Freshman Wide Receivers & Defensive Backs Coach

# Tom Marjak '19

Freshman Line Coach



# Lake Catholic JV Schedule & Results (3-0-0)

| and the second | CARDINAL MOONEY CARDINALS  | w | 17-0 |
|----------------|--|---|------|
|                | CARDINAL MOONEY CARDINALS Saturday, August 24 Osborne Family Field |   |      |
|                | Osborne Family Field   |   |      |

| CVCA ROYALS  | W | 26- |
|--|---|-----|
| CVCA ROYALS Saturday, August 31 Osborne Family Field |   |     |

| ERIE (PA) ROYALS                                    | W | 26-7 |
|---|---|------|
| Monday, September 9  Erie Veterans Memorial Stadium |   |      |
| Erie Veterans Memorial Stadium                      |   |      |

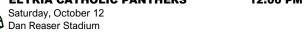
|  | SOUTH REBELS             | 7:00 PM |
|--|--------------------------|---------|
|  | Saturday, September 14   |         |
| THE STATE OF THE S | Harry E. Winters Stadium |         |

| TBD | TBD |  |
|-----|-----|--|
| TBD |     |  |
| TBD |     |  |

| HOLY NAME GREEN WAVE   | 12:00 PM |
|------------------------|----------|
| Saturday, September 28 |          |
| Osborne Family Field   |          |

| PADUA BRUINS                                    | TBD |
|---|-----|
| PADUA BRUINS Saturday, October 5 Bruins Stadium |     |
| Bruins Stadium                                  |     |









# **Junior Varsity Game Summary**

The early season trend of suffocating defense continued on Monday afternoon in Erie, Pennsylvania. The Cougars JV Defense would again hold an opponent scoreless on the day. Late in the first quarter Charlie Spies connected with Michael Valentino from 20 yards out to put the Cougars on the board. The two point conversion pass from Spies to Tyler Hribar in the back corner of the end zone fell incomplete. The Cougars led 6-0 at the end of one after a Brady Moran forced fumble closed the quarter.

Erie did manage to get on the board after a strip of a Cougar Receiver on a screen pass that the Royals would return for a touchdown. The Erie conversion would fail and the score was tied at 6-6. The Royals would look to take the lead on their next possession but as they neared the red zone Davey Ricketts would come up with a timely fumble recovery. The Cougars offense would go on a long methodical drive that would end on a five yard Spies to Hribar hook up on an untimed down after a pass interference flag on the previous play. Max Pisano took the two point attempt around the left side but the Erie defense held him out making the halftime score 12-6 in favor of Lake Catholic.

The second half was also a defensive slugfest. Tristan Negralli would pick off the Erie quarterback on 3rd and 25. Both teams gave strong defensive efforts in the third quarter and the game remained 12-6 headed to the fourth quarter. Eventually, Michael Valentino got loose again as Spies found him on a screen pass from 21 yards out and "Tino" weaved through defenders into the end zone. Spies would then connect with Joey Nagy at the pylon for a successful two point conversion. The Cougars led 20-6. After a Malichi Cunningham sack, Daniel Cintron Jr. would make his mark by picking off a desperation shot from Erie. "Tino" would rip off a 13 yard run, allowing Spies to kneel out the 20-6 dub!

# Lake Catholic Frosh Schedule & Results (2-0-1)

| WEST GEAUGA WOLVERINES | т | 14-14 |
|------------------------|---|-------|
| Thursday, August 22    |   |       |
| Howell Field           |   |       |

| The state of the s | MADISON BLUE STREAKS                   | W | 32-14 |
|--|--|---|-------|
|  | Thursday, August 29 Dick Hamblin Field |   |       |
|  | Dick Hamblin Field                     |   |       |

|   | EUCLID PANTHERS       | w | 24-8 |
|---|-----------------------|---|------|
|   | Thursday, September 5 |   |      |
| 平 | Osborne Family Field  |   |      |

| TBD     | TBD |
|---------|-----|
| TBD TBD |     |
| TBD     |     |

|         | ST EDWARD EAGLES   | 7:00 PM |
|---------|--|---------|
|         | ST EDWARD EAGLES Saturday, September 21 Brother James Everett, CSC Stadium @ St. Edward HS |         |
| THE THE | Brother James Everett, CSC Stadium @ St. Edward HS   |         |

| (Figure 1) | HOLY NAME GREEN WAVE   | 10:00 AN |
|------------|------------------------|----------|
|            | Saturday, September 28 |          |
|            | Oshorna Family Field   |          |

| PADUA BRUINS                                     | ТВС |
|--|-----|
| PADUA BRUINS Wednesday, October 2 Bruins Stadium |     |
| Bruins Stadium                                   |     |







# Freshman Game Summary

The freshman Cougars took on the Euclid Panthers in a battle! After a few defensive stops, the Panthers would hit on a 98 yard rushing touchdown to score the first points of the game, giving Euclid an early 8-0 lead.

The Cougars would answer back as quarterback Max Pisano would punch it in from the 2 yard line and on the 2 point conversion to tie the game 8-8 going into

After a quick defensive stop to start the 2nd half, Pisano would find Keegan Toth for a 30 yard passing TD. Pisano would punch it in for the 2 point conversion, giving the Cougars a 16-8 lead.

In the fourth quarter, the Cougars would take the ball away from the Panthers as LINEMAN Jeffrey Spicer would secure the interception.

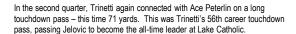
Following the interception, the Cougars would put this one away as Ronan McCrone rushed for a 15 yard touchdown. Pisano would punch in the 2 point conversion and the Cougars would go on to win this one 24-8.

# Trinetti '25 Claims Another Record

Even as the 2024 season began, Lake Catholic senior Frankie Trinetti had already established himself as one of the best quarterbacks in the school's history, but with one more season to play he could continue to write his name in both the school's and Lake County records books.

Trinetti already held most of the passing records at Lake Catholic, but there was one record that he was pursuing in his Cougar tenure - - career passing touchdowns.

On Aug. 30, Trinetti threw a touchdown pass of 58 yards to Ace Peterlin in the second quarter, recording his 55th career touchdown pass, tying Pete Jelovic for the school record.



Trinetti is the leader for 12 Lake Catholic passing records, including the career touchdown passes:

Frankie Trinetti (2022-pr) 58 career TD passes Pete Jelovic (1990-92) 55 career TD passes

Trinetti also has an outside chance at becoming Lake County's all-time leader in career passing yards. The Lake County record is currently held by Mentor alum and current Buffalo Bills quarterback, Mitchell Trubisky.

Trubisky threw for 9,126 yards in his high school career (ranking 19th all-time in the state of Ohio) for the Cardinals.

Trinetti has thrown for 5,644 yards (through 3 weeks of the 2024 season) and he needs 3,483 yards passing the remainder of the season to become the Lake County record holder in career passing yards.

# Lake Catholic Cougars Athletics Hall of Game

The Lake Catholic High School will induct the Class of '24 in to the school's Athletic Hall of Fame. The ceremony will take place on Saturday, September 14. Tickets for the ceremony are available at LakeCatholic.org/athletics/hall-of-fame.com, with several ticket tier prices and sponsorship opportunities exist for the event. Two of the seven athletics being honored competed for the Cougars football team.

## **MARK SULLIVAN '78**

The Sullivan name is synonymous with Lake Catholic football and wrestling, and Mark is a big reason why.



He was voted a First Team
All-State Class AAA Defensive player in

Then Youngstown Mooney player, and now Hall of Fame Collegiate Coach, Bob Stoops has publicly said that his biggest regret in football was losing to Lake Catholic during the 1977 season.

Even though his team went on to win the Class AA state championship, Stoops lamented how his coaches refused to double-team Mark Sullivan and how he completely dominated the game.

Later during his senior year, Mark also became an All-Ohioan in wrestling, when he placed third in the Class AAA state tournament

#### **DAN WELLY '81**

During his senior year, Dan Welly was the first three- sport captain in school history, leading the football, basketball and baseball teams.



He was a great leader, teammate and friend to everyone his teams.

Dan was an all-state linebacker during his senior season, and led the Cougars to victory over then-rival St. Edward for the first time ever.

With Lake Catholic trailing 15-6, Dan scooped up a blocked punt and scored a touchdown midway through the fourth quarter.

And then with just seven seconds left in the game, he blocked St. Ed's field goal attempt, securing the 16-15 win.

# LAKE CATHOLIC COUGARS IN OVERTIME

Since the start of the 1985 season, the Cougars have played 12 overtime games, including three (3) during the OHSAA post season. The Cougars are 4-8 in overtime since 1985 but have not played an extra session since the 2012 season.

| Year | Opponent                               | W/L | ОТ | Final Score |
|------|--|-----|----|-------------|
|      |  |     |    |             |
| 1985 | Elyria Catholic Panthers               | L   | 1  | 14-13       |
| 1987 | St. Edward Eagles                      | L   | 1  | 17-10       |
| 1987 | Padua Bruins                           | L   | 1  | 7-0         |
| 1989 | Elyria Catholic Panthers               | W   | 1  | 27-21       |
| 1990 | Youngstown Cardinal Mooney Cardinals   | L   | 2  | 22-14       |
|      | (OHSAA Regional Final)                 |     |    |             |
| 1993 | Holy Name Green Wave                   | W   | 1  | 24-23       |
| 1993 | Padua Bruins                           | L   | 1  | 17-14       |
| 1994 | Holy Name Green Wave                   | W   | 1  | 28-20       |
| 2000 | Medina Highland Hornets                | L   | 2  | 29-28       |
|      | (OHSAA Regional Quarterfinal)          |     |    |             |
| 2001 | Columbus St. Francis DeSales Stallions | W   | 1  | 27-21       |
|      | (OHSAA State Championship)             |     |    |             |
| 2008 | Padua Bruins                           | L   | 1  | 35-28       |
| 2012 | Youngstown Cardinal Mooney Cardinals   | W   | 2  | 24-21       |
|      | ,                                      |     |    |             |

# ALUMNI PLAYING AT NEXT LEVEL

Below is a list of graduates currently playing football at the NCAA Div I. II or III

Luka Zurak K / P - Western Michigan



Joe Malchesky Safety - Robert Morris



Simon Taraska LB - Norwich



Alex Pacheco DB - Ashland



Damen Kelly DB - Lake Erie



TJ Gibbons Safety - Baldwin Wallace



Josh Styles DB - John Carroll





# Lake Catholic Cougars vs Opponents, All-Time (since 1972)

| School                              | w  | L  | Т | PERC  | School                                | w  | L  | т | PERC  |
|-------------------------------------|----|----|---|-------|---------------------------------------|----|----|---|-------|
| Akron Buchtel                       | 2  | 0  | 0 | 1.000 | Lima Bath                             | 1  | 0  | 0 | 1.000 |
| Akron East                          | 0  | 1  | 0 | 0.000 | Lorain Catholic                       | 4  | 1  | 0 | 0.800 |
| Akron Garfield                      | 0  | 1  | 0 | 0.000 | Madison                               | 6  | 1  | 0 | 0.857 |
| Akron Archbishop Hoban              | 9  | 9  | 0 | 0.500 | Maple Heights                         | 0  | 2  | 0 | 0.000 |
| Akron St. Vincent - St. Mary        | 2  | 7  | 1 | 0.250 | Massillon Washington                  | 0  | 1  | 0 | 0.000 |
| Ashland                             | 2  | 0  | 0 | 1.000 | Medina Highland                       | 0  | 1  | 0 | 0.000 |
| Ashtabula Edgewood                  | 1  | 1  | 0 | 0.500 | Mentor                                | 4  | 1  | 0 | 0.800 |
| Ashtabula Harbor                    | 1  | 0  | 0 | 1.000 | Mogadore Field                        | 1  | 0  | 0 | 1.000 |
| Aurora                              | 0  | 1  | 0 | 0.000 | Newark Licking Valley                 | 0  | 1  | 0 | 0.000 |
| Avon                                | 1  | 0  | 0 | 1.000 | Niles McKinley                        | 1  | 0  | 0 | 1.000 |
| Bellevue                            | 1  | 0  | 0 | 1.000 | Norwalk                               | 1  | 0  | 0 | 1.000 |
| Benedictine                         | 18 | 11 | 0 | 0.621 | Notre Dame - Cathedral Latin          | 27 | 9  | 0 | 0.750 |
| Berea-Midpark                       | 2  | 1  | 0 | 0.667 | as NDCL High School (1994-pres)       | 25 | 9  | 0 | 0.735 |
| as Berea High School (1992)         | 1  | 0  | 0 | 1.000 | as Cathedral Latin HS (1977, 1978)    | 2  | 0  | 0 | 1.000 |
| as Midpark High School (2000, 2001) | 1  | 1  | 0 | 0.500 | Olmsted Falls                         | 0  | 1  | 0 | 0.000 |
| Bloom Carroll                       | 1  | 0  | 0 | 1.000 | Orchard Lake (MI) St. Mary            | 0  | 1  | 0 | 0.000 |
| Brunswick                           | 0  | 1  | 0 | 0.000 | Padua                                 | 31 | 13 | 0 | 0.705 |
| Buffalo (NY) St. Francis            | 0  | 1  | 0 | 0.000 | Painesville Harvey                    | 4  | 0  | 0 | 1.000 |
| Canal Fulton Northwest              | 1  | 0  | 0 | 1.000 | Painesville Riverside                 | 2  | 1  | 0 | 0.667 |
| Canfield                            | 1  | 0  | 0 | 1.000 | Parma Byzantine Catholic              | 2  | 1  | 0 | 0.667 |
| Canton Central Catholic             | 1  | 3  | 0 | 0.250 | Poland Seminary                       | 1  | 0  | 0 | 1.000 |
| Canton South                        | 1  | 0  | 0 | 1.000 | Ravenna                               | 3  | 0  | 0 | 1.000 |
| Cincinnati Academy of Physical Ed   | 1  | 0  | 0 | 1.000 | Rocky River                           | 2  | 0  | 0 | 1.000 |
| Cleveland Central Catholic          | 27 | 1  | 0 | 0.964 | St. Catharines (Ont) Royal Collegiate | 1  | 0  | 0 | 1.000 |
| Cleveland Collinwood                | 3  | 0  | 0 | 1.000 | St. Edward                            | 9  | 10 | 0 | 0.474 |
| Cleveland Glenville                 | 0  | 1  | 0 | 0.000 | St. Ignatius                          | 7  | 9  | 0 | 0.438 |
| Cleveland Heights                   | 4  | 5  | 0 | 0.444 | St. Peter Chanel                      | 23 | 4  | 0 | 0.852 |
| Cleveland West Tech                 | 1  | 0  | 0 | 1.000 | Stow                                  | 1  | 2  | 0 | 0.333 |
| Columbus St. Charles                | 1  | 1  | 0 | 0.500 | Strongsville                          | 2  | 2  | 0 | 0.500 |
| Columbus St. Francis DeSales        | 1  | 0  | 0 | 1.000 | Struthers                             | 0  | 1  | 0 | 0.000 |
| Cortland Lakeview                   | 2  | 0  | 0 | 1.000 | Toledo Central Catholic               | 1  | 1  | 0 | 0.500 |
| Cuyahoga Valley Christian Academy   | 2  | 0  | 0 | 1.000 | Toledo St. John's Jesuit              | 0  | 1  | 0 | 0.000 |
| Dover                               | 0  | 2  | 0 | 0.000 | Trinity                               | 16 | 3  | 0 | 0.842 |
| Dublin Coffman                      | 0  | 2  | 0 | 0.000 | Twinsburg                             | 0  | 1  | 0 | 0.000 |
| Eastlake North                      | 4  | 0  | 0 | 1.000 | University School                     | 1  | 0  | 0 | 1.000 |
| Elyria Catholic                     | 17 | 5  | 0 | 0.773 | Van Wert                              | 0  | 1  | 0 | 0.000 |
| Erie (PA) Senior High               | 3  | 0  | 0 | 1.000 | Villa Angela - St. Joseph             | 15 | 12 | 3 | 0.550 |
| Erie (PA) Academy                   | 1  | 0  | 0 | 1.000 | as St. Joseph HS (1974-89)            | 6  | 10 | 3 | 0.395 |
| Erie (PA) Cathedral Prep            | 0  | 2  | 0 | 0.000 | as VASJ (1990 - present)              | 9  | 2  | 0 | 0.818 |
| Erie (PA) McDowell                  | 4  | 1  | 0 | 0.800 | Walsh Jesuit                          | 18 | 17 | 0 | 0.514 |
| Euclid                              | 8  | 5  | 0 | 0.615 | Warren Howland                        | 1  | 0  | 0 | 1.000 |
| Geneva                              | 1  | 1  | 0 | 0.500 | Warren Western Reserve                | 1  | 1  | 0 | 0.500 |
| Gilmour Academy                     | 0  | 0  | 1 | 0.500 | West Geauga                           | 2  | 0  | 0 | 1.000 |
| Girard                              | 1  | 0  | 0 | 1.000 | Westerville                           | 1  | 0  | 0 | 1.000 |
| Holy Name                           | 30 | 5  | 0 | 0.857 | Wickliffe                             | 7  | 4  | 1 | 0.625 |
| Hubbard                             | 2  | 0  | 0 | 1.000 | Willoughby South                      | 1  | 0  | 0 | 1.000 |
| Ironton                             | 1  | 0  | 0 | 1.000 | Youngstown Cardinal Mooney            | 6  | 15 | 0 | 0.286 |
| Kenston                             | 3  | 2  | 0 | 0.600 | Youngstown Liberty                    | 0  | 1  | 0 | 0.000 |
| Kirtland                            | 0  | 1  | 0 | 0.000 | Youngstown Ursuline                   | 10 | 6  | 0 | 0.625 |



# Cougars by the Numbers - 2024

| CATEGORY   | REC.       |
|--|------------|
| Overall Record   | 3-0        |
| DHSAA Playoffs   | 0-0        |
| Playing at Jerome T Osborne Sr Stadium                               | 1-0        |
| Playing on the road  | 2-0        |
| Playing at a neutral site  | 0-0        |
| Playing on field turf / Astroturf                                    | 3-0        |
| Playing on natural grass   | 0-0        |
| Wearing the Green Jerseys  | 0-0        |
| Wearing the White Jerseys  | 2-0        |
| Wearing the alternate Gray Jerseys                                   | 1-0        |
| Scoring First  | 3-0        |
| Opponent Scores First  | 0-0        |
| Leading after 1st quarter  | 2-0        |
| Frailing after 1st quarter   | 0-0<br>1-0 |
| Fied after 1st quarter<br>Leading at Halftime                        | 3-0        |
| Leading at Hailtime<br>Frailing at Halftime                          | 0-0        |
| Fied at Halftime   | 0-0        |
| Leading After 3rd Quarter  | 3-0        |
| Frailing After 3rd Quarter   | 0-0        |
| Fied after 3rd Quarter   | 0-0        |
| n Overtime Games   | 0-0        |
| Scoring 19 or less points  | 1-0        |
| Scoring 20-29 Points   | 0-0        |
| Scoring 30-39 Points   | 2-0        |
| Scoring 40+ Points   | 0-0        |
| Totaling less than 300 yard in total offense                         | 2-0        |
| 300-399 yards in total offense                                       | 1-0        |
| 400-plus yards in total offense                                      | 0-0        |
| Holding Opponents To Single Digits Points                            | 2-0        |
| Having a QB Throw For 300+ Yards                                     | 0-0<br>1-0 |
| Having a QB Throw For 200-299 Yards                                  | 1-0        |
| Having a QB Complete 65% of His Passes Having a 100 Yard Rusher      | 0-0        |
| Having a 100 fard Rushel Having a RB Carry the Ball 20 Times or More | 0-0        |
| Having a RB Carry the Ball 20 Times or More                          | 0-0        |
| Having a WR Catch 10+ Passes   | 0-0        |
| Having a WR Record 100+ Yards  | 1-0        |
| Holding an Opponent Under 100 Yards Rushing                          | 1-0        |
| Holding an Opponent Under 100 Yards Passing                          | 2-0        |
| Holding an Opponent 100-200 Yards Passing                            | 1-0        |
| Recording Three or More Sacks in a Game                              | 2-0        |
| ntercepting an Opposing Quarterback                                  | 2-0        |
| Leading In Time of Possession  | 3-0        |
| Trailing In Time of Possession                                       | 0-0        |
| Winning the Turnover Battle  | 2-0        |
| Losing the Turnover Battle   | 0-0        |
| Having an Equal Amount of Turnovers                                  | 1-0        |
| Gaining More Yards Than Opponent                                     | 3-0        |

# **CURRENT STREAK**

# Won 3

# Lake Catholic All-Time Playoff Games and Records

|          |                     |           |      |       |          |                       |           | _      | .,                    |
|----------|---------------------|-----------|------|-------|----------|-----------------------|-----------|--------|-----------------------|
| Date     | Opponent            | Rnd<br>RF | W    | 16-7  | 11/6/04  | Opponent              | Rnd<br>RQ |        | <b>esult</b><br>42-14 |
| 1982     | Cleve Cent Catholic |           |      |       |          | Hubbard               |           | W      |                       |
| 1982     | Y'twn Card. Mooney  | SS        | L    | 7-10  | 11/13/04 | Walsh Jesuit          | RS        | L      | 28-31                 |
| 1983     | St. Joseph          | RF        | W    | 14-6  | 11/4/05  | Benedictine           | RQ        | W      | 21-17                 |
| 1983     | Akron Garfield      | SS        | L    | 10-14 | 11/11/05 | Youngstown Liberty    | RS        | L      | 14-17                 |
| 1990     | Wickliffe           | RS        | W    | 27-6  | 11/4/06  | Rocky River           | RQ        | W      | 24-0                  |
| 1990     | Y'twn Card. Mooney  | RF I      | L-OT | 14-22 | 11/11/06 | Hubbard               | RS        | W      | 31-12                 |
|          |                     |           |      |       | 11/18/06 | Aurora                | RF        | L      | 23-24                 |
| 1991     | Ashtabula Harbor    | RS        | W    | 30-7  |          |                       |           |        |                       |
| 1991     | Girard              | RF        | W    | 33-0  | 11/2/07  | Ravenna               | RQ        | W      | 45-30                 |
| 1991     | Akron SVSM          | SS        | W    | 35-14 | 11/9/07  | Rocky River           | RS        | W      | 45-31                 |
| 1991     | Cin Academy P.E.    | SF        | W    | 45-20 | 11/16/07 | Cortland Lakeview     | RF        | W      | 45-32                 |
|          |                     |           |      |       | 11/23/07 | N'wark Licking Valley | SS        | L      | 45-33                 |
| 1992     | Y'town Card Mooney  | RS        | W    | 41-24 |          |                       |           |        |                       |
| 1992     | Y'town Ursuline     | RF        | W    | 24-31 | 11/6/09  | Ravenna               | RQ        | W      | 34-16                 |
| 1992     | Lima Bath           | SS        | W    | 42-13 | 11/13/09 | Canfield              | RS        | W      | 31-24                 |
| 1992     | Ironton             | SF        | W    | 31-7  | 11/20/09 | Ashland               | RF        | W      | 45-42                 |
|          |                     |           |      |       | 11/27/09 | Maple Heights         | SS        | L      | 17-21                 |
| 1994     | Twinsburg           | RS        | L    | 21-24 |          |                       |           |        |                       |
|          |                     |           |      |       | 11/5/10  | Kenston               | RQ        | W      | 42-0                  |
| 1996     | Cortland Lakeview   | RS        | W    | 35-6  | 11/12/10 | Warren Howland        | RS        | W      | 24-7                  |
| 1996     | Benedictine         | RF        | L    | 10-24 | 11/19/10 | Ashland               | RF        | W      | 35-28                 |
|          |                     |           |      |       | 11/26/10 | Maple Heights         | SS        | L      | 17-27                 |
| 1997     | Kenston             | RS        | W    | 28-6  |          |                       |           |        |                       |
| 1997     | Walsh Jesuit        | RF        | L    | 11-27 | 11/4/11  | Benedictine           | RQ        | W      | 47-21                 |
|          |                     |           |      |       | 11/11/11 | Akron SVSM            | RS        | L      | 14-31                 |
| 1999     | Olmsted Falls       | RQ        | L    | 7-42  |          |                       |           |        |                       |
|          |                     |           |      |       | 10/17/20 | Orange r              | o contes  | st - C | ovid 19               |
| 2000     | Medina Highland     | RF I      | L-OT | 28-29 | 10/17/20 | Canton South          | 1-Rd      | W      | 41-0                  |
|          |                     |           |      |       | 10/24/20 | CVCA                  | RQ        | W      | 35-21                 |
| 11/2/01  | Benedictine         | RQ        | W    | 35-17 | 10/31/20 | Cnl Fulton N'west     | RS        | W      | 7-0                   |
| 11/9/01  | Akron Hoban         | RS        | W    | 22-16 | 11/7/20  | Y'town Ursuline       | RF        | W      | 35-7                  |
| 11/16/01 | Poland Seminary     | RF        | W    | 21-0  | 11/14/20 | Bloom-Carroll         | SS        | W      | 17-10                 |
| 11/23/01 | Bellevue            | SS        | W    | 30-6  | 11/22/20 | Van Wert              | SF        | L      | 28-31                 |
| 11/30/01 | C'bus St Francis    | SF        | W    | 27-21 |          |                       |           |        |                       |
|          |                     |           |      |       | 10/27/23 | Mogadore Field        | 1-Rd      | W      | 45-56                 |
| 10/31/03 | Akron Hoban         | RQ        | W    | 38-27 | 11/3/23  | Niles McKinley        | RQ        | W      | 45-57                 |
| 11/7/03  | West Geauga         | RS        | W    | 21-0  | 11/10/23 | Struthers             | RS        | L      | 25-28                 |
| 11/14/03 | Benedictine         | RF        | L    | 20-33 |          |                       |           |        |                       |

#### 41-18 **OVERALL OHSAA PLAYOFF RECORD**

3 State Championships: 1991, 1992, and 2001

State Runner Up: 2020

9 Regional Championships: 1982, 1983, 1991, 1992, 2001, 2007,

2009, 2010, and 2020

1st Round (1-Rd) 2-0 11-2 Regional Quarter-Finals (RQ) Regional Semi-Finals (RS) 12-5 Regional Finals (RF) 9-5

State Semi-Finals (SS) 4-5 State Finals (SF) 3-1





## **KICKOFF MASS**

Football team, Cheer team, and Marching Band



**2024 Football Game Notes** 

# **SENIOR MEMBERS**

Football team and Cheer team



# **FOOTBALL TEAM**

Varsity & Junior Varsity



# 2024 Lake Catholic Cougars Varsity Roster

|    | Name               | Position(s) | Ht    | Wt  | Yr | Class |
|----|--------------------|-------------|-------|-----|----|-------|
| 1  | NICK BIONDOLILLO   | RB - DB     | 5'8"  | 150 | JR | 2026  |
| 2  | CHARLIE SPIES      | QB          | 5'10" | 175 | SO | 2027  |
| 3  | GEORGE CSEPEGI     | RB - DB     | 5'10" | 185 | SR | 2025  |
| 4  | ETHAN PRESEREN     | RB - DB     | 5'9"  | 145 | SO | 2027  |
| 5  | ACE PETERLIN       | WR - DB     | 5'11" | 165 | SR | 2025  |
| 6  | JIMMY GIBBONS      | TE - LB     | 6'1"  | 205 | SR | 2025  |
| 7  | DJ SEARS           | TE - DE     | 6'1"  | 235 | SR | 2025  |
| 8  | JAYSON CUMMINGS    | DE          | 6'2"  | 230 | SR | 2025  |
| 9  | CROSS NIMMO        | TE - DE     | 6'5"  | 230 | SR | 2025  |
| 10 | JOEY NAGY          | WR - DB     | 6'0"  | 175 | SO | 2027  |
| 11 | BRADY MORAN        | TE - LB     | 6'1"  | 180 | SO | 2027  |
| 12 | FRANKIE TRINETTI   | QB - DB     | 6'3"  | 185 | SR | 2025  |
| 13 | URIEL PROVITT      | WR - DB     | 5'10" | 140 | SO | 2027  |
| 14 | PETE MALCHESKY     | WR - DB     | 5'8"  | 140 | JR | 2026  |
| 15 | PATRICK RADIGAN    | WR - DB     | 6'0"  | 185 | SR | 2025  |
| 16 | CARTER MATEJKA     | WR - DB     | 6'0"  | 155 | SO | 2027  |
| 17 | MAX PISANO         | QB - LB     | 6'0"  | 170 | FR | 2028  |
| 18 | KODA GENOVESE      | QB - LB     | 5'11" | 165 | JR | 2026  |
| 19 | BEN MITCHELL       | QB - LB     | 6'0"  | 170 | FR | 2028  |
| 20 | TYLER HRIBAR       | WR - DB     | 5'9"  | 165 | JR | 2026  |
| 21 | TRISTAN NEGRELLI   | WR - DB     | 5'9"  | 155 | JR | 2026  |
| 22 | CADEN BOYES        | RB - DB     | 5'9"  | 170 | SR | 2025  |
| 23 | DANIEL CINTRON JR. | WR - DB     | 5'10" | 165 | JR | 2026  |
| 24 | MICHAEL VALENTINO  | RB - LB     | 5'9"  | 165 | JR | 2026  |
| 26 | DAVEY RICKETTS     | WR - LB     | 5'9"  | 165 | SO | 2027  |
| 27 | PETE DICELLO       | WR - LB     | 5'9"  | 175 | SO | 2027  |
| 29 | DYLAN KNAPP        | WR - DB     | 5'8"  | 145 | SO | 2027  |
| 33 | MARTY LONCAR       | LB          | 6'0"  | 200 | JR | 2026  |
| 34 | DANNY ZMOROWSKI    | RB - DL     | 6'1"  | 215 | SO | 2027  |
| 40 | JAYSON CUMMINGS    | DE          | 6'2"  | 220 | SR | 2025  |
| 44 | NICKY SMELTZER     | LB          | 5'10" | 180 | SR | 2025  |
| 45 | GAVYN FREDRIKS     | K           | 5'10" | 145 | SO | 2027  |
| 50 | LUKE JOY           | OL - LB     | 6'0"  | 205 | SR | 2025  |
| 51 | ZACH POVEJSIL      | OL - DL     | 5'11" | 215 | JR | 2026  |
| 52 | RAY TROHA          | OL - DL     | 5'9"  | 220 | SR | 2025  |
| 54 | MAX BARNES         | C - DE      | 6'1"  | 205 | SR | 2025  |
| 55 | JACK GOGALA        | OL - DE     | 5'10" | 195 | SR | 2025  |
| 56 | ALBERT SLUGA       | OL - DL     | 5'11" | 195 | SO | 2027  |
| 57 | NICK TALLION       | OL - DL     | 6'1"  | 185 | JR | 2026  |
| 58 | CONNOR BRUGH       | OL - DL     | 5'10" | 235 | SO | 2027  |
| 59 | DEVEN SMITH        | OL - DL     | 6'2"  | 245 | JR | 2026  |
| 64 | DAVID IANNINI      | OL - DL     | 6'2"  | 280 | JR | 2026  |
| 65 | CARTER JACOBS      | OL - DL     | 5'10" | 205 | JR | 2026  |
| 67 | BRYAN MORTON       | OL - DL     | 5'11" | 215 | JR | 2026  |
| 71 | NATHAN ZAPPITELLI  | OL - DL     | 6'4"  | 275 | JR | 2026  |
|    | MATTHEW FLORENCE   | OL - DL     | 5'10" | 230 | JR | 2026  |
| 75 | ALFRED ANTONELLI   | OL - DL     | 6'2"  | 270 | SO | 2027  |
| 77 | CRUZ NIMMO         | OL - DL     | 6'3"  | 265 | JR | 2026  |
| 80 | HARLEY FORKINS     | K           | 5'10" | 160 | SR | 2025  |
| 81 | MICHAEL BARNES     | TE - DE     | 6'2"  | 185 | SO | 2027  |
| 82 | ROBERT ALLISON     | WR - DE     | 6'2"  | 170 | SO | 2027  |
| 83 | QUINN STAYER       | TE - LB     | 6'1"  | 190 | JR | 2026  |
| 85 | MALACHI CUNNINGHAM | TE - DE     | 6'0"  | 180 | SO | 2020  |

# **Cougars Projected Starters & Reserves**

| FENS | SE: (S | pread)            | Marty Gibbo | ns '11 | (00 |
|------|--------|-------------------|-------------|--------|-----|
| QB   | 12     | FRANKIE TRINETTI  | 6'3"        | 185    | SR. |
|      | 2      | Charlie Spies     | 5'10"       | 175    | SO. |
| RB   | 22     | CADEN BOYES       | 5'9"        | 170    | SR. |
|      | 24     | Michael Valentino | 5'9"        | 165    | JR. |
| WR   | 5      | ACE PETERLIN      | 5'11"       | 165    | SR. |
|      | 14     | Pete Malchesky    | 5'8"        | 140    | JR. |
| WR   | 15     | PATRICK RADIGAN   | 6'0"        | 185    | SR. |
|      | 20     | Tyler Hribar      | 5'9"        | 165    | JR. |
| TE   | 9      | CROSS NIMMO       | 6'5"        | 230    | SR. |
|      | 6      | Jimmy Gibbons     | 6'1"        | 205    | SR. |
| TE   | 7      | DJ SEARS          | 6'1"        | 235    | SR. |
|      | 83     | Quinn Stayer      | 6'1"        | 190    | JR. |
| LT   | 71     | NATHAN ZAPPITELLI | 6'4"        | 275    | JR. |
|      | 50     | Luke Joy          | 6'0"        | 205    | SR. |
| LG   | 77     | CRUZ NIMMO        | 6'3"        | 265    | JR. |
|      | 67     | Bryan Morton      | 5'11"       | 215    | JR. |
| С    | 54     | MAX BARNES        | 6'1"        | 205    | SR. |
|      | 75     | Alfred Antonelli  | 6'2"        | 270    | SO. |
| RG   | 58     | CONNOR BRUGH      | 5'10"       | 235    | SO. |
|      | 67     | Bryan Morton      | 5'11"       | 215    | JR. |
| RT   | 64     | DAVID IANNINI     | 6'2"        | 280    | JR. |
|      | 57     | Nick Tallion      | 6'1"        | 185    | JR. |

| DE | FENSI | E: (4-3 | Base)            | Marty | Lonc  | ar '92 | (DC) |
|----|-------|---------|------------------|-------|-------|--------|------|
|    | DE    | 7       | DJ SEARS         |       | 6'1"  | 235    | SR.  |
|    |       | 55      | Jack Gogala      |       | 5'10" | 195    | SR.  |
|    | DT    | 64      | DAVID IANNINI    |       | 6'2"  | 280    | JR.  |
|    |       | 52      | Ray Troha        |       | 5'9"  | 220    | SR.  |
|    | NT    | 34      | DANNY ZMOROWSKI  |       | 6'1"  | 215    | SO   |
|    |       | 51      | Zach Povejsil    |       | 5'11" | 215    | JR.  |
|    | DE    | 40      | JAYSON CUMMINGS  |       | 6'2"  | 220    | SR   |
|    |       | 9       | Cross Nimmo      |       | 6'5"  | 230    | SR   |
|    | LB    | 33      | MARTY LONCAR     |       | 6'0"  | 200    | JR   |
|    |       | 44      | Nicky Smeltzer   |       | 5'10" | 180    | SR   |
|    | LB    | 50      | LUKE JOY         |       | 6'0"  | 205    | SR   |
|    |       | 44      | Nicky Smeltzer   |       | 5'10" | 180    | SR   |
|    | LB    | 6       | JIMMY GIBBONS    |       | 6'1"  | 205    | SR   |
|    |       | 11      | Brady Moran      |       | 6'1   | 180    | SO   |
|    | СВ    | 5       | ACE PETERLIN     |       | 5'11" | 165    | SR   |
|    |       | 3       | George Csepegi   |       | 5'10" | 185    | SR   |
|    | SS    | 1       | NICK BIONDOLILLO |       | 5'8"  | 150    | JR   |
|    |       | 20      | Tyler Hribar     |       | 5'9"  | 165    | JR   |
|    | FS    | 14      | PETE MALCHESKY   |       | 5'8"  | 140    | JR   |
|    |       | 22      | Caden Boyes      |       | 5'9"  | 170    | SR   |
|    | СВ    | 15      | PATRICK RADIGAN  |       | 6'0"  | 185    | SR   |
|    |       | 21      | Tristan Negrelli |       | 5'9"  | 155    | JR   |
|    |       |         |                  |       |       |        |      |

| SPECIAL | . TEA | MS              | Brian Leroy (STC |     |    |  |  |  |  |
|---------|-------|-----------------|------------------|-----|----|--|--|--|--|
| PK      | 80    | HARLEY FORKINS  | 5'10"            | 160 | SR |  |  |  |  |
| HD      | 5     | ACE PETERLIN    | 5'11"            | 165 | SR |  |  |  |  |
| Snap    | 65    | CARTER JACOBS   | 5'10"            | 205 | JR |  |  |  |  |
| P       | 15    | PATRICK RADIGAN | 6'0"             | 185 | SR |  |  |  |  |
| Snap    | 20    | TYLER HRIBAR    | 5'9"             | 165 | JR |  |  |  |  |



# **2024 South Rebels Roster**

| No. Name                  | Pos Ht  | Wt Yr | No. Name                 | Pos Ht | Wt | Yı |
|---------------------------|---------|-------|--------------------------|--------|----|----|
| Cane Balash               | RB-LB   | So.   | 47 Joseph Pitts          | QB-LB  |    | Fr |
| 1 Mason Matriano          | WR-DB   | Sr.   | 48 Jeff Morganti         |        |    |    |
| 2 Landon Brown            | WR-DB   | Sr.   | 49 Rakeem Drew           | WR-DB  |    | Jr |
| 4 Scotty Balash           | TE-LB   | So.   | <b>51</b> Brayden Kinney | OL-DL  |    | Jr |
| <b>5</b> Gabe Frato       | WR-LB   | Sr.   | <b>52</b> Ti'lan Hampton |        |    | Sı |
| 6 Dahmari Morgan          | WR-DE   | So.   | <b>53</b> Tyler Sowa     | OL-DL  |    | Fr |
| 7 Brady Namestnik         | WR-DB   | Sr.   | <b>55</b> Caleb Bryant   | OL-DL  |    | Sı |
| 8 Christian Santone       | WR-DB   | So.   | 56 Luca Berardinelli     |        |    | Fı |
| <b>9</b> Jayden Hardy     | RB-DE   | Jr.   | <b>57</b> Logan Baker    | OL-DL  |    | Jr |
| <b>10</b> Alex Patrizi    | WR-DB   | Jr.   | 58 AJ Gammiere           | OL-DL  |    | Jr |
| 11 Drew Vilk              | WR-DB   | Sr.   | 59 Marcus Robinson       | OL-DL  |    | Sc |
| 12 Lucas Lazar            | WR-LB   | So.   | 60 Lamar Heath           | OL-DL  |    | Fr |
| 14 Ethan Christopher      | WR-DB   | So.   | <b>61</b> Tommy Rini     | OL-DL  |    | Fr |
| <b>15</b> Liam Coyne      | QB      | Jr.   | <b>62</b> Tyler Gillette | OL-DL  |    | Jr |
| 16 Luke Jensen            | QB-DB   | So.   | 65 Logan Hammond         | OL-DL  |    | Jr |
| 17 Jack McGuinness        | WR-LB   | Jr.   | 66 Luke Tekavec          | OL-DL  |    | F  |
| 18 Nick Keidel            | WR-DB   | So.   | <b>68</b> Sean Stepic    | OL-DL  |    | J  |
| <b>19</b> Caiden Wascak   | WR-DB   | Jr.   | 72 Raheem Jones          | OL-DL  |    | J  |
| <b>20</b> Johnny Ilacqua  | RB-DB   | Jr.   | <b>73</b> Mason Willis   | OL-DL  |    | Jı |
| 21 Cash McClendon         | RB-LB   | So.   | <b>74</b> Ryan Ketchum   | OL-DL  |    | S  |
| <b>22</b> Marquez Lashley | WR-DB   | Jr.   | <b>75</b> Brody Smith    | OL-DL  |    | Jı |
| <b>24</b> Mason Gumto     | WR-LB-K | So.   | 77 Adam Al Mared         | OL-DL  |    | So |
| <b>25</b> Ryan Elliot     | WR-DB   | So.   | <b>78</b> Michael Manzi  | OL-DL  |    | So |
| <b>28</b> Trenton Chmura  | WR-DB   | So.   | <b>79</b> Aiden Ernst    | OL-DL  |    | So |
| <b>30</b> Edward Nemeth   | WR-LB   | Fr.   | <b>80</b> Kelvon Tate    | WR-DB  |    | Jı |
| 31 Cole McClendon         | RB-LB   | Fr.   | 81 Calob Dea             | WR-DB  |    | F  |
| 33 Anthony Mock           | WR-DB   | Fr.   | 82 Will Wagner           | WR-DB  |    | S  |
| <b>34</b> Maria Osagie    | K       | Sr.   | 83 Josh Jensen           | WR-DB  |    | F  |
| <b>35</b> Jalil Dix       | RB-LB   | Fr.   | <b>84</b> Oumar Sy       | WR-DB  |    | Ji |
| <b>36</b> Maurice Brown   | RB-DB   | Fr.   | 85 Marcellus Love        | WR-DB  |    | Jı |
| <b>39</b> Isaac Pate      |         | Jr.   | 87 Ben Cox               | WR-DB  |    | S  |
| <b>40</b> Aaron Ramirez   | WR-DB   | Jr.   | <b>88</b> Eli Daher      | WR-DB  |    | S  |
| <b>41</b> Tyler Wilkins   | DL      | Fr.   | 89 Mason Sanderson       | WR-DB  |    | S  |
| 42 James Wells            | TE-LB   | Fr.   | <b>92</b> Thomas Jones   | WR-DE  |    | F  |
| 44 Collin Hollingsworth   | WR-DB   | Fr.   | <b>95</b> Lucas Perillo  | WR-DB  |    | J  |
| <b>45</b> Nate Keptner    | QB-DB   | Fr.   | <b>96</b> Michael Murton | OL-DL  |    | S  |
| 46 Rowen Askew            |         | Fr.   |                          |        |    |    |

# Lake Catholic Cougars Individual and Team Statistics (through week 3)

|                           | LCHS         | OPP         |
|---------------------------|--------------|-------------|
| Total yds                 | 839          | 598         |
| Passing yards             | 519          | 321         |
| Passing yards per game    | 173.00       | 107.00      |
| Pass completions/attempts | 36 / 59      | 28 / 59     |
| Pass completion %         | 61.02 %      | 47.46 %     |
| Passing TDs               | 5            | 1           |
| Rushing yards             | 320          | 277         |
| Rushing yards per game    | 106.67       | 92.33       |
| Rush plays/average        | 67 / 4.78    | 94 / 2.95   |
| Rushing TDs               | 6            |             |
| 3rd Down Conversions      | (51.61 %) 16 | (25.81 %) 8 |
| 4th Down Conversions      | (66.67 %) 2  | (36.36 %) 4 |
| First Downs               | 36           | 38          |
| Turnovers                 | 1            | 8           |
| Sacks                     | 16           | 1           |



**PASSING** #12 F. Trinetti 519 yds, 36 for 57 (63.16 %), 5 TDs, 1 INTs



RUSHING #6 J. Gibbons 161 yds, 24 carries, 3 TDs, 0 Fum



RECEIVING #5 A. Peterlin 267 yds, 14 catches, 3 TDs, 0 Fum



**DEFENSE** #33 M. Loncar 35 total tackles, 2 sacks

# **Passing Stats**

| #      | NAME        | GAMES | CMP | ATT | CMP %   | YDS      | YDS/ATT | YDS/GAME | LNG | TD | INT | SACKED | RAT |
|--------|-------------|-------|-----|-----|---------|----------|---------|----------|-----|----|-----|--------|-----|
| 12     | F. Trinetti | 3     | 36  | 57  | 63.16 % | 519      | 9.11    | 173.00   | 71  | 5  | 1   | 0.70   | 114 |
| 2      | C. Spies    | 1     | -   | 2   | 0.00 %  | <u> </u> | 0.00    | 0.00     | -   | :2 |     | 1      | 39  |
| Total: |             |       | 36  | 59  | 61.02 % | 519      | 8.80    | 173.00   |     | 5  | 1   | 1      | 110 |

# **Rushing Stats**

| #      | NAME         | GAMES | CARRIES | YDS | YDS/CARRY | YDS/GAME | LNG | TD   | FUM |
|--------|--------------|-------|---------|-----|-----------|----------|-----|------|-----|
| 6      | J. Gibbons   | 3     | 24      | 161 | 6.71      | 53.67    | 64  | 3    | -   |
| 22     | C. Boyes     | 3     | 16      | 46  | 2.88      | 15.33    | 10  | 9    |     |
| 3      | G. Csepegi   | 2     | 7       | 30  | 4.29      | 15.00    | 16  | 1    |     |
| 24     | M. Valentino | 3     | 10      | 24  | 2.40      | 8.00     | 8   | 82   |     |
| 5      | A. Peterlin  | 3     | 4       | 22  | 5.50      | 7.33     | 10  |      |     |
| 12     | F. Trinetti  | 3     | 2       | 17  | 8.50      | 5.67     | 12  | 2    | 25  |
| 20     | T. Hribar    | 2     | 2       | 13  | 6.50      | 6.50     | 10  | - 27 |     |
| 7      | D. Sears     | 3     | 2       | 7   | 3.50      | 2.33     | 4   | 2    | -   |
| Total: |              |       | 67      | 320 | 4.78      | 106.67   |     | 6    | -   |

# Lake Catholic Cougars Individual and Team Statistics (through week 3)

|        |                | CHUEC | 0.50 | Voc | VDC/DCC | VDC/CAME |     |          | -   |
|--------|----------------|-------|------|-----|---------|----------|-----|----------|-----|
|        | # NAME         | GAMES | REC  | YDS | YDS/REC | YDS/GAME | LNG | TD       | FUM |
| 2      | 2 C. Boyes     | 3     | 4    | 51  | 12.75   | 17.00    | 30  | 1        | -   |
| 1      | 5 P. Radigan   | 3     | 5    | 51  | 10.20   | 17.00    | 30  | *1       |     |
|        | 6 J. Gibbons   | 3     | 2    | 14  | 7.00    | 4.67     | 13  | 70       | 2   |
| 2      | 4 M. Valentino | 3     | 1    | 11  | 11.00   | 3.67     | 11  | <u>=</u> | ž   |
| Total: |                |       | 36   | 519 | 14.42   | 173.00   |     | 5        | *   |

# **Defensive Stats**

| #     | NAME           | GAMES | TACKLE | SOLO | ASSIST | SACK | TFL | SAFETY | INT | INT RET YDS | FF  | FUM REC | FUM RET YDS | DEF TD |
|-------|----------------|-------|--------|------|--------|------|-----|--------|-----|-------------|-----|---------|-------------|--------|
| 33    | M. Loncar      | 3     | 35     | 8    | 27     | 2    | 3   |        | 150 |             | 70  |         | 155         |        |
| 14    | P. Malchesky   | 3     | 31     | 7    | 24     | -    | -   | - 8    | 3   |             |     |         | •           | -      |
| 50    | L. Joy         | 3     | 30     | 3    | 27     | /2   | 3   | 92     | 1   | 34          | 29  | 1931    | -           |        |
| 6     | J. Gibbons     | 3     | 22     | 10   | 12     |      | 5   | 14     | 1   | <u></u> €   | 20  |         | (*)         | -      |
| 8     | J. Cummings    | 3     | 14     | 5    | 9      | 3    | 1   |        | (5) |             | *** | 100     | 121         | -      |
| 22    | C. Boyes       | 3     | 13     | 3    | 10     | -    | 1   | - 8    | 8   |             | -   |         | •           | -      |
| 55    | J. Gogala      | 3     | 11     | 2    | 9      | 1    | 1   | 14     | 2   | 9           | 29  | 123     | 44          |        |
| 5     | A. Peterlin    | 3     | 11     | 7    | 4      | - 19 | 100 |        | 2   | g-          | 20  | -       | (*)         | -      |
| 34    | D. Zmorowski   | 3     | 10     | 1    | 9      | 27   | 1   |        | 150 |             | 70  | 199     |             | -      |
| 15    | P. Radigan     | 3     | 9      | 3    | 6      |      | 2   | - 1    | 2   | 15          |     |         |             | 1      |
| 64    | D. Iannini     | 3     | 9      | 3    | 6      | 2    | 20  | 12     | 20  | 14          | ្ន  | -       | -           | -      |
| 26    | D. Ricketts    | 3     | 8      | 2    | 6      | 59   | 1   | :34    | **  | ÷           | 200 | 1       | 5%)         |        |
| 7     | D. Sears       | 3     | 7      | 3    | 4      | 2    | 75  |        | (5) | 8           | -   | 121     | -           | -      |
| 44    | N. Smeltzer    | 2     | 6      | 1    | 5      |      | -   | - 1    | 3   |             | 2   |         | •           | 2      |
| 74    | N. Tallion     | 2     | 5      | 1    | 4      | 1    | 1   | 99     | 23  | 34          | 2   |         | -           | -      |
| 21    | T. Negreli     | 2     | 5      | 2    | 3      |      | 1   | 19     | **  | S=          | 99  | (4)     | 130         |        |
| 9     | C. Nimmo       | 3     | 5      | 3    | 2      | 2    | 70  |        | (7) | 2           | 1   | 121     | -           | -      |
| 52    | R. Troha       | 2     | 4      |      | 4      | 1    | -   | - 1    | 9   |             |     |         | •           | -      |
| 1     | N. Biondolillo | 2     | 4      | 1    | 3      | 6    | 2   | 94     | 23  |             | 2   |         |             | 2      |
| 51    | Z. Povejsii    | 2     | 4      | 2    | 2      | 19   | 1   | :34    | **  | ÷           | 20  | (4)     | (%)         |        |
| 11    | B. Moran       | 2     | 4      | 2    | 2      | - 12 | 75  |        | (5) | 8           | -   | 181     | -           | -      |
| 20    | T. Hribar      | 2     | 3      | 1    | 2      |      | -   | - 1    | 3   |             | 2   |         | •           | 2      |
| 3     | G. Csepegi     | 2     | 2      |      | 2      | 192  | 2   | 99     | 23  |             | 2   |         |             | -      |
| 67    | B. Morton      | 2     | 2      |      | 2      |      | -   |        | *   | 9           | **  | -       | -           |        |
| 24    | M. Valentino   | 3     | 1      | 2.00 | 1      | - 12 | 53  |        | 150 |             | **  | 127     |             |        |
| 65    | C. Jacobs      | 1     | 1      |      | 1      | -    |     | - 1    | 2   |             | -   |         |             |        |
| 13    | U. Provitt     | 1     | 1      |      | 1      | -    | -   |        | 9   | S           | -   |         | 120         |        |
| 54    | M. Barnes      | 1     | 1      | 1    |        | -    | ×   | 3.5    |     | -           | *   | -       | -           |        |
|       | Rest of team   |       | 2      | 2    |        | 2    | 2   | 1      | *   | 2.          | 1   | 1       | 8.00        |        |
| otal: |                |       | 260    | 73   | 187    | 16   | 21  | 1      | 6   | 15          | 2   | 2       |             | 1      |

# Lake Catholic Cougars Individual and Team Statistics (through week 3)

# **Kicking Stats**

| #      | NAME       | GAMES | FGM/FGA | FG % | LNG | XPM/XPA | XP %     | PTS |
|--------|------------|-------|---------|------|-----|---------|----------|-----|
| 80     | H. Forkins | 3     | -/-     |      | *   | 10 / 10 | 100.00 % | 10  |
| Total: |            |       | 0.70    |      |     | 10 / 10 | 100.00 % | 10  |

# **Punting Stats**

|        | # NAME       | GAMES | PUNTS | YDS | YDS/PUNT | YDS/GAME | IN 20 | LNG |
|--------|--------------|-------|-------|-----|----------|----------|-------|-----|
| 1      | 5 P. Radigan | 3     | 11    | 447 | 40.64    | 149.00   | 5     | 43  |
| Total: |              |       | 11    | 447 | 40.64    | 149.00   | 5     |     |

## **Kickoff Return Stats**

| #      | NAME         | GAMES | RETURNS | YDS | YDS/RETURN | YDS/GAME | TD | LNG |
|--------|--------------|-------|---------|-----|------------|----------|----|-----|
| 15     | P. Radigan   | 3     | 1       | 9   | 9.00       | 3.00     | 12 | 9   |
|        | Rest of team |       | 2       | 25  | 12.50      | 8.33     |    | 18  |
| Total: |              |       | 3       | 34  | 11.33      | 11.33    |    |     |

## **Punt Return Stats**

| #      | NAME         | GAMES | RETURNS | YDS | YDS/RETURN | YDS/GAME | TD  | LNG |
|--------|--------------|-------|---------|-----|------------|----------|-----|-----|
| 5      | A. Peterlin  | 3     | 1       | 5   | 5.00       | 1.67     | (*) | 5   |
|        | Rest of team |       | 8       | 93  | 11.63      | 31.00    | 650 | 25  |
| Total: |              |       | 9       | 98  | 10.89      | 32.67    | -   |     |





# **Scoring Summary**

| Circt | Quarte |                   | LCHS  | EUC |
|-------|--------|-------------------|-------|-----|
| FIISt | Quarte |                   | LCII3 | Ens |
| Ιc    | TD     | 2 Yd Run (Kick)   | 7     | 0   |
| Seco  | nd Qua | rter              | LCHS  | EHS |
| Ιę    | TD     | 4 Yd Run (Kick)   | 14    | 0   |
| Ιę    | TD     | 25 Yd Pass (Kick) | 21    | 0   |
| Third | Quarte | r                 | LCHS  | EHS |
| Ιę    | TD     | 64 Yd Run (Kick)  | 28    | 0   |
| Ιę    | TD     | 8 Yd Pass (Kick)  | 35    | 0   |
| Fourt | h Quar | ter               | LCHS  | EHS |
| Ιę    | SF     | Safety            | 37    | 0   |

# I€ Lake Catholic High Players

| Passing         | Cp/Att | Yds               | TD | Int | Lg |
|-----------------|--------|-------------------|----|-----|----|
| #12 F. Trinetti | 16/25  | 195               | 2  | 1   | 31 |
| #2 C. Spies     | 0/2    | 18 <del>4</del> 9 | 52 | 82  | 23 |

# Erie High School Players

| Passing      | Cp/Att | Yds | TD | Int | Lg |
|--------------|--------|-----|----|-----|----|
| Rest of team | 13/24  | 171 | æ  | 1   | 37 |

| Rushing          | Att | Yds | TD | Long | Fum |
|------------------|-----|-----|----|------|-----|
| #6 J. Gibbons    | 8   | 79  | 2  | 64   |     |
| #22 C. Boyes     | 6   | 21  | ×  | 10   | -   |
| #3 G. Csepegi    | 1   | 16  | *  | 16   |     |
| #5 A. Peterlin   | 2   | 6   | -  | 4    | ie: |
| #7 D. Sears      | 1   | 4   | 1  | 4    | 20  |
| #24 M. Valentino | 1   | 1   | 2  | 1    | 223 |

| Rushing      | Att | Yds | TD | Long | Fum |
|--------------|-----|-----|----|------|-----|
| Rest of team | 18  | 10  | -  | 8    | 1   |

| Receiving      | Rec | Yds | TD | Long | Fum              |
|----------------|-----|-----|----|------|------------------|
| #9 C. Nimmo    | 3   | 64  | 1  | 31   | 5 <del>-</del> 5 |
| #7 D. Sears    | 4   | 38  | s  | 12   | ( <del>2</del> ) |
| #22 C. Boyes   | 2   | 35  | 8  | 30   | S <del>*</del> 3 |
| #5 A. Peterlin | 4   | 35  | 1  | 13   | (4)              |
| #15 P. Radigan | 3   | 23  | ¥  | 12   |                  |

| Receiving    | Rec | Yds | TD  | Long | Fum |
|--------------|-----|-----|-----|------|-----|
| #25          | 1   | 27  | (T) | 27   | -   |
| Rest of team | 12  | 144 | -   | 37   | -   |



| Tackles           | Tk            | Ast | Sck | TFL          |
|-------------------|---------------|-----|-----|--------------|
| #5 A. Peterlin    | 4             | 2   | - 2 | -            |
| #50 L. Joy        | 3             | 5   | 2   | 2            |
| #33 M. Loncar     | 2             | 5   | 1   | 1            |
| #14 P. Malchesky  | 2             | 4   | - 5 | 873          |
| #8 J. Cummings    | 2             | 2   | 3   | 0.73         |
| #51 Z. Povejsil   | 2             | 1   | -   | (-)          |
| #11 B. Moran      | 2             | 1   | -   | -            |
| #7 D. Sears       | 1             | 1   | 1   | ( <b>-</b> ) |
| #34 D. Zmorowski  | 1             | 1   |     | 1            |
| #26 D. Ricketts   | 1             | 2   |     | (-)          |
| #1 N. Biondolillo | 1             | 2   | -   | (4)          |
| #21 T. Negrelli   | 1             | 1   | -   | 020          |
| #54 M. Barnes     | 1             | -22 | 2   | 823          |
| #74 N. Tallion    | 1             | 1   | 1   | 020          |
| #6 J. Gibbons     | 3576          | 2   |     | 873          |
| #24 M. Valentino  | 10 <b>7</b> 0 | 1   | - 5 | 873          |
| #64 D. Iannini    | 858           | 2   | -5) | 0.70         |
| #52 R. Troha      | -             | 2   | 1   | (-)          |
| #55 J. Gogala     | -             | 1   | -   | ()           |
| #44 N. Smeltzer   | -             | 1   | -   | E-3          |
| #67 B. Morton     | -             | 1   | -   | -            |
| Rest of team      | 2             |     | 2   | 2            |

| Tackles      | Tk | Ast | Sck | TFL |
|--------------|----|-----|-----|-----|
| Rest of team | 1  | 12  | 1   | 1   |



| Defensive      | Sfty | Int | Fum | Blks | TD |
|----------------|------|-----|-----|------|----|
| #15 P. Radigan | 2    | 1   | 2   | -    | 23 |
| Rest of team   | 1    | 723 | 1   | 8    | 25 |

| Defensive    | Sfty | Int | Fum | Blks | TD |
|--------------|------|-----|-----|------|----|
| Rest of team | 1    | 1   | 828 | _    | -  |

| Kickoff Returns | Ret | Avg | TD | Long |  |
|-----------------|-----|-----|----|------|--|
| Rest of team    | 1   | 18  | -5 | 18   |  |

| Kickoff Returns | Ret | Avg | TD | Long |
|-----------------|-----|-----|----|------|
| Rest of team    | 1   | 19  | -3 | 19   |

| Punt Returns   | Ret | Avg | TD | Long |  |
|----------------|-----|-----|----|------|--|
| #5 A. Peterlin | 1   | 5   | -5 | 5    |  |
| Rest of team   | 4   | 17  | -  | 25   |  |

| unt Returns | Ret | Avg | TD | Long |
|-------------|-----|-----|----|------|
| est of team | 3   | 3   | -  | 25   |
| est of team | 3   | 3   |    | 25   |

| Kicking        | FG | % | PAT | Pts |
|----------------|----|---|-----|-----|
| #80 H. Forkins | -  | - | 5   | 5   |

| Kicking | FG     | %  | PAT | Pts |
|---------|--------|----|-----|-----|
|         | No Kic | ks |     |     |

| Kickoff        | Num | Yds | Long | TB |
|----------------|-----|-----|------|----|
| #80 H. Forkins | 6   | 338 | 60   | 1  |

| Kickoff      | Num | Yds | Long | TB |
|--------------|-----|-----|------|----|
| Rest of team | 2   | 120 | 78   |    |

| Punting        | Num | Avg | In 20 | Long |
|----------------|-----|-----|-------|------|
| #15 P. Radigan | 4   | 40  | 1     | 40   |

| Punting      | Num | Avg | In 20 | Long |
|--------------|-----|-----|-------|------|
| Rest of team | 5   | 38  | 2     | 40   |

# Lake Catholic Cougars 2024 Superlatives

| 00-F1 | LUS YARDS PASSI  | TO IT A GAINE                            | мі                | LESTONE WATCH                  |  |
|-------|------------------|--|-------------------|--------------------------------|--|
| /30   | Frankie Trinetti | 207 vs Cuyahoga Valley Christian Academy |                   |                                |  |
|       |                  |  | LAI               |                                | PASSING TOUCHDOWNS   |
|       |                  |  |                   | 58 Frankie Trinett             |  |
|       |                  |  |                   | the career Lake Cath           | ndowns, in a 33-7 win over CVCA, to become                   |
|       |                  |  |                   | the career Lake Cath           | olic leader  |
|       |                  |  | Ι ΔΙ              | KE COUNTY CAREER P             | ASSING YARDS   |
|       |                  |  |                   |                                | ubisky, Mentor High School (2010-2012)                       |
| 00-PI | LUS YARDS RUSHII | NG IN A GAME                             |                   | 5,644 Frankie Tri              |  |
|       |                  |  |                   | Trinetti - 3,483 pass          | ing yards to become Lake County leader                       |
|       |                  |  |                   |                                |  |
|       |                  |  | 10-PL             | US TACKLES IN A G              | SAME   |
|       |                  |  |                   |                                |  |
|       |                  |  | 8/23<br>8/30      | Marty Loncar                   | 13 (2 solo, 11 asst) vs Cardinal Mooney                      |
|       |                  |  | 8/30<br>8/30      | Marty Loncar<br>Pete Malchesky | 15 (4 solo, 11 asst) vs CVCA<br>15 (2 solo, 13 asst) vs CVCA |
| 00-PI | LUS YARDS RECEIV | /ING IN A GAME                           | 8/30              | Luke Joy                       | 16 (0 solo, 16 asst) vs CVCA                                 |
| -PI   | LOU IANDO RECEIV | THE HA CAME                              | 0/30              | Luke Joy                       | 10 (0 3010, 10 d331) V3 CVOA                                 |
| 30    | Ace Peterlin     | 165 vs Cuyahoga Valley Christian Academy |                   |                                |  |
|       |                  |  | DEFE              | NSIVE TOUCHDOW!                | N IN A GAME  |
|       |                  |  | 8/30              | Patrick Radigan                | 3 yard INT return for TD vs CVCA                             |
| 0-PL  | US COMPLETIONS   | IN A GAME                                |                   |                                |  |
|       |                  |  | SPEC              | IAL TEAMS TOUCHI               | DOWN IN A GAME   |
|       |                  |  |                   |                                |  |
| )-PL  | US RUSHING ATTE  | MPTS IN A GAME                           |                   |                                |  |
|       |                  |  | 40-PI             | IIS YARD MADE EIE              | ELD GOAL IN A GAME   |
|       |                  |  | <del>40-F</del> E | OS TAND MADE TIE               | ED GOAL IN A GAME  |
|       |                  |  |                   |                                |  |
|       | US RECEPTIONS IN | LACAME                                   |                   |                                |  |

GAME, SEASON, OR CAREER RECORD BROKEN

# Lake Catholic Cougars Individual Records (Game, Season & Career)

#### **MOST POINTS SCORED**

 Game
 36 - Richie Sanders vs Cleveland

 Central Catholic (10/30/10)

 Season
 210 - Carmen Ilacqua (1992)

 Career
 330 - Richie Sanders (2008-2010)

## **MOST TOUCHDOWNS SCORED**

 Game
 6 - Richie Sanders vs Cleveland

 Central Catholic (10/30/10)

 Season
 35 - Carmen Ilacqua (1992)

 Career
 55 - Richie Sanders (2008-2010)

# **MOST PASSING TD THROWN**

Game 5 - Mark Baniewicz vs Benedictine
Regional Quarterfinal (11/4/11)
5 - Mark Petruziello at Holy Name (9/26/03)
5 - Pete Jelovic vs NDCL (1992)
5 - Rick Trefzger vs Padua (1989)
Season 38 - Frankie Trinetti (2023)
Care

## **MOST RUSHING TOUCHDOWNS**

 Game
 n/a

 Season
 30 - Richie Sanders (2010)

 Career
 54 - Richie Sanders (2008-2010)

3 - DJ Sears at Kenston (9/14/23)

## **MOST RECEIVING TOUCHDOWNS**

3 - DJ Sears at Willoughby South (9/8/23)
3 - Ace Peterlin at Akron Buchtel (9/2/23)
3 - Cross Nimmo vs Y'town Card Mooney (8/18/23)
3 - Aaron Phillips vs Akron Abhp Hoban (10/21/23)
3 - Vince Petruziello at Elyria Catholic (9/30/05)
3 - Vince Petruziello vs Trinity (9/17/05)
3 - Vince Petruziello at Benedictine (9/2/05)
3 - Steve Latkovic at Holy Name (9/26/03)
3 - Vince Nasca vs Walsh Jesuit (1996)
3 - Tim Pikus vs Cleveland Central Catholic (1994)

3 - Joe Jurevicius vs Padua (1990)
3 - Lou Mucci vs Parma Byzantine Catholic (1973)
Season 18 - Joe Jurevicius vs Padua (1990)
Career 37 - Joe Jurevicius vs Padua (1990-1992)

#### MOST PASSING COMPLETIONS

Game 29 - Dylan Bell at Benedictine (10/12/13)
Season 201 - Frankie Trinetti (2023)
Career 381 - Frankie Trinetti (2021-ongoing)

## MOST PASSING ATTEMPTS

Game 44 - Dylan Bell at Benedictine (10/12/13) 44 - Jaxon French at Erie (PA) McDowell (8/27/21) Season 318 - Frankie Trinetti (2023) Career 596 - Frankie Trinetti (2021-ongoing)

# HIGHEST COMPLETION PERCENTAGE

Game 89.5% - Frankie Trinetti 17-for-19
at Erie (PA) (10/6/23)
Season 64.9% - Frankie Trinetti (2022)
Career 63.93% - Frankie Trinetti (2021-ongoing)

## **MOST RUSHING ATTEMPTS**

Game 41 - Mark Baniewicz vs Benedictine Regional Quarterfinal (10/6/12) Season 260 - Richie Sanders (2010) Career 503 - Richie Sanders (2008-2010)

# **MOST PASS RECEPTIONS**

 Game
 11 - Christian De Mitro vs

 Buffalo St. Francis (9/28/19)

 11 - Kaz Struna at Strongsville (8/30/13)

 Season
 78 - Ace Peterlin (2023)

 Career
 147 - Joe Jurevicius (1990-1992)

## **MOST PASSING YARDS**

Game 399 - Frankie Trinetti vs Youngstown Cardinal Mooney (8/18/23) Season 3,294 - Frankie Trinetti (2023) Career 5,644 - Frankie Trinetti (2021-ongoing)

# **MOST RUSHING YARDS**

 Game
 303 - Jason Parker vs Padua (1997)

 Season
 2,163 - Richie Sanders (2010)

 Career
 3,336 - Richie Sanders (2008-2010)

# MOST RECEIVING YARDS

 Game
 239 - Joe Jurevicius vs Padua (1990)

 Season
 1,136 - Ace Peterlin (2023)

 Career
 2,668 - Joe Jurevicius (1990-1992)

# MOST SCRIMMAGE YARDS

(Rushing and Receiving)

 Season
 2,203 - Richie Sanders (2010)

 Career
 3,755 - Richie Sanders (2008-2010)

#### **MOST TOTAL OFFENSIVE YARDS**

(Passing, Rushing and Receiving)
Season 3,686 - Mark Petruzuello (2003)

Season 3,686 - Mark Petruzuello (2003)
Career 7,251 - Mark Petruzuello (2001-2003)

#### **MOST PASSES INTERCEPTED**

 Game
 4 - Leo Wood at Padua (9/28/02)

 Season
 11 - Randy Greenwood (2006)

 Career
 18 - Mike Malchesky (1989-1991)

#### **LONGEST RUSHING TOUCHDOWN**

Game 97 Yards - Steve Prelock vs Cleveland Central Catholic (1984)

#### LONGEST PASSING TOUCHDOWN

Game 93 Yards - vs St. Joseph (1977)
Pete Spittler to Kirk Ambrose

## LONGEST FIELD GOAL - MADE

Game 50 yards - Luka Eller at Buffalo (NY) St. Francis (9/28/19)

#### LONGEST KICKOFF RETURN FOR TD

Game 99 Yards - Chad DeBarr vs St. Peter Chanel (1997)

## LONGEST PUNT RETURN FOR TD

Game 80 Yards - Ed Bubonics vs Cleveland Central Catholic (1988)

# LONGEST INTERCEPTION RETURN FOR TD

Game 93 Yards - Jimmy Rhodes at Kenston (9/14/23)

## **MOST TEAM WINS**

(Regular Season and OHSAA Playoffs)

Season 14 - 1992 team (Division III State Champ)

| LAKE CATHOLIC       |           |  |           |
|---------------------|-----------|--|-----------|
| Tom Ward            | 1972-1978 | 4 NCL Titles (1973,74,75,76)                               | 43-23-4   |
| Tom Banc            | 1979-1984 | 1 NCL Title (1984); 1983 State Semifinalist                | 39-19-3   |
| John Gibbons        | 1985-1998 | 8 NCL Titles (1988, 89, 90, 91, 92, 96, 97, 98)            | 113-41-0  |
|                     |           | 2 Division III State Championships (1991 & 1992)           |           |
| Tom Lombardo        | 1999-2001 | 1 NCL Title (2001); 1 NCL Co-title (2000)                  | 28-9-0    |
|                     |           | 1 Division III State Championship (2001)                   |           |
| Mike Bell           | 2002-2013 | 3 NCL Titles (2004, 09, 10); 3 NCL Co-title (2003, 05, 07) | 95-49-0   |
| Scott O'Donnell '93 | 2014-2018 |  | 25-25-0   |
| Marty Gibbons '11   | 2019-pres | 2020 State Runner Up; 2023 Playoff Team                    | 29-28-0   |
|                     |           | OVERALL (All Time) RECORD:                                 | 372-194-7 |



# 2024 Lake Catholic Cougars Composite Schedule (Opponent Combined Record: 11 - 19)

| Date  | Opponent                       | Results | Series | Streak | 2023 Rec | Туре    | Mascot     | Colors           | Conference      | Last Mtg | Score    |
|-------|--------------------------------|---------|--------|--------|----------|---------|------------|------------------|-----------------|----------|----------|
| 8/23  | Youngstown Cardinal Mooney     |         | 6-15   | W-1    | 5-6      | Private | Cardinals  | Red and Gold     | Steel Valley    | 8/23/24  | W, 14-0  |
| 8/30  | Cuyahoga Valley Christian Acad |         | 2-0    | W-2    | 8-3      | Private | Royals     | Navy and Royal   | North Coast     | 8/30/24  | W, 33-7  |
| 9/7   | Erie (PA)                      |         | 3-0    | W-3    | 4-6      | Public  | Royals     | Purple and Gold  | Out of State    | 9/7/24   | W, 37-0  |
| 9/14  | Willoughby South               |         | 1-0    | W-1    | 1-9      | Public  | Rebels     | Blue and Gray    | Western Reserve | 9/8/23   | W, 34-7  |
| 9/21  | Kenston                        |         | 3-2    | W-1    | 10-2     | Public  | Bombers    | Blue and Gray    | Western Reserve | 9/14/23  | W, 49-14 |
| 9/28  | Holy Name                      |         | 30-5   | W-11   | 4-6      | Private | Green Wave | Green and White  | North Coast     | 8/26/23  | W, 39-20 |
| 10/5  | Padua                          |         | 31-13  | W-1    | 4-6      | Private | Bruins     | Brown and Orange | North Coast     | 9/29/24  | W, 21-13 |
| 10/12 | Elyria Catholic                |         | 17-5   | W-3    | 3-7      | Private | Panthers   | Green and Black  | North Coast     | 10/19/07 | W, 35-12 |
| 10/19 | Canton Central Catholic        |         | 1-3    | W-1    | 7-5      | Private | Crusaders  | Green and White  | Independent     | 9/22/23  | W, 37-20 |
| 10/26 | Notre Dame-Cathedral Latin     |         | 25-9   | W-3    | 4-6      | Private | Lions      | Blue and Gold    | North Coast     | 10/21/23 | W, 42-14 |
| 11/2  | OHSAA Playoffs - Regional Rd 1 |         |        |        |          | TBD     | TBD        | TBD              | TBD             |          |          |

| Youngstown Cardi | nal  | Мо  | oney R                    | Record: | 0-3 |       |
|------------------|------|-----|---------------------------|---------|-----|-------|
|                  | A 2  | 3 H | LAKE CATHOLIC             |         | L   | 0-14  |
|                  | A 30 | ) A | Villa Angela - St. Joseph |         | L   | 7-38  |
| man)             | S 6  | Н   | Steubenville              |         | L   | 21-31 |
|                  | S 13 | 3 A | Sugarcreek Garaway        |         |     |       |
|                  | S 2  | 1 H | Mayfield                  |         |     |       |
|                  | S 2  | в А | Youngstown Boardman       |         |     |       |
|                  |      |     | Youngstown Chaney         |         |     |       |
|                  | 0 1  | 1 A | Warren Harding            |         |     |       |
|                  | 0 1  | в Н | Youngstown East           |         |     |       |
|                  | 0 2  | 5 A | Youngstown Ursuline       |         |     |       |

| Cuyahoga Valley C | hris | tian Academy            | Record: | 1-2 |       |
|-------------------|------|-------------------------|---------|-----|-------|
|                   | A 23 | A Streetsboro           |         | L   | 21-29 |
|                   | A 30 | H LAKE CATHOLIC         |         | L   | 7-33  |
| 252               | S 6  | A Penisula Woodridge    |         | W   | 28-0  |
|                   | S 13 | A Massillon Tuslaw      |         |     |       |
|                   | S 20 | H Canton South          |         |     |       |
|                   | S 27 | A Wooster Triway        |         |     |       |
|                   | 0 4  | H Fairless              |         |     |       |
|                   | 0 11 | A Canal Fulton Northwes | t       |     |       |
|                   | O 18 | H Orrville              |         |     |       |
|                   | O 28 | H Manchester            |         |     |       |

| Erie (PA) |  | Record:   | 1-2         |                      |
|-----------|--|---|-------------|----------------------|
|           | A 30<br>S 7<br>S 12<br>S 21<br>S 27<br>O 5<br>O 11<br>O 19 | H Erie (PA) Cathedral Prep A Shaw A LAKE CATHOLIC A Erie (PA) McDowell H Hermitage (PA) Hickory A Franklin (PA) A Oil City (PA) H Euclid A Buffalo (NY) Canisius H Meadville (PA) | L<br>W<br>L | 6-18<br>56-6<br>0-37 |

| Willoughby South   |      |                  | Record: | 1-2 |       |
|--|------|------------------|---------|-----|-------|
|  | A 23 | A Shaker Heights |         | L   | 14-28 |
|  | A 30 | H Madison        |         | L   | 14-17 |
| Man  | S 6  | H Brush          |         | W   | 28-7  |
|  | S 13 | A LAKE CATHOLIC  |         |     |       |
|  | S 20 | H Lorain         |         |     |       |
|  | S 27 | H Riverside      |         |     |       |
|  | 0 4  | A Chardon        |         |     |       |
| The state of the s | 0 11 | A North          |         |     |       |
|  | O 18 | H Kenston        |         |     |       |
|  | O 25 | A Mayfield       |         |     |       |

| Kenston |  |             | Records  | 2-1         |                        |
|---------|--|-------------|--|-------------|------------------------|
|         | A 30<br>S 6<br>S 13<br>S 19<br>S 27<br>O 4 | H A H A H H | Youngstown Boardman West Geauga Chagrin Falls Villa Angela - St. Joseph LAKE CATHOLIC Chardon Mayfield Riverside | L<br>W<br>W | 18-19<br>38-7<br>37-14 |
|         | O 18                                       | Α           | South<br>North   |             |                        |

| Holy Name  |             | Records   | 2-1    |                       |
|--|-------------|---|--------|-----------------------|
| The state of the s | A 30<br>S 6 | A Cortland Lakeview A Niles McKinley H Columbus Marion-Franklin | W<br>W | 0-33<br>14-0<br>49-20 |
|  | S 20        | A Madison - Open / Bye Week H LAKE CATHOLIC                     |        |                       |
|  |             | H Notre Dame - Cathedral Latin A Padua                          |        |                       |
|  |             | H Elyria Catholic A Millersburg West Holmes                     |        |                       |

| Padua |      | Recor                          | d: 2-1 |      |
|-------|------|--------------------------------|--------|------|
|       | A 23 | A Alliance                     | W      | 34-6 |
|       | A 30 | H Sandusky Perkins             | L      | 0-35 |
|       | S 6  | H Lutheran West                | W      | 28-0 |
|       | S 13 | A Sandusky                     |        |      |
|       | S 20 | A Elyria Catholic              |        |      |
|       | S 27 | A North Royalton               |        |      |
|       |      | A LAKE CATHOLIC                |        |      |
|       | 0 11 | H Holy Name                    |        |      |
|       | O 18 | H Notre Dame - Cathedral Latin |        |      |
|       | O 25 | A Walsh Jesuit                 |        |      |

| Elyria Catholic |     |    |   | Record:                      | 0-3 |       |
|-----------------|-----|----|---|------------------------------|-----|-------|
|                 | Α : | 23 | Н | Columbus Bishop Hartley      | L   | 28-48 |
|                 | Α:  | 30 | Н | Mayfield                     | L   | 26-32 |
|                 | S   | 6  | Н | Grafton Midview              | L   | 0-27  |
|                 | S   | 13 | Α | Vermillion                   |     |       |
|                 | S   | 20 | Н | Padua                        |     |       |
|                 | S   | 27 | Α | Akron St. Vincent - St. Mary |     |       |
|                 | 0   | 4  | Н | Benedictine                  |     |       |
|                 | 0   | 11 | Α | LAKE CATHOLIC                |     |       |
|                 | 0   | 18 | Α | Holy Name                    |     |       |
|                 | 0   | 25 | Н | Brush                        |     |       |

| Canton Central Ca | holic Reco                           | rd: 0-3 |       |
|-------------------|--------------------------------------|---------|-------|
|                   | A 22 A Massillon Perry               | L       | 0-35  |
|                   | A 30 A Creston Norwayne              | L       | 7-45  |
|                   | S 6 H Orrville                       | L       | 37-59 |
|                   | S 13 A Salem                         |         |       |
|                   | S 20 A Alliance                      |         |       |
|                   | S 27 H Louisville                    |         |       |
|                   | O 4 H Mogadore                       |         |       |
|                   | O 11 H Richmond Heights              |         |       |
|                   | O 18 H LAKE CATHOLIC                 |         |       |
|                   | O 24 H Louisville St. Thomas Aquinas |         |       |

| A 23 A Riverside L 7-31 A 30 H Lakeside W 49-14 S 6 H Bedford W 28-6 S 13 H Gilmour Academy S 20 A Akron St. Vincent - St. Mary S 27 H Warren Howland O 3 A Holy Name O 11 H Walsh Jesuit O 18 A Padua O 25 H LAKE CATHOLIC | Notre Dame - Cath | edra   | l Latin   | Record: 2-1 |       |
|---|-------------------|--|---|-------------|-------|
|   |                   | A 30<br>S 6<br>S 13<br>S 20<br>S 27<br>O 3<br>O 11 | H Lakeside H Bedford H Gilmour Academ A Akron St. Vincent H Warren Howland A Holy Name H Walsh Jesuit | w<br>y      | 49-14 |

# Lake Catholic High School





2024 Football Game Notes



















**American**Bank

440-579-0406 (office) 440-231-1901 (cell) traglow@americanbank.com


TOM RAGLOW

Equipment Finance Division Sr Sales Account Manager









**GET READY TO ROAR, COUGARS FOOTBALL!** 



**First Open House** Sunday, November 10th 2024 1-4pm

# **Admissions Test Dates**

Sat. October 12th, 9am Sat. November 9th, 9am Sat. January 4th, 9am

Admissions Office- 440-578-1020 Ext. 264